GOVERNMENT OF ANDHRA PRADESH

FINANCE ACCOUNTS

2006-2007

GOVERNMENT OF ANDHRA PRADESH

FINANCE ACCOUNTS

2006-2007

TABLE OF CONTENTS

			PA	GE	S(S)
	FICATE OF THE COMPTROLLER AND AUDITOR GENERAL OF ITDUCTORY	NDIA 		(iii) -	4
	PART I - SUMMARISED STATEMENTS				
No. 1	Summary of Transactions		6	-	34
No. 2	Capital Outlay outside the Revenue Account - Progressive Capital Outlay to end of 2006-2007		35	-	39
No. 3	Financial Results of Irrigation works	•••			40
No. 4	Debt Position - (i) Statement of Borrowings (ii) Other Obligations (iii) Service of Debt		41	-	43
No. 5	Loans and Advances by State Government - (i) Statement of Loans and Advances (ii) Recoveries in Arrears		44	-	47
No. 6	Guarantees given by the Government of Andhra Pradesh in respect of loans, etc., raised by Statutory Corporations, Government Companies, Local Bodies and other Institutions		48	_	54
No. 7	Cash balances and investment of cash balances		55	-	57
No. 8	Summary of balances under Consolidated Fund, Contingency Fund and Public Account		58	-	60
	PART II - DETAILED ACCOUNTS AND OTHER STATE	MENTS	5		
	A. Revenue and Expenditure				
No. 9	Statement of Revenue and Expenditure for the year 2006-2007 expressed as a percentage of total revenue/total expenditure		62	-	65
No.10	Statement showing the distribution between Charged and Voted Expenditure				66
No.11	Detailed Account of Revenue Receipts and Capital Receipts by minor heads		67	_	92

			PAC	GE	$\mathcal{E}(S)$
No.12	Detailed Account of Expenditure by minor heads	•••	93	-	150
No.13	Detailed Statement of Capital Expenditure during and to the end of 2006-2007		151	-	196
No.14	Details of investment of Government in Statutory Corporations, Government Companies, Other Joint Stock Companies, Co-operative Banks and Societies etc., to the end of 2006-2007		197	- 3	224
No.15	Statement showing Capital and other Expenditure (Other than on Revenue Account) to the end of 2006-2007 and the principal sources from which the funds were provided for that expenditure		225	- 1	228
	B. Debt, Contingency Fund and Public Account				
No.16	Detailed Statement of receipts, disbursements and balances under heads of account relating to Debt, Contingency Fund and Public Accounts		230	- 1	241
No.17	Detailed Statement of Debt and other interest bearing obligations of Government		242	_	249
No.18	Detailed Statement of loans and advances by Government		250	-	283
No.19	Statement showing details of earmarked balances		284	-	291
	APPENDICES				
I.	Statement showing investments of Government at the end of 2004-2005, 2005-2006 and 2006-2007 and the Dividends/Interest received therefrom during those years				292
II.	Statement showing items where acceptances of balances are awaited				293
III.	Statement of commitments - List of incomplete Capital works		294	-	306
IV.	Details of assets created out of Grants-in-Aid given to Local Bodies by the State Government				307
V.	Expenditure on salaries, organized by major heads, during the year 2006-	2007	308	-	316
VI.	Expenditure on subsidies disbursed during the year 2006-2007		317	_	320

CERTIFICATE OF THE COMPTROLLER AND AUDITOR GENERAL OF INDIA

The compilation containing the Finance Accounts of the Government of Andhra Pradesh

for the year 2006-2007 presents the accounts of the receipts and outgoings of the Government

for the year, together with the financial results disclosed by the revenue and capital accounts,

the accounts of the public debt and liabilities and assets as worked out from the balances re-

corded in the accounts. The Appropriation Accounts of the Government for the year for

Grants and Charged Appropriations, presented separately, supplement this compilation.

These accounts have been prepared and examined under my direction in accordance

with the requirements of the Comptroller and Auditor General's (Duties, Powers and Conditions

of Service) Act, 1971. According to the best of my information, as a result of audit of these

accounts, the accounts now presented read with the observations in this compilation, in particular

paragraph 6 of the introductory observations, are correct statements of receipts and outgoings

of the Government of Andhra Pradesh for the year 2006-2007. Points of interest arising out of

the study of these accounts as well as test audit conducted during the year or earlier years are

contained in my Reports being presented separately for the year 2006-2007, Government of

Andhra Pradesh.

New Delhi

The...17 SEP 2007

(Vijayendra N. Kaul)

Comptroller and Auditor General of India

(iii)

INTRODUCTORY

1. The accounts of Government are kept in the following three parts:-

Part I Consolidated Fund
Part II Contingency Fund
Part III Public Account

In Part I, namely Consolidated Fund, there are two main divisions, viz:-

- (1) Revenue Consisting of sections for 'Receipt heads' (Revenue Account) and 'Expenditure heads' (Revenue Account);
- (2) Capital, Public Debt, Loans, etc., Consisting of sections for Receipt heads (Capital Account) Expenditure heads (Capital Account) and Public Debt, Loans and Advances, etc.

The Revenue division deals with the proceeds of taxation and other receipts classed as revenue and the expenditure met therefrom, the net result of which represents the revenue surplus or deficit for the year.

In Capital division, the section 'Receipt Heads' (Capital Account) deals with receipts of capital nature which cannot be applied as a set-off to capital expenditure.

The section 'Expenditure Heads' (Capital Account) deals with expenditure met usually from borrowed funds with the object of increasing concrete assets of a material and permanent character. It also includes receipts of capital nature intended to be applied as a set-off against expenditure.

The section 'Public Debt, Loans and Advances, etc.,' comprises loans raised and their repayment by Government such as 'Internal Debt' and 'Loans and Advances' made (and their recoveries) by Government. This section also includes certain special types of heads for transactions relating to Appropriation to the 'Contingency Fund' and 'Inter-State Settlement'.

In **Part II**, namely Contingency Fund, of the accounts, the transactions connected with the Contingency Fund established under Article 267 of the Constitution of India are recorded.

In **Part III**, namely Public Account, of the accounts, the transactions relating to 'Debt' (other than those included in Part I), 'Deposits', 'Advances', 'Remittances' and 'Suspense' are recorded. The transactions under 'Debt', 'Deposits' and 'Advances', in this part are those in respect of which Government incurs a liability to repay, the moneys received or has a claim to recover the amounts paid, together with the repayments, of the former ('Debt' and 'Deposits') and the recoveries of the latter ('Advances'). The transactions relating to 'Remittances' and 'Suspense' in this part embrace all merely adjusting heads under which appear such transactions as remittances of cash between treasuries and currency chests, transfers between different accounting circles, etc. The initial debits or credits to these heads will be cleared eventually by corresponding receipts or payments either within the same circle of account or in another account circle.

2. Sectors and Heads of Accounts

Within each of the sections in Part I mentioned above, the transactions are grouped into sectors such as 'Tax Revenue', 'Non-Tax Revenue' and 'Grants-in-aid and Contributions' for the receipt heads (Revenue Account) and 'General Services', 'Social Services', 'Economic Services' and 'Grants-in-aid and Contributions' for expenditure heads. Specific functions or services (such as Education, Sports, Art and Culture, Health and Family Welfare, Water Supply, Sanitation, Housing and Urban Development, etc., in respect of Social Services) are grouped in Sectors for expenditure heads. In Part III (Public Account), also, the transactions are grouped into sectors such as 'Small Savings, Provident Funds etc.', 'Reserve Funds', etc. The Sectors are sub-divided into Major Heads of account. In some cases, the sectors are, in addition, sub-divided into sub-sectors before their division into major heads of account.

The major heads are divided into minor heads, with a number of subordinate heads, generally known as sub-heads. The sub-heads are further divided into detailed heads. Under each of these heads, the expenditure is shown distributed between charged and voted. Sometimes major heads are also divided into sub-major heads before further division into minor heads. Apart from the Sectoral and Sub-Sectoral classification, the Major Heads, Sub-Major Heads, Minor Heads, Sub-Heads, Detailed Heads and Object-Heads together constitute a six-tier arrangement of the classification structure of the Government Accounts. The Major, minor and subheads prescribed for the classification of expenditure in the general accounts are not necessarily identical with the Grants sub-heads and other units of allotments which are adopted by the Governments for Demands for Grants presented to the Parliament or Legislatures but in general a certain degree of co-relation is maintained between the Demands for Grants and the Finance Accounts.

The major heads of accounts, falling within the sectors for expenditure heads, generally correspond to functions of Government, while the minor heads, subordinate to them, identify the programmes undertaken to achieve the objectives of the function represented by the major head. The sub-head represents the scheme, the detailed head, the sub-scheme and object head, the object level of classification.

3. Coding Pattern

Major Heads:

From 1st April 1987 a four digit code has been allotted to the major heads, the first digit indicating whether the major head is a Receipt head or Revenue Expenditure head or Capital Expenditure head or a Loan head.

The first digit of code for Revenue Receipt Head is either "0" or "1".

Adding 2 to the first digit code of the Revenue Receipt head will give the number allotted to corresponding Revenue Expenditure head; adding another 2, the Capital expenditure head; and another 2, the Loans head of Account. For example, for Crop Husbandry code 0401 represents the Receipt head, 2401, the Revenue Expenditure head, 4401, Capital Outlay head and 6401, Loan head.

Such a pattern is, however, not relevant for those departments which are not operating Capital/Loan heads of accounts, e.g., Department of Supply. In a few cases, where receipt and expenditure are not heavy, certain functions have been combined under a single major head, the functions themselves forming sub-major heads under that Major Head.

Sub Major Heads:

A two digit code has been allotted, the code starting from '01' under each Major Head. Where no sub-major head exists, it is allotted a code '00'. The nomenclature 'General' has been allotted code '80' so that even after further sub-major heads are introduced the code for 'General' will continue to remain the last one.

Minor Heads:

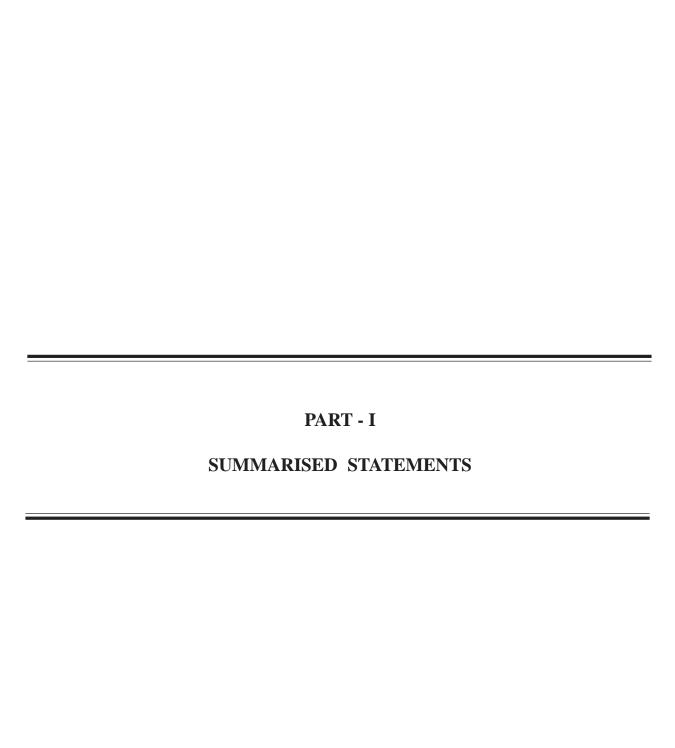
These have been allotted a three digit code, the codes starting from '001' under each sub-major/major head (where there is no sub-major head). Codes from '001' to '100' and few codes '750' to '900' have been reserved for certain standard minor heads. The coding pattern for minor heads has been designed in such a way that in respect of certain minor heads having common nomenclature under many major/sub-major heads, the same three digit code is adopted as far as possible.

Under this scheme of codification, the receipt major heads (revenue account) are assigned the block numbers from 0020 to 1606, expenditure major heads (revenue account) from 2011 to 3606, expenditure major heads (capital account) from 4046 to 5475, major heads under 'Public Debt' from 6001 to 6004 and those under 'Loans and Advances', 'Inter-State Settlement' and 'Transfer to Contingency Fund' from 6075 to 7999. The code number 4000 has been assigned for capital receipt major head. The only major head 'Contingency Fund in Part II 'Contingency Fund' has been assigned the code number 8000. The major heads in the Public Account are assigned the code numbers from 8001 to 8999.

4. The transactions included in these accounts represent mainly the actual cash receipts and disbursements during the financial year April to March as distinguished from amounts due to or from Government during the same period. The cash basis system is, however, not entirely suitable for recording the transactions and presenting the true state of affairs of Government commercial undertakings run on commercial principles. The detailed account of this class of undertakings are, therefore, maintained outside the regular accounts in proper commercial form and are subject to test check by the Indian Audit and Accounts Department.

- 5. The figures of actuals shown in these accounts are net, after taking into account the recoveries, although the Demands for Grants presented to Legislature and the Appropriation Accounts are for gross expenditure and exclude credits and recoveries which are otherwise taken as reduction of expenditure.
- 6. In deviation from the prescribed accounting practice, an amount of Rs18,89.32 crore relating to regularisation of land and property has been classified under Major Head 4000-Miscellaneous Capital Receipts instead of under revenue receipts. This has resulted in understatement of Revenue Surplus to that extent. The receipts thus classified, wherever noticed, has been suitably indicated by footnotes in the relevant statements.

4



STATEMENT NO. 1 - SUMMARY

		Actuals (In Lakhs of Rupees)		
	Previous year	Current year		
Receipts	(2005-2006)	(2006-2007)		
(1)	(2)	(3)		

.

PART.I - Consolidated

Receipt Heads (Revenue Account)

A	۱.	Tax	Rev	enue	-	
---	----	-----	-----	------	---	--

Α.	Tax Revenue -		
(a)	Taxes on Income and Expenditure-		
0020	Corporation Tax	19,19,15.00	27,67,11.00
0021	Taxes on Income other than Corporation Tax	13,52,85.00	16,80,33.00
0028	Other Taxes on Income and Expenditure	2,26,67.45	3,11,74.66
	Total, (a) Taxes on Income and Expenditure	34,98,67.45	47,59,18.66
(b)	Taxes on Property and Capital Transactions -		
0029	Land Revenue	68,74.60	1,13,50.27
0030	Stamps and Registration Fees	20,13,45.23	28,65,38.48
0032	Taxes on Wealth	3,78.00	3,48.00
0035	Taxes on Immovable Property other than Agricultural Land	3,28.85	25,52.12
	Total, (b) Taxes on Property and Capital Transactions	20,89,26.68	30,07,88.87

	Actuals (In Lakhs of Rupees)		
	Previous year	Current year	
Disbursements	(2005-2006)	(2006-2007)	
(4)	(5)	(6)	

Fund - Revenue

Expenditure Heads (Revenue Account)

Α.	General	Services -

(a)	Organs of State -		
2011	Parliament/State/Union Territory Legislatures	34,93.14	39,53.58
2012	President, Vice-President/ Governor, Administrator of Union Territories	3,70.84	3,53.25
			·
2013	Council of Ministers	6,80.49	9,26.12
2014	Administration of Justice	2,29,57.48	2,69,53.52
2015	Elections	15,03.78	38,77.98
	Total, (a) Organs of State	2,90,05.73	3,60,64.45
(b)	Fiscal Services -		
(ii)	Collection of Taxes on Property and Capital Transactions -		
2029	Land Revenue	44,26.44	51,15.22
2030	Stamps and Registration	54,96.89	70,48.37
	Total, (ii) Collection of Taxes on Property and Capital Transactions	99,23.33	1,21,63.59

STATEMENT NO. 1 - SUMMARY

		TOTAL DOMINIMATEL		
		Actuals (In Lakhs of Rupees)		
	Previous year	Current year		
Receipts	(2005-2006)	(2006-2007)		
(1)	(2)	(3)		

PART.I - Consolidated

			PARI.I - Consolidated
Receipt I	Heads (Revenue Account) (Contd.)		
A.	Tax Revenue (Concld.)		
(c)	Taxes on Commodities and		
	Services -		
0037	Customs	13,55,09.00	17,29,26.00
0038	Union Excise Duties	18,08,37.00	18,36,23.00
0039	State Excise	26,84,57.10	34,36,62.75
0040	Taxes on Sales, Trade etc.	1,25,41,60.88	1,54,67,07.96
0041	Taxes on Vehicles	13,55,73.75	13,64,73.59
0042	Taxes on Goods and Passengers	50,35.21	41,25.08
0043	Taxes and Duties on Electricity	1,51,95.68	1,51,04.97
0044	Service Tax	5,12,58.06	8,50,60.00
0045	Other Taxes and Duties		
	on Commodities and Services	1,10,05.85	1,48,29.30
	Total, (c) Taxes on Commodities and Services	2,05,70,32.53	2,50,25,12.65
	Total A. Tax Revenue	2,61,58,26.66	3,27,92,20.18

		Actuals (In Lakhs of Rupees)		
Disbursements		Previous year (2005-2006)	Current year (2006-2007)	
(4	4)	(5)	(6)	
	evenue (Contd.) ure Heads (Revenue Account) (Contd.)			
A. (b) (iii)	General Services (Contd.) Fiscal Services (Concld.) Collection of Taxes on Commodities and Services -			
2039	State Excise	1,40,85.94	1,70,49.60	
2040	Taxes on Sales, Trade etc.	1,46,01.97	1,66,20.92	
2041	Taxes on Vehicles	48,30.88	55,43.34	
2045	Other Taxes and Duties on Commodities and Services	3,15.94	3,46.81	
	Total, (iii) Collection of Taxes on Commodities and Services	3,38,34.73	3,95,60.67	
(iv)	Other Fiscal Services -			
2047	Other Fiscal Services	1,01,98.34	89,17.29	
	Total, (iv) Other Fiscal Services	1,01,98.34	89,17.29	

5,39,56.40

6,06,41.55

Total, (b) Fiscal Services

STATEMENT NO. 1 - SUMMARY

	Actı (In Lakhs	uals of Rupees)
	Previous year	Current year
Receipts	(2005-2006)	(2006-2007)
(1)	(2)	(3)

PART - I Consolidated Receipt Heads (Revenue Account) - (Contd.) Non-Tax Revenue -(b). **Interest Receipts, Dividends** and Profits -0049 Interest Receipts 20,39,52.22 22,31,17.13(*) 0050 **Dividends and Profits** 45,87.59 47,40.13 Total, (b) Interest Receipts **Dividends and Profits** 20,85,39.81 22,78,57.26 (c). Other Non-Tax Revenue-**General Services -**(i). 0051 **Public Service Commission** 38.12 72.57 0055 Police 62,93.67 79,12.92 0056 Jails 8,38.74 3,17.70 0058 Stationery and Printing 1,08.63 31.48 0059 **Public Works** 7,09.13 7,20.27 0070 Other Administrative Services 49,57.13 64,73.22 0071 Contributions and Recoveries towards Pension and other Retirement Benefits 10,75.07 15,93.58 0075 Miscellaneous General Services 7,03,47.14 18,65,89.61(X) Total, (i) General Services 8,43,78.77 20,37,00.21

^(*) Includes interest of Rs18,90.84 crore which is of notional in nature arising out of book adjustment from Irrigation projects.

⁽X) Please refer footnote(\$) at Page 74 of Statement No.11.

		Actuals (In Lakhs of Rupees)	
		Previous year	Current year
Disburs	ements	(2005-2006)	(2006-2007)
(4	4)	(5)	(6)
	devenue (Contd.) are Heads (Revenue Account) - (Contd.)		
Α.	General Services (Concld.)		
(c)	Interest payment and servicing of		
-0.40	debt -		
2048	Appropriation for reduction or	1.00.65.52	2 12 49 60
2049	avoidance of debt Interest Payments	1,99,65.53 70,08,10.39	2,13,48.60 72,80,29.52(Z
2019	Total, (c) Interest payments		
	and servicing of debt	72,07,75.92	74,93,78.12
(d)	Administrative services-		
2051	Public Service Commission	13,73.41	9,55.03
2052	Secretariat-General Services	71,74.15	91,30.90
2053	District Administration	3,22,42.99	3,52,68.17
2054	Treasury and Accounts		
	Administration	92,55.35	1,24,51.02
2055	Police	14,27,62.88	17,47,95.52
2056	Jails	63,20.70	66,09.54
2058	Stationery and Printing	33,97.38	38,25.70
2059	Public Works	51,34.14	1,00,50.22
2070	Other Administrative Services	1,80,85.98	1,71,35.25
	Total, (d) Administrative services	22,57,46.98	27,02,21.35
(e)	Pensions and Miscellaneous General services -		
2071	Pensions and other Retirement Benefits	31,96,95.02	41,50,48.57
2075	Miscellaneous General Services	23.94	43.55
	Total, (e) Pensions and Miscellaneous General services	31,97,18.96	41,50,92.12
	Total, A. General Services	1,34,92,03.99	1,53,13,97.59

 $⁽Z) \quad Please \ refer \ footnote(*) \ at \ Page \ 99 \ of \ Statement \ No.12.$

~~~			~
QT.	ATEMENT	'NO 1 -	SUMMARY
171/		14//- 1 -	

		Actuals (In Lakhs of Rupees)	
	Previous year	Current year	
Receipts	(2005-2006)	(2006-2007)	
(1)	(2)	(3)	

PART - I Consolidated Receipt Heads (Revenue Account) - (Contd.) Non-Tax Revenue -(Contd.) Other Non-Tax Revenue - (Contd.) (c). **Social Services -**(ii) 0202 Education, Sports, Art and Culture 69,34.63 1,39,55.10 0210 Medical and Public Health 40,59.04 34,18.61 0211 Family Welfare 1,19.97 4,44.67 0215 Water Supply and Sanitation 5,11.33 4,93.16 0216 Housing 1,33.99 1,54.29 0217 Urban Development 2,01.31 2,55.98 0220 Information and Publicity 14.88 10.16 0230 15,99.14 Labour and Employment 20,51.55 0235 Social Security and Welfare 1,84.97 9,72.66 Other Social Services 0250 3,71.22 31,86.67 Total, (ii) Social Services 1,41,30.48 2,49,42.85

		Actuals (In Lakhs of Rupees)	
		Previous year	Current year
Disbursements		(2005-2006)	(2006-2007)
	4)	(5)	(6)
	,	. ,	
	Revenue - (Contd.)		
-	ure Heads (Revenue Account) - (Contd.)		
В.	Social Services -		
(a)	<b>Education, Sports, Art and Culture-</b>		
2202	General Education	49,59,26.88	56,49,55.30
2203	Technical Education	1,60,65.94	2,02,28.23
2204	Sports and Youth Services	1,60,58.07	1,30,64.24
2205	Art and Culture	57,02.31	53,13.85
	Total, (a) Education, Sports,		
	Art and Culture	53,37,53.20	60,35,61.62
<b>(b)</b>	Health and Family Welfare -		
2210	Medical and Public Health	12,77,93.29	14,94,47.61
2211	Family Welfare	3,38,53.49	3,59,45.01
	Total, (b) Health and Family Welfare	16,16,46.78	18,53,92.62
(c)	Water Supply, Sanitation,		
	Housing and Urban Development-		
2215	Water Supply and Sanitation	9,09,01.60	10,27,07.09
2216	Housing	2,88,62.16	5,37,53.79
2217	Urban Development	7,55,67.54	10,72,80.22
	Total, (c) Water Supply ,Sanitation, Housing		
	and Urban Development	19,53,31.30	26,37,41.10
(d)	Information and Broadcasting -		
2220	Information and Publicity	57,34.43	71,44.35
	Total, (d) Information and Broadcasting	57,34.43	71,44.35
(e)	Welfare of Scheduled Castes, Scheduled		
	Tribes and Other Backward Classes -		
2225	Welfare of Scheduled Castes, Scheduled		
	Tribes and Other Backward Classes	13,33,74.74	18,70,95.80
	Total, (e) Welfare of Scheduled Castes,		
	Scheduled Tribes and		
	Other Backward Classes	13,33,74.74	18,70,95.80

STATEMENT NO. 1 - SUMMARY
Actuals

		Actuals (In Lakhs of Rupees)	
	Previous year	Current year	
Receipts	(2005-2006)	(2006-2007)	
(1)	(2)	(3)	

0435

Other Agricultural Programmes

Receipt F B. (c). iii.	Heads (Revenue Account) - (Contd.) Non-Tax Revenue - (Contd.) Other Non-Tax Revenue - (Contd.) Economic Services -	PA	RT - I Consolidated
0401	Crop Husbandry	6,58.41	5,14.15
0403	Animal Husbandry	7,32.59	2,35.08
0405	Fisheries	2,15.39	2,93.37
0406	Forestry and Wild Life	1,37,93.34	87,10.85
0425	Co-operation	12,44.92	23,60.91

4.02

3.86

OF TRA	NSACTIONS	A - 4	-1-	
		Actuals (In Lakhs of Rupees)		
		Previous year	Current year	
Disburs		(2005-2006)	(2006-2007)	
(4	4)	(5)	(6)	
	devenue - (Contd.) ure Heads (Revenue Account) - (Contd.) Social Services - (Concld.)			
( <b>f</b> ) 2230	Labour and Labour Welfare - Labour and Employment	81,82.88	92,55.79	
	Total, (f) Labour and Labour Welfare	81,82.88	92,55.79	
(g) 2235 2236 2245	Social Welfare and Nutrition - Social Security and Welfare Nutrition Relief on account of Natural Calamities	5,85,49.63 6,22,25.90 5,53,19.29	11,73,26.91 9,06,28.08 7,10,20.74	
	Total, (g) Social Welfare and Nutrition	17,60,94.82	27,89,75.73	
(h) 2250 2251	Others - Other Social Services Secretariat - Social Services	16,40.60	 17,65.73	
	Total, (h) Others	16,40.60	17,65.73	
	Total, B. Social Services	1,21,57,58.75	1,53,69,32.74	
C. (a) 2401	Economic services - Agriculture and Allied Activities- Crop Husbandry	4,29,16.28	5,18,15.07	
2402	Soil and Water Conservation	17,83.71	19,73.88	
2403	Animal Husbandry	2,03,82.78	2,58,66.63	
2404	Dairy Development	65.50		
2405	Fisheries	28,31.28	38,80.41	
2406	Forestry and Wild Life	2,92,93.78	2,86,93.61	
2415	Agricultural Research and Education	1,25,19.10	1,64,51.07	
2425	Co-operation	96,33.00	1,45,29.27	
2435	Other Agricultural Programme	5,56.62	6,02.24	

	SIATEMENT	STATEMENT NO. 1 - SUMMANT	
		Actuals (In Lakhs of Rupees)	
	Previous year	Current year	
Receipts	(2005-2006)	(2006-2007)	
(1)	(2)	(3)	

.

Receipt H B. (c) (iii)	leads (Revenue Account) - (Contd.) Non-Tax Revenue -(Contd.) Other Non-Tax Revenue - (Contd.) Economic Services - (Contd.)		PART - I	Consolidated
0506	Land Reforms	2,22.87		2,67.31
0515	Other Rural Development Programmes	1,87,65.75		2,30,70.13
0701	Major and Medium Irrigation	47,82.23		68,81.06
0702	Minor Irrigation	1,97.59		1,61.75
0801	Power	22,26.27		22,11.37
0851	Village and Small Industries	1,50.03		1,87.80
0852	Industries	11,15.60		1,00.78
0853	Non-ferrous Mining and Metallurgical Industries	10,62,56.74		13,21,24.93
0875	Other Industries	1.47		3.87

Flood Control and Drainage

Total, (d) Irrigation and Flood Control

2711

		Actuals (In Lakhs of Rupees)	
Disbur	sements	Previous year (2005-2006)	Current year (2006-2007)
(4	4)	(5)	(6)
	Revenue - (Contd.) cure Heads (Revenue Account) - (Contd.) Economic Services - (Contd.) Rural Development -		
2501	Special Programmes for Rural Development	4,72,87.26	4,88,67.91
2505	Rural Employment	1,00,36.33	92,83.26
2506	Land Reforms	7,50.49	8,75.61
2515	Other Rural Development Programmes	11,10,51.82	18,55,68.70
	Total, (b) Rural Development	16,91,25.90	24,45,95.48
<b>(d)</b>	Irrigation and Flood Control -		
2701	Major and Medium Irrigation	24,70,94.43	30,26,50.61(*)
2702	Minor Irrigation	65,30.97	68,90.95
2705	Command Area Development	7,51.26	6,29.21

<b>(e)</b>	Energy -		
2801	Power	17,99,35.60	15,97,13.78
2810	Non-Conventional Sources of Energy	2,04.08	3,97.94
	Total, (e) Energy	18,01,39.68	16,01,11.72
( <b>f</b> ) 2851	Industry and Minerals- Village and Small Industries	1,59,03.67	1,70,71.13
2852	Industries	56,54.98	41,39.11
2853	Non-ferrous Mining and Metallurgical Industries	10,30.40	12,47.92
2875	Other Industries	28,41.92	7,52.34
	Total, (f) Industry and Minerals	2,54,30.97	2,32,10.50

76,64.56

26,20,41.22

74,84.74

31,76,55.51

^(*) Includes interest of Rs18,90.84 crore which is of notional in nature arising out of book adjustment from Irrigation projects.

#### STATEMENT NO. 1 - SUMMARY

		Actuals (In Lakhs of Rupees)	
	Previous year	Current year	
Receipts	(2005-2006)	(2006-2007)	
(1)	(2)	(3)	

.

#### PART - I Consolidated

		I	PART - I	Consolidated
Receipt H	leads (Revenue Account) - (Contd.)			
В.	Non-Tax Revenue -(Concld.)			
(c)	Other Non-Tax Revenue - (Concld.)			
(iii)	<b>Economic Services - (Concld.)</b>			
1051	Ports and Light Houses	41,10.15		40,93.44
1053	Civil Aviation	1,12.31		
1054	Roads and Bridges	25,19.95		20,68.86
1056	Inland Water Transport	0.84		0.01
1425	Other Scientific Research			
1452	Tourism	0.31		8,76.50
1453	Foreign Trade and Export Promotion			0.22
1456	Civil Supplies	30,95.60		58,84.99
1475	Other General Economic Services	18,81.42		22,31.76
	Total, (iii) Economic Services	16,20,87.80	1	9,22,83.00
	Total, (c) Other Non-Tax Revenue	26,05,97.05	4	12,09,26.06
	Total, B. Non-Tax Revenue	46,91,36.86	6	64,87,83.32

		Actuals (In Lakhs of Rupees)	
		Previous year	Current year
	sements	(2005-2006)	(2006-2007)
(-	4)	(5)	(6)
	Revenue - (Contd.) ture Heads (Revenue Account) - (Contd.) Economic Services - (Concld.) Transport -		
3051	Ports and Light Houses	6,94.17	8,41.05
3053	Civil Aviation	4,15.62	3,74.39
3054	Roads and Bridges	6,59,94.49	10,20,64.60
3055	Road Transport	3,68,50.00	99,99.99
3056	Inland Water Transport	1,23.92	1,44.95
	Total, (g) Transport	10,40,78.20	11,34,24.98
(i)	Science, Technology and Environment -		
3425	Other Scientific Research	2,28.47	6,46.73
3435	Ecology and Environment	50.85	76.30
	Total, (i) Science, Technology and Environment	2,79.32	7,23.03
<b>(j</b> )	General Economic Services -		
3451	Secretariat-Economic Services	2,51,90.92	3,02,17.52
3452	Tourism	46,10.21	27,21.67
3453	Foreign Trade and Export Promotion	74.82	79.61
3454	Census, Surveys and Statistics	36,98.23	36,33.78
3456	Civil Supplies	83,72.63	98,62.07
3475	Other General Economic Services	10,02.56	9,78.76
	Total, (j) General Economic Services	4,29,49.37	4,74,93.41
	Total, C. Economic Services	90,40,26.71	1,05,10,26.81

		Ac	TNO. 1 - SUMMARY tuals s of Rupees)
Rec	eeipts	Previous year (2005-2006)	Current year (2006-2007)
(	1)	(2)	(3)
Receipt I	Heads (Revenue Account) - (Concld.) Grants-in-Aid and Contributions -	PA	ART - I Consolidated
1601	Grants-in-aid from Central Government	40,01,55.67	49,65,43.90
	Total, C. Grants-in-aid and Contributions	40,01,55.67	49,65,43.90
	Total, Receipt Heads (Revenue Account)	3,48,51,19.19	4,42,45,47.40(#,X)
	Revenue Deficit	64,10.93	•••
	Revenue Surplus	•••	28,07,07.57
Receipt	Heads (Capital Account)		Capital, Public
4000	Miscellaneous Capital Receipts	•••	18,89,32.13(*)
<b>E.</b> 6003 6004	Public Debt - Internal Debt of the State Government Loans and Advances from the	34,48,41.09	42,35,64.70
	Central Government	5,22,30.56	3,14,57.01
	Total, E. Public Debt	39,70,71.65	45,50,21.71
F.	Loans and Advances-		

(#) Tota	il Revenue	Receipts include	Rs2.51.57	crore collected	towards User	Charges

Total-Capital, Public Debt, Loans, etc.

Recoveries of Loans and Advances

Total, F. Loans and Advances

Total, G. Inter-State Settlement

**Inter-State Settlement** 

Inter-State Settlement

G.

7810

1,82,43.12

1,82,43.12

•••

41,53,14.77

3,90,04,33.96

4,71,33.71

4,71,33.71

69,10,87.55

5,11,56,34.95

**Total - Consolidated Fund** 

^(*) Represents sale proceeds of Land and Property, incorrectly classified under Capital Receipts instead of under Revenue Receipts.

Also refer Para 6 of "Introductory" at Page 4.

⁽X) Please refer footnote(\$) at Page 74 of Statement No.11.

		Actuals (In Lakhs of Rupees)	
		Previous year	Current year
Disbursements		(2005-2006)	(2006-2007)
(	(4)	(5)	(6)
	Revenue - (Concld.) ture Heads (Revenue Account) - (Concld.)		
<b>D.</b> 3604	Grants-in-Aid and Contributions Compensation and Assignments to Local Bodies and Panchayati Raj Institutions	2,25,40.67	2,44,82.69
	Total, D. Grants-in-Aid and Contributions	2,25,40.67	2,44,82.69
	Total, Expenditure Heads(Revenue Account)	3,49,15,30.12	4,14,38,39.83(#,Z)
Figures f	ture Heads (Capital Account) for each major head are given in Statement No.2)	76,61,68.19	99,03,99.61
<b>E.</b> 6003 6004	Public Debt - Internal Debt of the State Government Loans and Advances from the	46,88,03.98	30,62,52.57
500 <del>-1</del>	Central Government	6,06,70.16	11,90,19.05(Y)
	Total, E. Public Debt	52,94,74.14	42,52,71.62
F.	Loans and Advances-		
	Loans and Advances	7,56,49.37	9,06,69.48

<b>G.</b> 7810	Inter-State Settlement - Inter-State Settlement		
	Total, G. Inter-State Settlement	•••	•••
Н.	Transfer to Contingency Fund -		
7999	Appropriation to the Contingency Fund		•••
	Total, H. Transfer to Contingency Fund	•••	•••
	Total-Capital, Public Debt, Loans, etc.	1,37,12,91.70	1,50,63,40.71
	Total - Consolidated Fund	4,86,28,21.82	5,65,01,80.54

7,56,49.37

9,06,69.48

Total, F. Loans and Advances

^(#) Total Revenue expenditure includes Rs91.08 crore towards expenditure met from User Charges collected.

⁽Z) Please refer footnote(*) at Page 99 of Statement No.12.

⁽Y) Please refer footnote(b) at Page 242 of Statement No.17.

			NO. 1 - SUMMARY
		Act (In Lakhs	ruals s of Rupees)
Red	eeipts —	Previous year (2005-2006)	Current year (2006-2007)
(	(1)	(2)	(3)
		PAR	T-II CONTIN
8000	Contingency Fund	2.87	84.55(A
	Total-Part-II Contingency Fund	2.87	84.55
		PAR	T-III PUBLIC
I.	Small Savings, Provident Funds etc.		
(a)	Small Savings	45,34,64.00	41,43,77.00
(b)	Provident Funds	11,67,06.94	14,41,38.33
(c)	Other Accounts	2,50,84.54	3,49,04.90
	Total, I. Small Savings, Provident Funds etc.	59,52,55.48	59,34,20.23
J.	Reserve Funds -		
(a)	Reserve Funds bearing Interest	2,01.14	1,43.92
(b)	Reserve Funds not bearing Interest	8,49,82.04	10,21,38.82
	Total, J. Reserve Funds	8,51,83.18	10,22,82.74
К.	Deposits and Advances -		
(a)	Deposits bearing Interest	11,71,96.28	17,92,48.80
(b)	Deposits not bearing Interest	1,57,07,74.14	2,08,76,80.40
(c)	Advances	1,86,94.41	1,53,92.70
	Total, K. Deposits and Advances	1,70,66,64.83	2,28,23,21.90
L.	Suspense and Miscellaneous -		
(b)	Suspense	(-)72,01.56	58,01.76
(c)	Other Accounts	5,11,78,71.56	4,59,97,63.64(*)

...

5,11,06,70.00

0.27

4,60,55,65.67(*)

Total, L. Suspense and Miscellaneous

Accounts with Governments of Foreign Countries

(d)

(e)

Miscellaneous

⁽A) Represents expenditure met out of advance from the Contingency Fund during 2004-05 and 2005-06, and recouped to the Fund during 2006-07. Details are given in Statement No.16.

^(*) Excludes Rs7,57,68.02 crore under "8675 - Deposits with Reserve Bank".

OF TRA	NSACTIONS	<b>A</b>	1	
		Actu (In Lakhs	ials of Rupees)	
		Previous year	Current year	
Disburs	ements	(2005-2006)	(2006-2007)	
(4	4)	(5)	(6)	
	Y FUND	70.20	22 (0/P)	
8000	Contingency Fund	79.20	32.60(B)	
Total - C	ontingency Fund	79.20	32.60	
ACCO				
I.	Small Savings, Provident Funds etc.			
(a)	Small Savings	(-)3,22,33.65	1,46,41.05	
(b)	Provident Funds	7,94,86.86	9,17,66.63	
(c)	Other Accounts	1,41,65.85	1,53,74.56	
	Total, I. Small Savings, Provident Funds etc.	6,14,19.06	12,17,82.24	
J.	Reserve Funds -			
(a)	Reserve Funds bearing Interest	1.06	0.03	
(b)	Reserve Funds not bearing Interest	8,18,63.55	10,03,94.25	
	Total, J. Reserve Funds	8,18,64.61	10,03,94.28	
К.	Deposits and Advances -			
(a)	Deposits bearing Interest	5,14,97.70	6,90,33.48	
(b)	Deposits not bearing Interest	1,51,51,35.69	1,99,38,83.45	
(c)	Advances	1,77,80.94	1,52,71.23	
	Total, K. Deposits and Advances	1,58,44,14.33	2,07,81,88.16	
L.	Suspense and Miscellaneous -			
(b)	Suspense	(-)27,46,59.12	2,82,27.79	
(c)	Other Accounts	5,14,31,21.03	4,73,63,13.34(*)	
(d)	Accounts with Governments of Foreign Countries	(-)0.03	3.40	
(e)	Miscellaneous			
	Total, L. Suspense and Miscellaneous	4,86,84,61.88	4,76,45,44.53(*)	

⁽B) Represents expenditure met out of Advances from the Contingency Fund during 2006-07 but not recouped to the Fund till the close of the year. Details are given in Statement No.16.

^(*) Excludes Rs7,57,68.02 crore under "8675 - Deposits with Reserve Bank".

#### STATEMENT NO. 1 - SUMMARY

		Actuals (In Lakhs of Rupees)	
	Previous year	Current year	
Receipts	(2005-2006)	(2006-2007)	
(1)	(2)	(3)	

.

#### PART-III PUBLIC

#### M.Remittances -

(a)	Money Orders and other Remittances	89,68,72.92	1,16,85,62.35
(b)	Inter-Government Adjustment Accounts	78.59	(-)42.58
	Total, M. Remittances	89,69,51.51	1,16,85,19.77
	Total, Public Account	8,39,47,25.00	8,75,21,10.31(*)
	Total, Receipts	12,29,51,61.83	13,86,78,29.81(*)
N.	Cash Balance -		
	Opening Balance	2,86,15.27	(-)88,90.16
	Grand Total	12,32,37,77.10	13,85,89,39.65(*)

^(*) Excludes Rs7,57,68.02 crore under "8675 - Deposits with Reserve Bank".

		Actuals (In Lakhs of Rupees)	
	Previous year	Current year	
Disbursements	(2005-2006)	(2006-2007)	
(4)	(5)	(6)	

### A C C O U N T - (Concld.)

М.	Remittances -		
(a)	Money Orders and other Remittances	87,33,32.37	1,17,20,30.60
(b)	Inter-Government Adjustment Accounts	2,73.99	(-)1,29.51
	Total, M. Remittances	87,36,06.36	1,17,19,01.09
	Total, Public Account	7,46,97,66.24	8,23,68,10.30(*)
	Total, Disbursements	12,33,26,67.26	13,88,70,23.44(*)
N.	Cash Balance -		
	Closing Balance	(-)88,90.16	(-)2,80,83.79(#)
	Grand Total	12,32,37,77.10	13,85,89,39.65(*)(#)

Excludes Rs7,57,68.02 crore under "8675 - Deposits with Reserve Bank" . Please see footnotes under Statement No.7 at  $\;$  page (55).

^(#) 

#### EXPLANATORY NOTES

The transactions in the Revenue Account resulted in surplus of Rs28,07.07 crore in 2006-07 as against a deficit of Rs64.11 crore in 2005-06. Taking into account the transactions outside the Revenue Account there was an overall deficit of Rs1,91.94 crore in 2006-07 as against an overall deficit of Rs3,75.05 crore in 2005-06. A complete summary of transactions during the years 2005-06 and 2006-07 is given below:

`		2005-06	2006-07
	(1)	(2)	(3)
		(In C	rores of Rupees
	OPENING CASH BALANCE	(+)2,86.15	<b>(-)88.90</b>
	PART I - CONSOLIDATED FUND		
(a)	Transactions on Revenue Account -		
(i)	Receipts	3,48,51.19	4,42,45.47(X)
(ii)	Expenditure	3,49,15.30	4,14,38.40(Z)
(iii)	Revenue Surplus(+)/Deficit(-)	(-)64.11 (*)	(+)28,07.07
<b>(b)</b>	Transactions other than		
	Revenue Account		
(i)	Capital Account (Net)	(-)76,61.68	(-)80,14.68
(ii)	Public Debt (Net) Receipts(+)/Payments(-)	(-)13,24.03	(+)2,97.50(Y
(iii)	Loans and Advances by State Government (Net)		
	Receipts(+)/Payments(-)	(-)5,74.06	(-)4,35.35
(c)	Inter-State Settlement	•••	•••
	TOTAL-CONSOLIDATED FUND (NET)	(-)96,23.88	(-)53,45.46
	PART-II CONTINGENCY FUND		
	<b>Contingency Fund (Net)</b>		
	Payments(-)/Receipts(+)	(-)0.76	(+)0.52
	PART- III PUBLIC ACCOUNT		
	Small Savings, Provident Funds, Reserve Funds,		
	Deposits and Advances and Suspense(Net)		
	Receipts(+)/Payments(-)	(+)90,16.14	(+)51,86.81
	Remittances(Net) Receipts(+)/Payments(-)	(+)2,33.45	(-)33.81
		( )	( ) = = : =
	TOTAL-PUBLIC ACCOUNT(NET) RECEIPTS(+)/PAYMENTS(-)	(+)92,49.59	(+)51 52 00
	RECEIF 15(+)/FATMEN15(-)	(+)92,49.39	(+)51,53.00
	Overall Deficit(-)/Surplus(+)	(-)3,75.05	(-)1,91.94

⁽X) Please refer footnote(\$) at Page 74 of Statement No.11.

⁽Z)

Please refer footnote(*) at Page 99 of Statement No.12. Excludes Rs3,21.73 crore being "Grants-in-aid" to Local Bodies incorrectly classified and accounted for under Capital Heads of

⁽Y) Please refer footnote(b) at Page 242 of Statement No.17.

**2. Receipts from the Government of India:-** Of the Revenue receipts of Rs4,42,45.47 crore received during 2006-07, Rs1,38,31.44 crore were received from the Government of India as shown below:

			(In Crores o	f Rupees)
(i)	Shar	e of net proceeds of Union Taxes:-	<u>2005-06</u>	2006-07
	(a) (b) (c) (d) (e) (f) (g) (h)	Corporation Tax Taxes on Income other than Corporation Tax Other Taxes on Income and Expenditure Taxes on Wealth Customs Union Excise Duties Service Tax Other Taxes and Duties on Commodities and Services	19,19.15 13,52.85 (-)0.40 3.78 13,55.09 18,08.37 5,12.58 (-)0.56	27,67.11 16,80.33 (-)0.46 3.48 17,29.26 18,36.23 8,50.60 (-)0.55
(ii)		ats under the proviso to Article 275(1) of the Constitution	3,92.42	4,02.28
(iii)	ii) Other Grants:-			
	(a)	Grants for different purposes and schemes	36,09.14	45,63.16
		TOTAL	1,09,52.42 1	1,38,31.44

#### 3. Taxation changes during the year:-

- (i) Taxes on Sales, Trade, etc.:- The Government has reduced the rate of taxes from 12.5% to 4% on certain commodities resulting in decrease in revenue.
- **4. Revenue Receipts:** The Revenue Receipts increased from Rs3,48,51.19 crore in 2005-06 to Rs4,42,45.47 crore in 2006-07. The increase of Rs93,94.28 crore was mainly under:

	<b>Head of Account</b>	Increa	ase	Reasons
		(In Crores o	f Rupees)	
A.	Tax Revenue-			
(a) 0020	Taxes on Income and Expenditure- Corporation Tax	8,47.96		ed allocation of net proceeds tes during the year.
0021	Taxes on Income other than Corporation Tax	3,27.48		ed allocation of net proceeds tes during the year.

	Head of Account	Increa	se Reasons
		(In Crores o	f Rupees)
0028	Other Taxes on Income and Expenditure	85.07	Increase in collection of taxes on Professions, Trades, Callings and Employment.
0029	Land Revenue	44.76	Increase in collection towards Land Revenue.
(b)	Taxes on Property and Capital Transactions -		
0030	Stamps and Registration Fees	8,51.93	Increase was mainly on account of duty on Impressing of documents, sale of Stamps and fees for registering documents.
0035	Taxes on Immovable Property other than Agricultural Land	22.23	Increase in ordinary collections.
(c) 0037	Taxes on Commodities and Services- Customs	3,74.17	Due to increased allocation of net proceeds assigned to States during the year.
0038	Union Excise Duties	27.86	Due to increased allocation of net proceeds assigned to States during the year.
0039	State Excise	7,52.06	Increase was mainly on account of taxes on Foreign Liquors.
0040	Taxes on Sales, Trade etc.	29,25.47	Increase in collection of receipts under Central and State Sales Tax Acts.
0044	Service Tax	3,38.02	Due to increased allocation of net proceeds assigned to States during the year.
0045	Other Taxes and Duties on Commodities and Services	38.23	Increase in collection from Entertainment Tax, Luxury Tax and receipts under the Sugarcane (Regulation, Supply and Purchase Control) Act.
<b>B</b> (b) 0049	Non-Tax Revenue- Interest Receipts, Dividends and Profits Interest Receipts	1,91.65	Increase in collection of interest from Departmental Commercial undertakings and Other Receipts.
(c) (i) 0055	Other Non-Tax Revenue- General Services- Police	16.19	Increase was mainly on receipts from providing police to other parties and other receipts

	Head of Account	Increa	se Reasons		
	(In Crores of Rupees)				
0070	Other Administrative Services	15.16	Increase in collection was mainly under "Other receipts".		
0075	Miscellaneous General Services	11,62.42	Increase in receipt was mainly due to Debt Relief of Rs11,86.31 crore given by Ministry of Finance, Government of India.		
(ii)	Social Services		mance, Government of mana.		
0202	Education, Sports, Art and Culture	70.20	Increase in collection was mainly under Elementary Education.		
0250	Other Social Services	28.15	More Receipts under "Other Receipts".		
(iii) 0425	Economic Services- Co-operation	11.16	More Receipts under "Other Receipts".		
0515	Other Rural Development Programmes	43.04	More Receipts under "Other Receipts".		
0701	Major and Medium Irrigation	20.99	More Receipts under "Other Receipts".		
0853	Non-Ferrous Mining and Metallurgical Industries	2,58.68	Increase in collection under Mineral concession Metallurgical Industries fees, rents and royalties and Other Receipts.		
1456	Civil Supplies	27.89	More Receipts under "Other Receipts".		
<b>C</b> 1601	<b>Grants-In-Aid and Contributions-</b> Grants-In-Aid from Central Government	9,63.88	Increase in grants-in-aid from Central Government under grants for State Plan Schemes and grants for Centrally Sponsored Plan Schemes was partly offset by decrease under grants for Central Plan Schemes.		

The above increases were partly offset by decreases under:-

#### **B** Non-Tax Revenue-

- (c) Other Non-Tax Revenue-
- (iii) Economic Services
- 0406 Forestry and Wild Life 50.82 Decrease in collection under "Other Receipts".
- 0852 Industries

  10.15 Decrease in collection was mainly due to absence of collection under Sugar Industries.

## Head of Account Decrease Reasons

(In Crores of Rupees)

**5**.Expenditure on the Revenue Account (Rs4,14,38.40 crore) recorded an increase of Rs65,23.10 crore during the year 2006-07 as against Rs3,49,15.30 crore during 2005-06. The increase was mainly under:

#### A. General Services -

(a) 2014	Organs of State- Administration of Justice	39.96	Increase in expenditure was mainly towards Civil and Session Courts.
2015	Elections	23.74	Increase in expenditure was mainly on preparation and printing of Electoral rolls and Charges for conduct of elections to Parliament & State Legislature and issue of Photo Identity Cards to Voters.
(ii)	Fiscal Services Collection of Taxes on Property and Capital Transactions-	15.51	
2030	Stamps and Registration	15.51	Increase in expenditdure was mainly on cost of Non-Judicial Stamps.
(iii)	Collection of Taxes on Commodities and Services		
2039	State Excise	29.64	Increase in expenditure was mainly on "Direction and Administration" and Training.
2040	Taxes on Sales, Trade etc.	20.19	Increase in expenditure on "Direction and Administration".
(iv)			
(c) 2048	Interest Payments and Servcing of Debt- Appropriation for reduction or Avoidance of Debt-	13.83	Increase in contribution to Sinking Fund.
2049	Interest Payments-	2,72.19	Increase in expenditure mainly on Interest on Special securities issued to the RBI was partly offset by decrease of interest on loans for State Plan Schemes.
(d) 2052	Administrative Services- Secretariat-General Services-	19.57	Increase in expenditure was mainly on "Secretariat".
2053	District Administration-	30.25	Increase in expenditure on "Other Establishments".

	Head of Account	Increa	ase Reasons
	(In C	Crores of R	Rupees)
2054	Treasury and Accounts Administration	31.96	Increase in expenditure was mainly on "Direction and Administration" and "Treasury Establishment".
2055	Police	3,20.33	Increase in expenditure was mainly on District Police, Special Police and Other Expenditure.
2059	Public Works	49.16	More expenditure on Maintenance and Repairs.
(e)	Pensions and Miscellaneous		
2071	General Services- Pensions and Other Retirement Benefits	9,53.54	Increase in expenditure was mainly on Superannuation and Retirement allowances, Commuted Value of Pension, Gratuities and Family Pension and also due to One Man Commission Report.
<b>B</b> (a) 2202	Social Services- Education, Sports, Art and Culture- General Education	6,90.28	Increase in expenditure was mainly on account of assistance to Local Bodies for Primary and Secondary Education, assistance to Universities and Non-Government Colleges and Institutes.
2203	Technical Education	41.62	Increase in expenditure was mainly on "Assistance to Universities for Technical Education" and Polytechnics.
(b) 2210	Health and Family Welfare - Medical and Public Health	2,16.54	Increase in expenditure was mainly on Hospitals and Dispensaries (Allopathy) and Medical Education, Training and Research on Allopathy.
2211	Family Welfare	20.92	Increase in expenditure was mainly on Rural Family Welfare Services was partly offset by decrease on Maternity and Child Health.
(c)	Water Supply, Sanitation, Housing		
2215	and Urban Development- Water Supply and Sanitation	1,18.05	More expenditure on account of assistance to Gram Panchayats for Water Supply.

	Head of Account	Increa	se Reasons
		(In Crores of R	upees)
2216	Housing	2,48.92	Increase in expenditure was mainly on Weaker Section Housing Programme, Other Expenditure and on Special Component Plan for Scheduled Castes under Rural Housing.
2217	Urban Development	3,17.13	More expenditure on Assistance to Local Bodies, Corporations, Urban Development Authorities, Town Improvement Boards etc., and on Special Component Plan for Scheduled Castes was partly offset by decrease on other expenditure.
(d) 2220	Information and Broadcasting- Information and Publicity	14.10	Increase in expenditure was mainly on advertisement and visual publicity.
(e) 2225	Welfare of Scheduled Castes, Scheduled Tribes and Other Welfare of Scheduled Castes, Scheduled Tribes and Other Backward Classes	5,37.21	Increase in expenditure was mainly on Education, Housing and Economic Development.
(f) 2230	Labour and Labour Welfare Labour and Employment	10.73	More expenditure on Industrial Training Institutes, Special Component Plan for Scheduled Castes and on Direction and Administration.
(g) 2235	Social Welfare and Nutrition - Social Security and Welfare	5,87.77	More expenditure on Child Welfare, National Old Age Pension Scheme (NOAPS) and on Other Programmes.
2236	Nutrition	2,84.02	Increase in expenditure was mainly on "Other Expenditdure" and "Special Nutrition Programmes".
2245	Relief on account of Natural Calamities	1,57.01	Increase in expenditure was mainly on Repairs and restoration of damaged roads and bridges and Assistance to Local Bodies and other Non-Government Bodies/Institutions was partly offset by decrease in expenditure on dirinking water supply.
C (a) 2401	<b>Economic services-</b> Agriculture and Allied Activities- Crop Husbandry	88.99	Increase in expenditure was mainly on Crop Insurance was partly offset by decrease under Horitcullture and Vegetable Crops.

	Head of Account	Increa	se Reasons
	(In Cr	ores of R	Cupees)
2403	Animal Husbandry	54.84	More expenditure on "Direction and Administration" and "Veterinary Services and Animal Health".
2405	Fisheries	10.49	More Expenditure on Inland Fisheries.
2415	Agricultural Research and Education	39.32	Increase in expenditure on Education under Animal Husbandry.
2425	Co-operation	48.96	Increase in expenditure was on account of assistance to Credit Co-operatives and Other Co-operatives.
(b) 2501	Rural Development Special Programme for Rural Development	15.81	Increase in expenditure was mainly on schemes uner Integrated Rural Development Programme and Drought Prone Areas Depvelopment Programme.
2515	Other Rural Development Programmes	7,45.17	Increase in expenditure was mainly on Assistance to Zilla Parishads and Gram Panchayats.
(d) 2701	Irrigation and Flood Control- Major and Medium Irrigation	5,55.56	More expenditure on Major Irrigation.
(f) 2851	Industry and Minerals- Village and Small Industries	11.67	More expenditure on Handloom Industries.
(g) 3054	Transport Roads and Bridges	3,60.70	Increase in expenditure was mainly due to assistance to Municipalities for maintenance of Roads and assistance to Zilla Parishads.
(j) 3451	General Economic Services Secretariat - Economic Services	50.27	Increase in expenditure was mainly on District Planning Machinery.
3456	Civil Supplies	14.89	More expenditure on Direction and Administration and on Consumer Subsidies.
<b>D</b> 3604	<b>Grants-In-Aid and Contributions</b> Compensation and Assignments to Local Bodies and Panchayati Raj Institutions	19.42	Increase in allocation on account of Taxes on Professions, Trade, Callings and Employment.

#### **Head of Account** Decrease Reasons (In Crores of Rupees) The above increases were partly offset by decreases under: **General Services-**Fiscal Services -(b) (iv) Other Fiscal Services 2047 Other Fiscal Services Less expenditure on promotion of Small Savings. **Social Services-**(a) Education, Sports, Art and Culture -2204 Sports and Youth Services 29.94 Decrease in expenditure was mainly on Direction and Administration and Sports and Games. C Economic Services-(e) Energy 2801 Power 2.02.22 Less expenditure on Transmission and Distribution. (f) Industry and Minerals 2852 Industries 15.16 Decrease in expenditure was on Other Expenditure was partly offset by increase under "Sugar". 2875 Other Industries 20.90 Less expenditure under "Other Expenditure". **Transport** (g) Road Transport 2,68.50 Decrease in assistance to 3055 Public Sector and Other Undertakings. General Economic Services 3452 Tourism Less expenditure on Tourist Accommodation. 18.89

Sl. No.	MAJOR HEADS OF ACCOUNT	Expenditure to end of 2005-2006	Expenditure during 2006-2007	Total
(1)	(2)	(3)	(4)	(5)
	Conital Assessment of Company Counities		(In Crores of F	Rupees )
1.	Capital Account of General Services- 4055 Capital Outlay on Police	1,56.31	3,18.66	4,74.97
2.	4058 Capital Outlay on Stationery and Printing	1.18		1.18
3.	4059 Capital Outlay on Public Works	4,51.97	24.69	4,76.66
4.	4. 4070 Capital Outlay on Other Administrative Services		0.87	6,75.55
	Total A	12,84.14	3,44.22 1	6,28.36
B. a.	Capital Account of Social Services - Capital Account of Education, Sports, Art and 4202 Capital Outlay on Education, Sports, Art and Culture	<b>Culture-</b> 2,27.19	77.88	3,05.07
	Total (a)	2,27.19	77.88	3,05.07
1.	Capital Account of Health and Family Welfare 4210 Capital Outlay on Medical and Public Heal 4211 Capital Outlay on Family Welfare		6.62 0.15	2,97.00 16.92
	Total (b)	3,07.15	6.77	3,13.92
c.	Capital Account of Water Supply, Sanitation, Housing and Urban Development -			
2.	<ul> <li>4215 Capital Outlay on Water Supply and Sanita</li> <li>4216 Capital Outlay on Housing</li> <li>4217 Capital Outlay on Urban Development</li> </ul>	20,60.75 1,39.57 7.50		0,61.93 1,41.39 7.50
	Total (c)	22,07.82	3.00 2	2,10.82
d.	Capital Account of Information and Broadcasti 4220 Capital Outlay on Information and Publicit	_		6.47
	Total (d)	6.47	•••	6.47

Sl. No.	MAJOR HEADS OF ACCOUNT	Expenditure to end of 2005-2006	Expenditure during 2006-200	Total
(1)	(2)	(3)	(4)	(5)
В. е.	Capital Account of Social Services - (Concld.) Capital Account of Welfare of SCs, STs and other BCs -		(In Crores of	Rupees)
	4225 Capital Outlay on Welfare of SCs, STs and other BCs	12,10.52	75.51	12,86.03
	Total (e)	12,10.52	75.51	12,86.03
g.	Capital Account of Social Welfare and Nutrition 4235 Capital Outlay on Social Security and Welfare		0.49	2,28.08
	Total (g)	2,27.59	0.49	2,28.08
h.	Capital Account of other Social Services - 4250 Capital Outlay on Other Social Services	1,52.51	0.17	1,52.68
	Total (h)	1,52.51	0.17	1,52.68
	Total B	43,39.25	1,63.82	45,03.07
<b>C. a.</b> 1.	Capital Account of Economic Services - Capital Account of Agriculture and Allied Activ 4401 Capital Outlay on Crop Husbandry	vities -		13.84
2.	4402 Capital Outlay on Soil and Water Conservat	ion 0.01		0.01
3.	4403 Capital Outlay on Animal Husbandry	33.59		33.59
4.	4404 Capital Outlay on Dairy Development	48.70	1.35	50.05
5.	4405 Capital Outlay on Fisheries	59.10	1.03	60.13
6.	4406 Capital Outlay on Forestry and Wild Life	1,02.38	2.43	1,04.81
7.	4408 Capital Outlay on Food Storage and Wareho	ousing 9.18		9.18
8.	4425 Capital Outlay on Co-operation	2,86.27	13.32	2,99.59
9.	4435 Capital Outlay on Other Agricultural Progra	mmes 51.22	(-)0.03(#)	51.19
	Total (a)	6,04.29	18.10	6,22.39

^(#) Reasons for minus figure not intimated by the Department.

Sl. No.		xpenditure to l of 2005-2006	Expendituduring 2006	
(1)	(2)	(3)	(4)	(5)
C. (b)	Capital Account of Economic Services -(Contd.) Capital Account of Rural Development - 4515 Capital Outlay on Other Rural		(In Crore	es of Rupees)
	Development Programmes	18,52.77	•••	18,52.77
	Total (b)	18,52.77	•••	18,52.77
( <b>d</b> ) 1.	Capital Account of Irrigation and Flood Control - 4701 Capital Outlay on Major and Medium Irrigation	2,11,57.99	75,99.49	2,87,57.48
2.	4702 Capital Outlay on Minor Irrigation	23,44.69	4,78.42	28,23.11
3.	4705 Capital Outlay on Command Area Development	1,97.90	13.36	2,11.26
4.	4711 Capital Outlay on Flood Control Projects	8,51.87	1,26.43	9,78.30
	Total (d)	2,45,52.45	82,17.70	3,27,70.15
( <b>e</b> ) 1.	Capital Account of Energy - 4801 Capital Outlay on Power Projects	30,53.04	16.00	30,69.04
2.	4810 Capital Outlay on Non-Conventional Sources of Energy	0.59		0.59
	Total (e)	30,53.63	16.00	30,69.63
( <b>f</b> ) 1.	Capital Account of Industry and Minerals - 4851 Capital Outlay on Village and Small Industries	74.68	1.05	75.73
2.	4852 Capital Outlay on Iron and Steel Industries	1.00	0.50	1.50
3.	4853 Capital Outlay on Non-ferrous Mining and Metallurgical Industries	8,91.27		8,91.27
4.	4854 Capital Outlay on Cement and Non-metallic Mineral Industries	0.22		0.22
5.	4855 Capital Outlay on Fertilizer Industries	27.46		27.46
6.	4858 Capital Outlay on Engineering Industries	37.63		37.63
7.	4859 Capital Outlay on Telecommunications and Electronic Industries	12.88		12.88
8.	4860 Capital Outlay on Consumer Industries	2,64.59	1.67	2,66.26
9.	4875 Capital Outlay on other Industries	4,52.57	30.00	4,82.57
10.	4885 Other Capital Outlay on Industries and Minerals	71.68		71.68
	Total (f)	18,33.98	33.22	18,67.20

Sl. No.	MAJOR HEADS OF ACCOUNT	Expenditure to end of 2005-2006	Expenditure during 2006-2	
(1)	(2)	(3)	(4)	(5)
<b>a</b>			(In Crores	of Rupees)
	Capital Account of Economic Services - (Concle Capital Account of Transport -	1.)		
.0,	5051 Capital Outlay on Ports and Light Houses	4,20.15	87.63	5,07.78
2.	5053 Capital Outlay on Civil Aviation	0.69		0.69
3.	5054 Capital Outlay on Roads and Bridges	58,05.42	8,02.07	66,07.49
4.	5055 Capital Outlay on Road Transport	1,82.84		1,82.84
5.	5056 Capital Outlay on Inland Water Transport	7.81		7.81
	Total (g)	64,16.91	8,89.70	73,06.61
<b>(j</b> )	<b>Capital Account of General Economic Services</b>	-		
1.	5452 Capital Outlay on Tourism	3.71		3.71
2.	5453 Capital Outlay on Foreign Trade and Expor	rt 13.00		13.00
3.	5465 Investments in General Financial and Trading Institutions	29.81		29.81
4.	5475 Capital Outlay on Other General Economic Services	3,76.38	2,21.24	5,97.62
	Total (j)	4,22.90	2,21.24	6,44.14
	Total C	3,87,36.93	93,95.96	4,81,32.89
7	Total Expenditure - Capital Account	4,43,60.32	99,04.00	5,42,64.32(*)

^(*) Includes Rs41,44.14 crore (being "Grants-in-aid" to Local Bodies Rs32,21.28 crore and transfers to Reserve Funds/Deposits Rs9,22.86 crore) incorrectly clasified under Capital Section upto 2005-06.

### **EXPLANATORY NOTES**

1. Expenditure figure under the following Major Head excludes the expenditure met out the advance from the Contingency Fund during the year 2006-07 but not recouped to the Fund till the clo of the year.					
or the year.	5054	Capital outlay on Roads and Bridges	Rs28,08,617		
2. advance from to 2006-07.		liture figure under the following Major Head incluingency Fund during the year 2005-06 and record			
	5054	Capital outlay on Roads and Bridges	Rs1,09,877		
State upto 31	54 and October	ogressive expenditure under the major heads 405 5055 includes expenditure of Rs.41.41 crores 1956, 1956 which has been taken in the Accounts 1956 among the successor States (Andhra Pradesh, Management 1958).	incurred in former Hyderabad of Andhra Pradesh provisionally		
Composite Mad	does no dras Stat	ogressive expenditure under the major heads 405 of include the share of Andhra Pradesh State of e upto 30 September, 1953 as it has not been allowed and Karnataka).	ut of the expenditure incurred in		
crore. The detail	ompanie ls of am	the year 2006-07, the Government of Andhra P s and Rs28.58 crore in Co-operative Societies, the ounts invested and the dividend received therefrom Appendix I. Further details about investments a	ne total investment being Rs60.28 m for the years 2004-05, 2005-06		
with effect from which is a Joir	idertakin 1-10-19 nt ventur	at March 2007 there were six departmentally rags. Out of the six Government distillery, Naray 293. In addition, there were 3 departmentally manage of Government of Andhra Pradesh and Government of the process of the second second (August 2007).	vanaguda has stopped production aged units of Tungabhadra Project,		
Srisailam Hydraferred to the Stated at the rem distribution. As ceased to exist	Scheme to Electrone Electrone Electrone Electrone Scheme son 31s on its de EANSCO	the four Hydro Electric Schemes under operations, Machkund Hydro Electric Scheme, Upper Sic Scheme, two Hydro Electric Schemes at Upper ricity Board in December, 1977 and March, 1985 wo schemes is sold on no loss and no profit basis to January, 1999, the APSEB exhibited "Nil" capitation into two Corporations Viz., Transmission and Andhra Pradesh Generation Corporation 19	leru Hydro Electric Scheme and r Sileru and Srisailam were trans- 3 respectively, Electricity gener- to the State Electricity Board for oital, loan liability and the Board of Corporation of Andhra Pradesh		

### STATEMENT NO.3 - FINANCIAL RESULTS OF IRRIGATION WORKS

From 1970-71 onwards Irrigation Projects costing Rs 25 lakh and above are treated as Commercial. In order to ascertain the financial results of such projects "Proforma Accounts" known as Administrative Accounts which take into account indirect receipts, indirect charges etc., are prepared every year. Such projects are further classified as "Productive" or "Unproductive" according to the net revenue (gross receipts minus working expenses) derived on the expiry of ten years from the date of completion of the projects which covers or does not cover the annual interest charges on the capital invested. For this purpose the rates of interest are prescribed by the Government from time to time.

The financial results for the years upto 1985-86 in respect of the irrigation works costing more than one crore each have been included in the Finance Accounts for 1990-91. Review for the years from 1986-87 onwards could not be prepared as complete particulars of irrigation revenue relating to individual works have not been furnished by the department (August 2007).

40

#### STATEMENT NO.4 - DEBT POSITION

#### (i) STATEMENT OF BORROWINGS

Na	ture of Debt	Balance on 1st April, 2006	Receipts during the year	Repayments during the year	Balance on 31st March, 2007	Net Increase(+) or Decrease(-) during the year	
`	(1)	<b>(2)</b>	(3)	<b>(4)</b>	(5)	(6)	
<b>I.</b> (a)	PUBLIC DEBT Internal Debt of the State	e		(In Crores of Rupees)			
	Government - Market Loans	21348.05	2725.86	529.65	23544.26	(+)2196.21	
(b)	Other Loans Loans and Advances	7565.65	1509.79	2532.88	6542.56	(-)1023.09	
(0)	from the Central Govt.	16044.75	314.57	1190.19	15169.13	(-)875.62	
Total	-Public Debt	44958.45	4550.22	4252.72	45255.95	(+)297.50	
II.	Small Savings, Provident Funds, etc.	25449.07	5934.20	1217.82	30165.45	(+)4716.38	
	<b>Grand Total</b>	70407.52	10484.42	5470.54	75421.40	(+)5013.88	

No law has been passed by the Legislature of the State under Article 293(1) of the Constitution laying down the limit within which the Government may borrow on the security of the Consolidated Fund of the State.

### **EXPLANATORY NOTE**

- 1. Loans given by the Government of India to the Composite Madras State and outstanding on 30th September,1953 are allocable between the Governments of Tamil Nadu and Andhra Pradesh in the ratio of Capital Expenditure in the respective areas. Similarly, loans from the Government of India to the former Hyderabad State outstanding on 31st October,1956 are allocable among the successor States in the same manner. Pending determination of the Capital Expenditure in the different areas, the liability for these debts has been provisionally allocated among the different States in the ratio of population of the respective States.
- 2. <u>Internal Debt:</u> This includes market loans, which are long-term loans (having a currency of more than 12 months) raised in the open market. In the year 2006 -2007, six loans totalling Rs2725.94 crore bearing interest varying from 7.74% to 8.65% redeemable in 2016 and 2017 were raised at par. Repayment of Market Loans, viz., 13.85% and 13.75% Andhra Pradesh State Development Loan, 2006 and 2007 were made during the year to the extent of Rs529.54 crore. In addition an amount of Rs0.11 crore was paid in discharge of Market Loans not bearing interest.

Full particulars of outstanding loans are given in statement No.17 of this compilation.

### ARRANGEMENT FOR AMORTISATION

Sinking Funds: The Government was making appropriate annual contribution to the sinking funds for amortisation of Open Market Loans upto 1973-74. The contribution to these Sinking funds were discontinued from the year 1974-75 and the liability was being met directly from the Budget of the respective years. The Government, as per the decision taken in the conference of the Finance Secretaries of the State Governments, organised by the Reserve Bank of India, in January, 1999, has decided to contribute to the fund an amount equivalent to one percent of the outstanding open market loans at the end of the previous year, beginning with the Financial year 1999-2000.

The balances in the funds at the commencement and at the end of the year 2006 -2007 are

snown below:	Balance on 1st April,2006	Additions during the year	Withdrawals during the year	Balance on 31st March, 2007 (In Crores of Rupees)
Sinking Funds	1153.09	305.04	2.39	1455.74

An amount of Rs1378.20 crore was invested from the balance of Rs1455.74 crore at the credit of Sinking Funds.

Loans from Government of India: The details of loans obtained from the Government of India are given in Statement No.17. A block loan of Rs309.49 crore was received during the year for State Plan Schemes.

The permanent Debt of the former Hyderabad Government outstanding on 31st October,1956 was taken over by the Government of India and an equal amount was deemed to have been given to that State (successor Andhra Pradesh) as a loan. This was subsequently allocated among the successor States of Andhra Pradesh, Maharashtra and Karnataka. Pending final allocation of Public Debt of the former Hyderabad Government, allocation was made provisionally on population basis. The entire loan has been repaid in April, 1974 and January, 1975.

Other Loans: The loans from the Reserve Bank of India, the National Bank for Agriculture and 4. Rural Development, the Life Insurance Corporation of India and other institutions amounted to Rs6542.56 crore at the close of the year. The details of these loans will be found in Statement No.17.

Towards amortisation arrangement for the loans taken from Life Insurance Corporation of India, no amount was set apart during the year 2006-2007. The total balance in the Sinking Fund for the purpose at the end of the year was Rs.1.00 crore.

Small Savings, Provident Funds, etc.: This includes balances under Investments of National Small 5. Savings Fund, provident fund of Government Servants and balance in certain other funds. Particulars of outstanding balances are given in Statement No.17.

#### (ii) OTHER OBLIGATIONS

In addition to the above, the balances at the credit of earmarked and other funds as also certain deposits to the extent they have not been invested but are merged with General Cash Balance of Government, also constitute liabilities of the State Government. Such liability at the end of 31st March, 2007 was Rs6523 crore as shown below. Further details are given in Statement Nos.16 and 19.

Nature of Obligation	Balance on 1st April, 2006	Receipts during the year	Repayments during the year	Balance on 31st March, 2007	Net Increase(+) or Decrease(-) during the year
			(In Cre	ores of Rup	ees)
Interest bearing obligations such as:					
(i) Depreciation					
Reserve Funds of					
Government Commer-	26.12	1 44		27.57	(.)1.44
cial undertakings etc. (ii) Other Obligations	36.13 3538.07	1.44 1792.49		37.57 4640.23	( )
(ii) Other Congations	3330.07	1//2,4/	070.55	4040.23	(1)1102.10
Non-Interest bearing obligations such as:					
Deposits, other earmarked					
funds etc.,	5567.58	21898.19	20942.77	6523.00	(+)955.42
Total	9141.78	23692.12	2 21633.10	11200.80	(+)2059.02
Total	7141./0	43074.12	21033.10	11400.00	(+)2039.02

### (iii) SERVICE OF DEBT

### (a) Interest on Debt and Other Obligations:

The outstanding Gross Debt and Other Obligations and the total net amount of interest charges met from revenue during 2005-2006 and 2006-2007 are shown below:

		2005-2006	2006-2007	Net increase(+) or decrease (-) during the year
0				(In Crores of Rupees)
	Debt and Other Obligations			
at the	end of the year	79549.30	86622.20	(+)7072.90
(i) Int	erest paid by Government			
(a)	On Public Debt and Unfunded Debt	7007.03	7280.29	(+)273.26
(b)	On Reserve Funds	1.07		(-)1.07
	Total (i)	7008.10	7280.29	(+)272.19
(ii) De	educt:			
(a)	Interest realised on Loans and			
	Advances given by Government	18.42	114.36	(+)95.94
(b)	Interest realised on Investment			
	of cash balance	71.27	57.35	(-)13.92
(iii) N	et amount of Interest Charged	6918.41	7108.58	(+)190.17
	ercentage of Gross Interest:			
a)	Item (i) to total revenue receipts	20.11	16.45	(-)3.66
b)	Item (iii) to total revenue receipts	19.85	16.07	(-)3.78

There were in addition, other receipts and adjustments totalling Rs2013.92 crore, such as interest received from Commercial Departments. Even after taking into account these receipts, there would still be a net burden of interest of Rs5094.66 crore on Revenue (which works out to 11.51 per cent of the total revenue receipts).

The Government also received during the year Rs 47.40 crore as Dividend on investments in Commercial undertakings etc.

(b) Appropriation for reduction or avoidance			
of debt-contributions to Sinking Fund	199.66	213.49	(+)13.83

STATEMENT NO.5 - LOANS AND ADVANCES BY STATE GOVERNMENT
(i) Statement of Loans and Advances(*)

Cate	gory of Loans	Balance on 1st April, 2006	Amount paid during the year	Amount repaid during the year	Balance on 31st March, 2007	Net Increase(+) or Decrease(-) during the year
	(1)	(2)	(3)	(4)	(5)	(6)
I. A. General Services- (a) Pension and Miscellaneous				(In Crores of Rupees)		
	General Services	3.82	•••	2.66	1.16	(-)2.66
	Total I	3.82	•••	2.66	1.16	(-)2.66
<b>II.</b> (a)	<b>B. Social Services</b> Education, Sports, Art and Culture	205.09			205.09	
(b)	Health and Family Welfare	255.80	62.44		318.24	(+)62.44
(c)	Water Supply, Sanitation, Housing and Urban Development	3119.01	573.65	315.72	3376.94	(+)257.93
(d)	Information and Broadcasting	5.80			5.80	
(e)	Social welfare and Nutrition	826.24	13.10		839.34	(+)13.10
(f)	Others	82.68	0.10		82.78	(+)0.10
(g)	Social Services	1.27			1.27	
	Total II.	4495.89	649.29	315.72	4829.46	(+)333.57

^(*) A more detailed account is given in statement no.18.

STATEMENT NO.5 - LOANS AND ADVANCES BY STATE GOVERNMENT

Categ	gory of Loans	Balance on 1st April, 2006	Amount paid during the year	Amount repaid during the year	Balance on 31st March, 2007	Net Increase(+) or Decrease(-) during the year
	(1)	(2)	(3)	(4)	(5)	(6)
III. C. Economic Services- (a) Agriculture and Allied Services		746.74	65.31	(In 46.84	<i>Crores of Ri</i> 765.21	(+)18.47
(b)	Rural Development	0.03			0.03	
(c)	Irrigation & Flood Control	163.35			163.35	
(d)	Energy	3699.67	19.51	3.13	3716.05	(+)16.38
(e)	Industry and Minerals	684.24	58.94	34.22	708.96	(+)24.72
(f)	Transport	195.93	39.96		235.89	(+)39.96
(g)	Science, Technology and Environment	0.24			0.24	
(h)	General Economic Service	es 22.49			22.49	
Total	III.	5512.69	183.72	84.19	5612.22	(+)99.53
IV.	<b>Loans to Government</b> <b>Servants</b>	200.33	73.69	68.77	205.25	(+)4.92
V.	Loans for Miscellaneou purposes	s 0.06	•••	•••	0.06	•••
	Total, LOANS AND ADVANCES	10212.79	906.70	471.34	10648.15	(+)435.36

## STATEMENT NO.5 - LOANS AND ADVANCES BY STATE GOVERNMENT 5.(ii) Recoveries in arrears:

At the end of 2006-2007 recovery of Rs16411,96.23 lakh (Principal Rs12028,71.44 lakh and Interest Rs4383,24.79 lakh) was due, out of Loans given to Municipalities, Local bodies, Panchayati Raj Institutions, etc., the detailed accounts of which are kept by the Accountant General. The details are given below:

	Head of Account	Principal	Interest
		(In Lak	hs of Rupees)
6215	Loans for Water Supply and Sanitation	330,39.18	94,33.03
6216	Loans for Housing	2971,15.60	496,19.88
6217	Loans for Urban Development	3376,94.34	350,58.80
6220	Loans for Information and Publicity	5,80.40	2,79.18
6225	Loans for Welfare of SCs, STs and OBCs	839,37.27	2028,55.20
6245	Loans for Relief On Account Of Natural Calamities	20,23.88	•••
6404	Loans for Dairy Development	33,88.51	7,65.25
6405	Loans for Fisheries	25,55.57	4,44.18
6801	Loans for Power Projects	3716,05.05	1060,73.33
6851	Loans for Village and Small Industries	69,00.80	15,49.26
6855	Loans for Fertilizer Industries	5,40.05	2,93.18
6858	Loans for Engineering Industries	146,83.78	175,91.55
6859	Loans for Telecommunication &		
	Electronic Industries	2.50	6.45
6860	Loans for Consumer Industries	227,42.25	65,69.87
6875	Loans for other Industries	226,01.37	62,46.10
6885	Other Loans for Industries and Minerals	34,25.80	14,84.58
7465	Loans for General Financial and		
	Trading Institutions	35.09	54.95
	Total 1	2028,71.44	4383,24.79(*)

Out of the above, recovery of Rs7538,57.92 lakh (Principal Rs4861,89.37 lakh and interest Rs2676,68.55 lakh) was outstanding for more than 3 years (including Rs20.24 crore sanctioned under major head 6245 Loans for relief on account of Natural Calamities). Out of the total loans of Rs2201.06 crore outstanding against the Andhra Pradesh State Electricity Board at the end of January, 1999, loans amounting to Rs560.61 crore are overdue. The State Government had ordered in March, 1972 that the repayment of loans by the Board should be according to the priority laid down in Section 67 of Electricity (Supply) Act, 1948. Under this section, the liability for repayment of Loans and payment of interest (on loans sanctioned by Government), out of the recoveries of the Board carried a low priority.

On splitting of the Board into two Government Companies, separately one for generation (AP GENCO) and another for transmission and distribution (AP TRANSCO) with effect from 1st February, 1999, the orders of the Government with regard to apportionment of Assets and Liabilities between the two Companies are still awaited. Further, the terms and conditions for repayment of loans sanctioned to the two Companies are also not received from the State Government, so far. As such the share of each Company of the total loan outstanding as on 31 January, 1999 including over due amount, could not be identified and hence the total amount is being exhibited against the Board only, till the orders are received in this regard.

^(*) The amount represents to the extent of information available.

### STATEMENT NO.5 - LOANS AND ADVANCES BY STATE GOVERNMENT

There are standing instructions from the Government that the information about overdue amounts as on 31 March, every year together with steps taken for the recovery of arrears etc., in respect of the Loans for which detailed accounts are maintained by Departmental officers should be sent by the Heads of Departments to the Accountant General, by the 30th June every year for the previous financial year. Information about the overdue amounts as on 31 March, 2007 has not, however been received from any of the offices so far(August, 2007).

47

Government of Andhra Pradesh have been giving guarantees to Statutory Corporations, Government Companies, Co-operative Institutions and also to local bodies for the due discharge of certain liabilities like loan, repayment of share capital etc., of those bodies.

These guarantees constitute Contingent liabilities of the Consolidated Fund of the State.

Under Article 293(1) of the Constitution of India, the State Government during September, 2003 fixed an explicit ceiling on giving guarantees upon the security of the Consolidated Fund of the State, as follows:

"The total outstanding Government guarantees as on 1st day of April of any year shall not exceed 90% of Revenue Receipts of the second preceding year as they stood in the books of the Accountant General of Andhra Pradesh".

The total amount of guarantees as on 31st March, 2007 was Rs2,91,60,38.94 lakh against which sums outstanding on that date were Rs1,80,18,32.02 lakh towards principal and Rs8,64,44.48 lakh towards interest, totalling Rs1,88,82,76.50 lakh which works out to 54.18% of Rs3,48,51,19.19 lakh (Revenue Receipts of 2005-2006) as seen from the summary given below:

Name of the Category of Institution	Maximum amount guaranteed	outst	aranteed and anding a 31-03-2007	
	(Principal onl	<u> </u>	(Interest)	
(1)	(2)	(3)	(4)	
	(In Lakhs of Rupees)			
1 Statutory Corporations and Boards	16,00,01.98	9,75,14.52		
2 Government Companies	2,45,59,72.00	1,46,29,98.69	7,61,18.97	
3 Other Joint Stock Companies	75,28.00	8,36.00		
4 Co-operative Banks and Societies	28,81,53.46	23,66,41.77	31,58.80	
5 Other Institutions	43,83.50	38,41.04	71,66.71	
TOTAL	2,91,60,38.94	1,80,18,32.02	8,64,44.48	

**NOTE:** The details of amounts outstanding as on 31st March, 2007, have not been intimated by the Government in respect guarantees given to a few institutions in respect of which the figures as appearing in Finance Accounts 2005-06 have been exhibited.

The particulars of the guarantees are given below:

Public or other body for which guarantee has been given and brief nature of		Maximum amount guaranteed	Sums guaran outstan as on 3	
	guarantee	(Principal only)	(Principal)	(Interest)
	(1)	(2)	(3)	(4)
, ,	STATUTORY CORPORATIONS AND BOARDS — (4)*  A.P. State Financial Corporation Guarantees given for repayment of principal and payment of interest in respect of adhoc bonds issued to the Reserve Bank of India by the Corporation and to swap the high cost SLR Bonds	8,13,61.50(a)	(In Lakhs of 3,48,62.33	Rupees) 
ii)	A.P. Khadi and Village Industries Board Guarantees given to the Khadi and Village Industries Commission, Bombay for assistance to economically weaker sections and institutions.	93,63.84	43,22.55	
iii)	Hyderabad Metropolitan Water Supply & Sewerage Board.	6,34,00.00	5,24,53.00	
iv)	A.P. State Road Transport Corporation	58,76.64	58,76.64	
	T OT A L	16,00,01.98	9,75,14.52	•••
(2) i)	GOVERNMENT COMPANIES — (16)* Singareni Collieries Company Limited	66,35.93(b)		6,63,33.81
ii)	A.P.Forest Development Corporation Limited	50,00.00(c)	50,00.00	
iii)	A.P. State Irrigation Development Corporation Limited	1,11,07.00	1,94.00	
iv)	A.P. State Housing Corporation Limited	38,50,98.03	17,12,95.81	

^(*) Figure in brackets indicate the number of institutions.

⁽a) Includes guarantee sanctioned by the State Government for SIDBI Term loan of Rs7500 lakh

⁽b) An amount of Rs 66,35.93 lakh outstanding as on 31st March, 2005 in respect of loans guaranteed by the Government has been adopted as the maximum amount of loan guaranteed in respect of Singareni Collieries, Kothagudem, as the maximum amount has not been specified stating it varies from time to time depending on Plan Finances.

⁽c) State Government has raised a loan of Rs50,00,00,000/- from Indian Bank through AP Forest Development Corporation for swapping of high cost debt drawn by the Government of AP under RIDF Scheme from NABARD.

	Public or other body for which guarantee as been given and brief nature of guarantee	Maximum amount guaranteed (Principal only	outsta as on 3	Sums guaranteed and outstanding as on 31-03-2007 (Principal) (Interest)		
	(1)	(2)	(3)	(4)		
	. ,		(In Lakhs of			
				•		
v)	AP Beverages Corporation Limited	1,00,00.00	56,92.00			
vi)	AP State Police Housing Corporation Limited	83,20.00	5,70.00	1,37.00		
vii)	AP Industrial Development Corporation Limited	30,00.00	30,00.00			
viii)	AP Health & Medical Housing & Infrastructure Development Corporation	4,55,25.00	1,97,86.00			
ix)	AP Urban Finance and Infrastructure Development Corporation Limited	7,00,00.00	5,61,62.77			
x)	Nizam Sugars Limited	6,89.04	31.11	23.74		
xi)	Republic Forge Company Limited	1,00.00	1,00.00	53.42		
xii)	AP Industrial Infrastructure Corporation, Limited	4,20,05.00	3,92,75.00	95,57.00		
xiii)	AP TRANSCO Guarantees given for the loans taken for meeting the expenditure on capital works and transmission lines	98,88,19.00	41,59,24.00			
xiv)	AP GENCO Guarantees given for the loans taken for meeting the expenditure on Working Capital, generation of power and T & D Scheme Swapping of BHEL supplier Credit, Master Trust Pension and GPF and for Swapping of APSEB Vidyut Bonds	87,76,65.00	74,39,61.00			
xv)	AP State Minorities Finance Corporation Ltd.	20,00.00	20,00.00			
xvi)	Other Industries - (Industries Department)	8.00	7.00	14.00		
	TOTAL	2,45,59,72.00	1,46,29,98.69	7,61,18.97		

Public or other body for which guarantee has been given and brief nature of	Maximum amount guaranteed	Sums guaranteed and outstanding as on 31-03-2007	
guarantee	(Principal only)	(Principal)	(Interest)
(1)	(2)	(3)	(4)
		(In Lakhs of	Rupees)
(3) Other Joint Stock Companies - (1)*			
Godavari Fertilisers and Chemicals Limited	75,28.00	8,36.00	••••
TOTAL	75,28.00	8,36.00	••••
<ul> <li>(4) Co-operative Banks and Societies - (a)</li> <li>(i) Co-operative Banks (b)</li> <li>(a). Andhra Pradesh State Co-operative Bank Ltd Guarantee for the repayment of loans obtained from National Bank for Agricultural and Rura Development and repayment of principal and payment of Interest for the floatation of</li> </ul>	d d	18,76,33.00	
ordinary and special development debentures.  (ii) Co-operative Societies -  (a) Co-operative Sugar Factories - (10)*  Guarantee for repayment of loans taken by the factories for modernisation/expansion of Sugar Factories, cane prices payments, working capital including pledge loans	67,64.02	38,69.38	10,17.77
(b) Co-operative Spinning and Weaving Mills-(12)	*(c),(d)		

(b) Co-operative Spinning and Weaving Mills-(12)*(c),(d) Guarantee for repayment of loans raised by the Mills from Industrial Development Bank of India, Bombay, Industrial Credit and Investment Corporation, Bombay, National Co-operative

- (a) Co-operative Societies and Local Bodies are exempted from paying guarantee commission w.e.f. 17th September, 1976.
- (b) Government decided not to charge guarantee commission for short term and medium term borrowings from the Reserve Bank of India for the Co-operative Central Bank Debentures to be floated by A.P. Central Co-operative Agricultural Development Bank Limited for Interim Accommodation which A.P.Central Cooperative Agricultural Development Bank Limited may obtain from the A.P.State Co-operative Bank Limited, Hyderabad or Commercial Banks.
- (c) In respect of Sathavahana Cotton Growers Co-operative Spinning Mills Limited, Sattenapalli, the I.D.B.I's suit in Bombay High Court for recovery of the dues involving Government guarantee is pending.
- (d) All the mills and their properties are now under the control of Public Enterprises Department.

	Public or other body for which guarantee as been given and brief nature of guarantee	Maximum amount guaranteed (Principal only)	Sums guaran outstand as on 31- (Principal)	ling
	(1)	(2)	(3)	(4)
	Development Corporation, A.P. State Financial Corporation, Hyderabad, National Bank for Agricultural and Rural Development, Housing and Urban Development Corporation, New Delhi and other Commercial Banks for Block Capital Loan for purchase of machinery, for modernisation programme, for modernisation cum-rehabilitation purpose, for expansion programme, for setting up the mills under participation certificate scheme, for term loans to enable the mills to import machinery from Japan on deferred payment, towards working capital, cash credit limit for production activities to "Primary Public Weavers Co-operative Societies" and for marketing activity to APCO, providing housing facility to the Handloom Weavers' Cooperative Societies and for purchase of powerlooms		(In Lakhs of R	
(c)	Andhra Pradesh Federation of Sericulturists and Silk Weavers Co-operative Societies Limited, Hyderabad. Guarantee given by the Government of Andhra Pradesh for construction of work shed-cumhouses for weavers, members of the Silk Weavers Co-operative Societies, to extend working capital to the Silk Reelers under National Sericulture Project and to provide margin money assistance to private Silk Reelers under National Sericulture Project.	80.00	80.00	41.59
(d)	Andhra Pradesh Dairy Development Co-operative Federation Limited, Hyderabad.	74,97.00	22,76.39	7,96.18
(e)	Andhra Pradesh Scheduled Castes Co-operative	1 27 05 00	1.05.00.00	

1,27,05.00

1,05,88.00

Finance Corporation Limited, Hyderabad

Public or other body for which guarantee has been given and brief nature of guarantee		Maximum amount guaranteed (Principal only)	Sums guaranteed and outstanding as on 31-03-2007 (Principal) (Interest)		
	(1)	(2)	(3)	(4)	
	\ <u>-</u> /	<u> </u>	(In Lakhs of		
(f)	Andhra Pradesh Scheduled Tribes Co-operative Finance Corporation Limited, Hyderabad	25,00.00	20,98.00	1.26	
(g)	A.P.BC Co-operative Finance Corporation Limited	1,10,00.00	1,10,00.00		
(h)	A.P. Geeta Parisramika Sahakara Arthika Samkshema Samstha	10,13.00	8,84.00	52.00	
(i)	A.P. Co-operative Oil Seeds Growers Federation Limited	51,70.70	31,36.17	4,97.10	
(j)	A.P. Vikalangula Co-operative Corporation	10,00.00	74.51	8.03	
(k)	The A.P. Sahakara Vigyana Samithi Limited	33.56	25.90	28.69	
(1)	Rural Electrical Co-operatives	1,66.30	1,66.30	59.96	
(m)	Other Co-operatives	28.79	27.91	19.13	
(n)	APCO	90,00.00	65,88.00	5,58.00	
(o)	APGCC	10,00.00	80,00.00		
	TOTAL	28,81,53.46	23,66,41.77	31,58.80	
5.	Other Institutions - (2)*				
i)	VGT Urban Development Authority	1,75.00	96.00		
ii)	Commissioner of Handloom and Textiles	42,08.50	37,45.04	71,66.71	
	TOTAL	43,83.50	38,41.04	71,66.71	

^(*) Figure in brackets indicate the number of institutions.

In consideration of the guarantees given by the Government of Andhra Pradesh, the institutions in some cases are required to pay guarantee commission.

(a) The commission booked under MH 0075-00-108-SH(01) as guarantee commission is Rs26,60,58,050/-. The details of the commission received are as given below:

	TOTAL	Rs.	26,60,58,050
5).	Co-operative Sugar factories	Rs.	1,01,00,000
	A.P. State Minorities Corporation Limited	Rs.	36,00,000
3).	A.P. TRANSCO (including DISCOMS)	Rs.	7,68,58,050
2).	A.P.S.W.R.E.I. Society	Rs.	3,95,00,000
1).	A.P.State Housing Corporation Limited, Hyderabad	Rs.	13,60,00,000

(b) The information pertaining to the amount of guarantee commission due for recovery as on 31st March 2007 is awaited from few Institutions.

<u>Note:</u>Some Institutions the details of which were available in the Statements of earlier years do not find a place in this Statement. No information for the omitted institutions was received or could be obtained from the Annexure to Budget for 2006-2007. Therefore, they have been omitted in this year's Statement.

The maximum amount guaranteed has not been taken into account, wherever the amount of guarantee outstanding as on date is shown as **NIL**.

54

#### STATEMENT NO.7 CASH BALANCES AND INVESTMENT OF CASH BALANCES

		On 1st April, 2006	On 31st March, 2007
		(In Lakh	s of Rupees)
(a)	General Cash Balances:		
1.	Cash in Treasuries	0.04	
2.	Deposits with Reserve Bank	(-)94,43.58	(-)287,60.58(*)
3.	Deposits with other banks	1,34.39	1,34.39
4.	Remittances in Transit	4,18.99	5,42.40
	Total	(-)88,90.16	(-)280,83.79(A)
5.	Investments held in Cash Balance Investment Account (Major Head 8673)	2071,74.83	3409,19.15
	Total (a)	1982,84.67	3128,35.36
(b)	Other Cash Balances and Investments-		
1.	8671 Departmental Balances-Civil-Cash with Departmental Officers,viz., Public Works Officers,Forest Officers,General Managers of Commercial Concerns and Pension Payment Officer (Motigally)		91.64
2.	8672 Permanent Cash Imprest-Civil-Permane Advances with Departmental Officers for Contingent Expenditure	nt 1,35.66	1,35.86
3.	Investments out of Earmarked Funds	1422,40.99	1775,72.33
	Total (b)	1424,76.18	1777,99.83
	Total $(a) + (b)$	3407,60.85	4906,35.19

^(*) There was a net difference of **Rs 113,05.76 lakh** (Credit) between the figures reflected in the accounts (**Rs 287,60.58 lakh** (Credit)) and that intimated by the Reserve Bank of India (**Rs 174,54.82 lakh** (Debit)) regarding Deposits with Reserve Bank included in the Cash Balance. After the closing of June, 2007 accounts, the net difference of 2006-2007 to be reconciled is **Rs 17,09.90 lakh** (Debit).

(レしひ)	it).			
		Debit	Credit	Net
			(In Lakhs of Rupees)	
i)	Difference as on 31st March,2007	49,07.42	162,13.18	113,05.76Cr
ii) iii)	Cleared in the accounts upto June, 2007 Difference after the closing of	26,88.25	146,09.99	119,21.74Cr
ш)	June, 2007 accounts	22,19.17	16,03.19	6,15.98Dr

⁽A)(i) A debit of Rs121,80.49 lakh pertains to 8.5% Tax Free Special Bonds (Power Bonds) was adjusted erroneously in advance to AP Government in 2006-07 instead of 2007-08 by RBI, Nagpur on 30.03.2007

⁽ii) Negative closing balance is mainly due to investments by the Government in short term treasury bills (net debit balance of Rs3409,19.15 lakh) after fulfilling all commitments of the Government as on 31.03.2007 without resorting to ways and means advance and overdraft.

#### **EXPLANATORY NOTES**

Under an agreement with Reserve Bank of India, the Government of Andhra Pradesh has to maintain with the Bank a minimum of Rs3.32 crore on all the days. The Bank informs the Government, by E-mail/Fax, its daily balance with it at the close of each working day. If this balance falls below the agreed minimum, the deficiency is covered by rediscounting treasury bills or by resorting to Ways and Means Advances from the Bank.

. If the cash balance falls below the stipulated minimum, State Government has to avail Special Ways and Means Advances and Normal Ways and Means Advances which attract payment of interest to the Bank. If the Cash Balance is fully rundown and expenditure exceeds the available cash balance, Overdrafts are given by the Bank which automatically cover the minus balances.

During the year 2006-2007, the State Government was able to maintain the minimum balance on each day of the year i.e., all the 365 days. As such, there was no necessity for the State Government to resort to Ways & Means Advance and Overdraft from Reserve Bank of India, Nagpur.

- 1. The extent of transactions under Government of India Treasury Bills is stated in paragraph 6 below.
- 2. The cash balance represents the combined balances of Consolidated Fund, Contingency Fund and Public Account.
- 3. The balance against "Deposits with Reserve Bank" shown in Government Account represents the balance after taking into account adjustments pertaining to 2006-2007 advised to the Bank in the subsequent financial year upto 16th April.
- 4. The balance of Rs 1,34.39 lakh shown against "Deposits with Other Banks" represents the deposits with Westminster Bank,London(deposits made by the former Government of Nizam State). In view of the verdict of the House of Lords, the United Kingdom, in an appeal suit, the balance remains frozen with the Bank for the time being and is therefore not available to the State Government.
- 5. The transaction under the head "Remittance in Transit" represent remittances between treasuries and currency chests remained unadjusted as on 31st March, 2007.
- 6. The following is an analysis of investments held in Cash Balance Investment Account:-

	Opening Balance on 1st April, 2006	Purchases during 2006-2007	Sales during 2006-2007	Closing balance on 31st March, 2007	Interest realised during the year
Short-term investments- Government of India Treasury Bills	2071,74.83	36459,96.24	(In 37797,40.56	Lakhs of Rupee 3409,19.15	57,35.06
Total	2071,74.83	36459,96.24	37797,40.56	3409,19.15	57,35.06

7. The details of investments out of earmarked funds are given in the Statement No.19. Securities of the face value of Rs 76.98 lakh were transferred to (i) a Government Company, the Hyderabad Chemicals and Fertilizers Limited, Hyderabad (now a subsidiary of Andhra Pradesh State Agro-Industries Corporation, Hyderabad (Rs 7.44 lakh)) and (ii) a Joint Stock Company - The Azamjahi Mills, Hyderabad (Rs 69.54 lakh) in 1969 (since taken over by the National Textile Corporation Limited) under the Sick Textile Undertakings (Nationalisation Act, 1974) to enable them to raise funds on the strength of these Securities. Government initiated legal proceedings for return of Securities against the Central Bank of India, with whom the Azamjahi Mills had pledged them. Further developments are awaited.

57

### STATEMENT NO. 8 - SUMMARY OF BALANCES UNDER CONSOLIDATED FUND, CONTINGENCY FUND AND PUBLIC ACCOUNT

The following is a summary of balances as on 31.03.2007

Debit Balance	Sector of the General Account	Name of the Account	Credit Balance
(1)	(2)	(3)	(4)
(In Thousands of Rupees)		(In The	usands of Rupees)
		CONSOLIDATED FUND-	
7,38,15,63,96	A to D,G,H &		
,,,,,,,,,,,,,,,,,,,,,,,,,,,,,,,,,,,,,,,	Part of L	Government Account	
	Е	Public Debt	4,52,55,95,05
1,06,48,15,60	F	Loans and Advances	
		Contingency Fund-	
•••		Contingency Fund	49,64,27
		PUBLIC ACCOUNT-	
	I	Small Savings, Provident	
•••		Funds, etc.	3,01,65,45,08
	J	Reserve Funds -	
		a) Reserve Funds bearing intere	st 37,56,81
		b) Reserve Funds not bearing in	terest-
		i) Gross	22,59,35,79
17,75,72,33		ii) Investments	•••
	K	Deposits and Advances -	
•••		a)Deposits bearing interest	46,40,23,03
		b)Deposits not bearing interest	60,39,35,68
13,18,58		c)Advances	•••
	L	Suspense and Miscellaneous -	
34,09,19,15		Investments	
		Other items(Net)	69,35,47
	M	Remittances	8,64,14,65
(-)2,80,83,79@	N	Cash Balance (Closing)	
8,93,81,05,83	Total		8,93,81,05,83

### **EXPLANATORY NOTES**

- 1. The significance of the head "Government Account" is explained in note 3 below. The other headings in the summary take into account the balances under all account heads in Government books where Government has a liability to repay the money received or has a claim to recover the amounts paid and also heads of account opened in the books for adjustment of Remittance transactions. It must be understood that these balances cannot be regarded as a complete record of the financial position of the Government of Andhra Pradesh, as these do not take into account all the physical assets of the State, such as Lands, Buildings, Communications etc., nor any accrued dues or outstanding liabilities which are not brought to account under the Cash basis of accounting followed by the Government.
- 2. A Summary of receipts, disbursements and balances under heads of account relating to Debt, Contingency Fund and Public Account is given in Statement No.16.

[@] Please see foot note (A) at page no.55 of Statement No.7

In a number of cases, there are unreconciled differences between the closing balances shown in Statements No.16 and 18 and those shown in separate registers or other records maintained in the Accounts Office/Departmental offices for the purpose. Steps are being taken to settle the discrepancies as soon as possible. In many cases the full details and documents required for the purpose are awaited from the Department/Treasury Officers. Some of the differences are shown below:

Head of Account		Earliest year to which the difference relates	Amount of difference
	(1)	(2)	(3)
		(In	Thousands of Rupees)
6210	Loans for Medical & Public Health.	2006-07	12,00,56
6215	Loans for Water Supply and Sanitation	1992-93	(-)27,85
6216	Loans for Housing	1992-93	(-)58,70,83
6217	Loans for Urban Development.	1996-97	8,91,77
6401	Loans for Crop Husbandry	1991-92	(-)5,14,78
6402	Loans for Soil & Water Conservation	1992-93	(-)10,00
6403	Loans for Animal Husbandry	1992-93	(-)83,59
6405	Loans for Fisheries	1992-93	(-)1,97,33
6425	Loans for Co-operation	1992-93	5,92,21
6435	Loans for Agricultural Programmes	1992-93	(-)10,00,00
6801	Loans for Power Projects	2005-06	(-)23,66,11
6875	Loans for Other Industries	2006-07	2,66,50

The balances are communicated to Departmental Officers every year for verification and acceptance thereof. In a large number of cases, such acceptances have not been received. Some instances, where verification and acceptance of balance for large amounts have been delayed are given in Appendix-II to this compilation. In many cases the delay extends over several years.

3. **Government Account:** Under the system of book keeping followed in the Government Account the amounts booked under Revenue and Capital heads and other transactions of Government the balances of which are not carried forward from year to year in the accounts, are closed to a single head, **Government Account.** The balance under this head represents the cumulative result of all such transactions, so that after adding thereto the balances under the heads of account relating to Debt, Contingency Fund and Public Account, the closing balance at the end of the year may be worked out and proved. The Government Account 2006-07 given below shows how the net amount at the end of the year has been arrived at.

Debit	Details	Credit
(In Thousands of Rupees)		(In Thousands of Rupees)
	A. Balance at the Debit of Government	
6,86,08,04,32	Account on 1st April,2006	
	B. Receipt Heads(Revenue Account)	4,42,45,47,40 (X)
	C Receipt Heads (Capital Account)	18,89,32,13(*)
4,14,38,39,83 ^(Z)	D. Expenditure Heads(Revenue Account)	
99,03,99,61	E. Expenditure Heads(Capital Account)	
	F. Miscellaneous	27
	G. Balance at the Debit of Government	
	Account on 31st March,2007	7,38,15,63,96
11,99,50,43,76	Total	11,99,50,43,76

⁽X) Please refer footnote(\$) at Page No.74 of Statement No.11.

^(*) Represents sale proceeds of Land and Property, incorrectly classified under Capital Receipts instead of under Revenue Receipts. Also refer Para 6 of "Introductory" at Page 4.

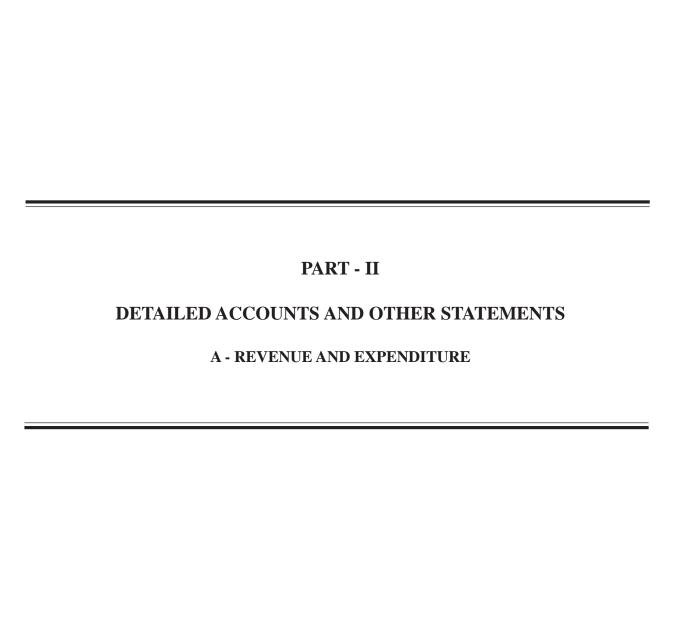
⁽Z) Please refer footnote(*) at Page No.99 of Statement No.12.

Adjustments consequent on the reorganisation of States:

Consequent on the formation of Andhra State under the Andhra State Act,1953 and of the Andhra Pradesh State under the States Reorganisation Act,1956 read with the Andhra Pradesh and Madras (Alteration of Boundaries) Act,1959, the balance under Debt,Deposit and Remittances heads were corrected Proforma. The proforma corrections are provisional pending final determination.

Consequent on the formation of Andhra Pradesh State Electricity Board in April, 1959 and the Andhra Pradesh State Road Transport Corporation in 1958 such portion of balance under Debt, Deposit and Remittance heads as relate to the purpose of the Board/Corporation are to be dropped from Government Accounts. Final allocation of the balances has not been made except for a few items. Pending such allocation the balances relating to the Board/Corporation remain included against the relevant heads in Statement No.16. On reorganisation, the Andhra Pradesh State Electricity Board has been split into two Government Companies viz., Transmission Corporation of Andhra Pradesh Limited and Andhra Pradesh Generation Corporation Limited. Details of transfer of Assets and Liabilities are awaited.

60



## EXPENDITURE FOR THE YEAR 2006-2007 REVENUE/TOTAL EXPENDITURE

Heads	Amount in	Percentage	Percentage
	lakhs of	of total	of total
	Rupees	Revenue	Expenditure
1	2	3	4

### **EXPENDITURE-**

## STATEMENT NO. 9 - STATEMENT OF REVENUE AND EXPRESSED AS A PERCENTAGE OF TOTAL

	Heads	Amount in lakhs of Rupees	Percentage of total Revenue	Percentage of total Expenditure
	1	2	3	4
REV	ENUE-			
<b>A.</b>	TAX REVENUE -			
(a)	Taxes on Income and Expenditure-	27 (7 11 00	6.25	( (0
	Corporation Tax	27,67,11.00	6.25 3.80	6.68
	Taxes on Income Other than Corporation Tax Other Taxes on Income and Expenditure	16,80,33.00 3,11,74.66	0.71	4.05 0.75
	Total (a)	47,59,18.66	10.76	11.48
(b)	Taxes on Property and Capital Transactions -			
(0)	Land Revenue	1,13,50.27	0.26	0.27
	Stamps and Registration Fees	28,65,38.48	6.47	6.92
	Taxes on Wealth	3,48.00	0.01	0.01
	Taxes on Immovable property other than	3,10.00	0.01	0.01
	Agricultural Land	25,52.12	0.06	0.06
	Total (b)	30,07,88.87	6.80	7.26
(c)	Taxes on Commodities and Services -			
	Customs	17,29,26.00	3.91	4.17
	Union Excise Duties	18,36,23.00	4.15	4.43
	State Excise	34,36,62.75	7.77	8.29
	Taxes on Sales, Trade etc.,	1,54,67,07.96	34.96	37.33
	Taxes on Vehicles	13,64,73.59	3.08	3.29
	Taxes on Goods and Passengers	41,25.08	0.09	0.10
	Taxes and Duties on Electricity	1,51,04.97	0.34	0.37
	Service Tax	8,50,60.00	1.92	2.05
	Other Taxes and Duties on Commodities and Services	1,48,29.30	0.34	0.36
	Total (c)	2,50,25,12.65	56.56	60.39
	Total (c)		30.30	00.39
	TOTAL - A. TAX REVENUE	3,27,92,20.18	74.12	79.13
В.	NON-TAX REVENUE -			
	Interest Receipts, Dividends and Profits	22,78,57.26	5.15	5.50

## EXPENDITURE FOR THE YEAR 2006-2007 REVENUE/TOTAL EXPENDITURE

	Heads	Amount in lakhs of Rupees	Percentage of total Revenue	Percentage of total Expenditure
	1	2	3	4
EVD	ENDITIDE			
	ENDITURE- ENERAL SERVICES -			
(a)	Organs of State	3,60,64.45	0.81	0.87
(b)	Fiscal Services -	3,00,04.43	0.01	0.07
(ii)	Collection of Taxes on Property and Capital			
(11)	Transactions -			
	Land Revenue	51,15.22	0.12	0.12
	Stamps and Registration	70,48.37	0.12	0.17
	Stamps and registration	70,40.37	0.10	0.17
	Total (ii)	1,21,63.59	0.28	0.29
(iii)	Collection of Taxes on Commodities and Services -			
,	State Excise	1,70,49.60	0.38	0.41
	Taxes on Sales, Trade etc.,	1,66,20.92	0.38	0.40
	Taxes on Vehicles	55,43.34	0.12	0.13
	Other Taxes and Duties on Commodities			
	and Services	3,46.81	0.01	0.01
	Total (iii)	3,95,60.67	0.89	0.95
(iv)	Other Fiscal Services	89,17.29	0.20	0.22
	Total (b)	6,06,41.55	1.37	1.46
(c)	Interest Payments and Servicing of Debt	74,93,78.12	16.94	18.09
(d)	Administrative Services	27,02,21.35	6.11	6.52
` '	Pensions and Miscellaneous General Services	41,50,92.12	9.38	10.02
(-)				
	TOTAL - A. GENERAL SERVICES	1,53,13,97.59	34.61	36.96
В.	SOCIAL SERVICES -			
(a)	Education, Sports, Art and Culture	60,35,61.62	13.64	14.57
(b)	Health and Family Welfare	18,53,92.62	4.19	4.47
(c)	Water Supply, Sanitation, Housing and		<u>-</u>	
	Urban Development	26,37,41.10	5.96	6.37
(d)	Information and Broadcasting	71,44.35	0.16	0.17
(e)	Welfare of S.Cs, S.Ts and other Backward Classes	18,70,95.80	4.23	4.52
(f)	Labour and Labour Welfare	92,55.79	0.21	0.22
(g)	Social Welfare and Nutrition	27,89,75.73	6.31	6.73
(h)	Other Social Services	17,65.73	0.04	0.04
	TOTAL - B. SOCIAL SERVICES	1,53,69,32.74	34.74	37.09

## STATEMENT NO. 9 - STATEMENT OF REVENUE AND EXPRESSED AS A PERCENTAGE OF TOTAL

	Heads	Amount in lakhs of Rupees	Percentage of total Revenue	Percentage of total Expenditure
	1	2	3	4
REV	ENUE-			
(c)	Other Non-Tax Revenue			
(i)	General Services -			
	Administrative Services	1,55,17.02	0.35	0.38
	Pensions and Miscellaneous General Services	18,81,83.19	4.25	4.54
	Total (i)	20,37,00.21	4.60	4.92
(ii)	Social Services	2,49,42.85	0.56	0.60
(iii)	Economic Services -			
(a)	Agriculture and Allied Services	1,21,18.22	0.28	0.29
(b)	Rural Development	2,33,37.44	0.53	0.56
(d)	Irrigation and Flood Control	70,42.81	0.16	0.17
(e)	Energy	22,11.37	0.05	0.05
(f)	Industry and Minerals	13,24,17.38	2.99	3.20
(g)	Transport	61,62.31	0.14	0.15
(h)	Science, Technology and Environment	•••	•••	•••
(j)	General Economic Services	89,93.47	0.20	0.22
	Total (iii)	19,22,83.00	4.35	4.64
	Total (c) Other Non-Tax Revenue	42,09,26.06	9.51	10.16
	TOTAL - B. NON-TAX REVENUE	64,87,83.32	14.66	15.66
C.	GRANTS-IN-AID AND CONTRIBUTIONS	49,65,43.90	11.22	11.98
	GRAND TOTAL - REVENUE	4,42,45,47.40	1,00.00	1,06.77

## EXPENDITURE FOR THE YEAR 2006-2007 REVENUE/TOTAL EXPENDITURE

Heads	Amount in lakhs of Rupees	Percentage of total Revenue	Percentage of total Expenditure
EXPENDITURE-		3	4
C. ECONOMIC SERVICES -			
(a) Agriculture and Allied Activities	14,38,12.18	3.25	3.47
(b) Rural Development	24,45,95.48	5.53	5.90
(d) Irrigation and Flood Control	31,76,55.51	7.18	7.66
(e) Energy	16,01,11.72	3.62	3.86
(f) Industry and Minerals	2,32,10.50	0.53	0.56
(g) Transport	11,34,24.98	2.56	2.74
(i) Science, Technology and Environment	7,23.03	0.02	0.02
(j) General Economic Services	4,74,93.41	1.07	1.15
TOTAL - C . ECONOMIC SERVICES	1,05,10,26.81	23.76	25.36
D. GRANTS-IN-AID AND CONTRIBUTIONS	2,44,82.69	0.55	0.59
GRAND TOTAL - EXPENDITURE ON REVENUE ACCOUNT	4,14,38,39.83	93.66	1,00.00

## S T A T E M E N T NO. 10 - STATEMENT SHOWING THE DISTRIBUTION BETWEEN CHARGED AND VOTED EXPENDITURE

	Actuals for 2006-2007		
	Charged	Voted	Total
		(In Thousands of Rupees)	
Expenditure Heads - Revenue Account	73,58,43,66	3,40,79,96,17	4,14,38,39,83
Expenditure Heads - Capital Account	80,41,48	98,23,58,13	99,03,99,61
Disbursements under Public Debt and Loans and Advances	42,52,71,62	9,06,69,48	(*) 51,59,41,10
Total	1,16,91,56,76	4,48,10,23,78	5,65,01,80,54

### (*) The figure has been arrived at as follows -

### E. Public Debt -

	Other Loans  — Total	42,52,71,62	8,33,00,72 9,06,69,48	8,33,00,72 51,59,41,10
	Loans to Government Servants etc.		73,68,76	73,68,76
F.	Loans and Advances -	,,,		,, -,,,
6004	Loans and Advances from the Central Government	11,90,19,05		11,90,19,05
6003	Internal Debt of the State Government	30,62,52,57		30,62,52,57

### STATEMENT NO.11 - DETAILED ACCOUNT OF REVENUE RECEIPTS AND CAPITAL RECEIPTS **BYMINOR HEADS**

HEAD	S	Ac	etuals for 2006-2007
		( In	Thousands of Rupees)
PART I	CONSOLIDATED FUND-		
	Receipt Heads (Revenue Account)-		
A	Tax Revenue- (*)		
(a)	Taxes on Income and Expenditure-		
0020	Corporation Tax-		11 00
901	Share of net proceeds assigned to States		27,67,11,00
	Tot	tal, 0020	27,67,11,00
0021	Taxes on Income other than Corporation Tax-		
901	Share of net proceeds assigned to States		16,80,33,00
	Tot	tal, 0021	16,80,33,00
0028	Other Taxes on Income and Expenditure-	tai, 0021	10,00,55,00
107	Taxes on Professions, Trades, Callings		
107	and Employment		3,12,20,66
901	Share of net proceeds assigned to States		(-)46,00(#)
701	Share of het proceeds assigned to States		
	Tot	tal, 0028	3,11,74,66
	Total, (a) Taxes on Income and Exp	enditure	47,59,18,66
(b)	Taxes on Property and Capital Transactions-		
0029	Land Revenue-		
101	Land Revenue/Tax		1,00,74,38
103	Rates and Cesses on Land		(-)43,97(\$)
104	Receipts from Management of ex-Zamindari Estates	3	44
106	Receipts on account of Survey and		
	Settlement Operations		1,07,50
107	Sale proceeds of Waste Lands and		
	redemption of Land Tax		4,01,39
800	Other Receipts		8,10,53
	Tot	tal, 0029	1,13,50,27
0030	Stamps and Registration Fees -		
01	Stamps-Judicial-		
101	Court Fees realised in stamps		40,99
102	Sale of Stamps		68,98,46
800	Other Receipts		13,30
		Total, 01	69,52,75

^(*) (#) Under this sector, the figures shown are net after taking into account the refunds.

Minus figure is due to adjustments made as per Department of Economic Affairs, Ministry of Finance (Government of India) Order (Final Payment sanction no.25 dated 22.03.2007).

Reasons for minus figure not intimated by the Department. (\$)

HEAD	os .	A	ctuals for 2006-2007
PART I	CONSOLIDATED FUND-(Contd.)	( In	n Thousands of Rupees
1711(1 1	Receipt Heads (Revenue Account)-(Contd.)		
A	Tax Revenue-(Contd.)		
(b)	Taxes on Property and Capital Transactions-(Co	oncld.)	
0030	Stamps and Registration Fees-(Concld.)		
02	Stamps-Non-Judicial -		
102	Sale of Stamps		2,95,38,61
103	Duty on Impressing of Documents		26,68,30,84
800	Other Receipts		3,70,84
901	Deduct-Payments to Local bodies of net proceed	eds	
	on duty levied by them on transfer of property		(-)4,55,06,52
		Total, 02	25,12,33,77
03	Registration Fees -		
104	Fees for registering documents		2,28,21,66
800	Other Receipts		55,30,30
		Total, 03	2,83,51,96
		Total, 0030	28,65,38,48
0032	Taxes on Wealth-		2.49.00
901	Share of net proceeds assigned to States	Total 0022	3,48,00
		Total. 0032	3,48,00
0035	Taxes on Immovable property other than Agricultural Land -		
101	Ordinary Collections		25,52,12
		Total, 0035	25,52,12
	Total, (b) Taxes on Property and Capital	Transactions	30,07,88,87
(c)	Taxes on Commodities and Services		
0037	Customs-		
901	Share of net proceeds assigned to States		17,29,26,00
		Total, 0037	17,29,26,00
0038	Union Excise Duties		
02	Duties assigned to States		
901	Share of net proceeds assigned to States		18,36,23,00
		Total, 0038	18,36,23,00

HEADS		<b>Actuals for 2006-2007</b>	
		( In	Thousands of Rupees)
PART I	CONSOLIDATED FUND-(Contd.)		
	Receipt Heads (Revenue Account)-(Contd.)		
A	Tax Revenue-(Contd.)		
(c)	Taxes on Commodities and Services - (Contd.)		
0039	State Excise -		
101	Country Spirits		1,18,49
102	Country fermented Liquors		26,04,49
103	Malt Liquor		1,32,41,00
105	Foreign Liquors and Spirits		32,07,37,00
106	Commercial and denatured spirits and		
	medicated wines		5,73,59
107	Medicinal and toilet preparations		
	containing alcohol, opium etc.		12,70,81
108	Opium, Hemp and other drugs		1
150	Fines and confiscations		1,43,10
800	Other Receipts		49,74,26
		Total, 0039	34,36,62,75
0040 101	Taxes on Sales, Trade etc Receipts under Central Sales Tax Act		12,44,40,93
101	Receipts under State Sales Tax Act		1,41,81,82,19
102	Tax on sale of motor spirits and lubricants		17,96
105	Tax on sale of Crude Oil		40,36
105	Tax on purchase of Sugarcane		(-)1,14,09(#)
107	Receipts of Turnover Tax		35,08,20
800	Other Receipts		6,32,41
000	Other Receipts		0,32,41
		Total, 0040	1,54,67,07,96
0041	Taxes on Vehicles -		
101	Receipts under the Indian		
	Motor Vehicles Act		1,74,25,09
102	Receipts under the State Motor Vehicles		-,,,
	Taxation Acts		11,49,53,96
800	Other Receipts		40,94,54
		Total, 0041	13,64,73,59

^(#) Reasons for minus figure not intimated by the Department.

#### STATEMENT NO.11 - DETAILED ACCOUNT OF REVENUE RECEIPTS AND CAPITAL RECEIPTS BY MINOR HEADS

HEADS		<b>Actuals for 2006-2007</b>	
		( In	Thousands of Rupees)
PART I	CONSOLIDATED FUND-(Contd.)		
	Receipt Heads (Revenue Account)-(Contd.)		
A	Tax Revenue-(Concld.)		
(c)	Taxes on Commodities and Services - (Concld.)		
0042 102	Taxes on Goods and Passengers - Tolls on Roads		2.00.09
			2,99,98
106	Tax on entry of goods into Local Areas		38,25,10
		Total, 0042	41,25,08
0043	Taxes and Duties on Electricity -		
101	Taxes on consumption and sale of		
	Electricity		1,47,74,15
102	Fees under the Indian Electricity Rules		3,18,93
103	Fees for the electrical inspection of		-, -,
	cinemas		11,89
		Total, 0043	1,51,04,97
0044	Service Tax -		
901	Share of net proceeds assigned to States		8,50,60,00
		Total, 0044	8,50,60,00
0045	Other Taxes and Duties on Commodities		
101	and Services -		-1
101	Entertainment Tax		64,55,65
102	Betting Tax		31,80,64
105	Luxury Tax		36,51,10
107	Inland Air travel tax		23,83
114	Receipts under the Sugarcane(Regulations,		14.07.02
900	Supply and Purchase Control) Act		14,07,83
800	Other Receipts		1,65,25
901	Share of net proceeds assigned to States		(-)55,00(#)
		Total, 0045	1,48,29,30
	Total, (c) Taxes on Commodities a	and Services	2,50,25,12,65
	Total, A. T	ax Revenue	3,27,92,20,18

^(#) Minus figure is due to adjustments made as per Department of Economic Affairs, Ministry of Finance (Government of India) Order vide Final Payment sanction no.25 dated 22.03.2007.

HEAD	S A	ctuals for 2006-2007
	( In	n Thousands of Rupees)
PART I	CONSOLIDATED FUND-(Contd.)	
	Receipt Heads (Revenue Account)-(Contd.)	
В.	Non-Tax Revenue -	
(b)	Interest Receipts, Dividends and Profits-	
0049	Interest Receipts-	
04	Interest Receipts of State/Union	
	Territory Governments	
103	Interest from Departmental Commercial	
	Undertakings	20,13,91,85 (*)
110	Interest realised on investment of	
	Cash balances	57,35,06
190	Interest from Public Sector and other	
	Undertakings	4,22,08
191	Interest from Local Bodies	2,31
195	Interest from Co-operative Societies	15,62,90
800	Other Receipts	1,40,02,93
	Total, 04	22,31,17,13(*)
	Total, 0049	22,31,17,13(*)
0050	Dividends and Profits -	
101	Dividends from Public Undertakings	47,29,22
200	Dividends from other investments	10,91
	Total, 0050	47,40,13
	Total, (b) Interest Receipts,	
	Dividends and Profits	22,78,57,26
(c)	Other Non-Tax Revenue -	
(i)	General Services -	
0051	Public Service Commission -	
105	State Public Service Commission Examination Fees	72,57
	Total, 0051	72,57

^(*) Includes interest of Rs18,90.84 crore which is of notional in nature arising out of book adjustment from Irrigation Projects.

# STATEMENT NO.11 - DETAILED ACCOUNT OF REVENUE RECEIPTS AND CAPITAL RECEIPTS BY MINOR HEADS

HEADS		<b>Actuals for 2006-2007</b>	
		( In	Thousands of Rupees)
PART I	CONSOLIDATED FUND-(Contd.)		
	Receipt Heads (Revenue Account)-(Contd.)		
В.	Non-Tax Revenue - (Contd.)		
(c)	Other Non-Tax Revenue - (Contd.)		
(i)	General Services - (Contd.)		
0055	Police -		
101	Police supplied to other Governments		5,66,52
102	Police supplied to other parties		31,22,83
103	Fees, Fines and Forfeitures		11,00
104	Receipts under Arms Act		4
105	Receipts of State-Headquarters Police		17,55,46
800	Other Receipts		24,57,07
		Total, 0055	79,12,92
0056	Jails -		
800	Other Receipts		3,17,70
		Total, 0056	3,17,70
0058	Stationery and Printing -		
101	Stationery receipts		1,15
102	Sale of Gazettes etc.		22,26
200	Other Press receipts		6,03
800	Other Receipts		2,04
		Total, 0058	31,48
0059	Public Works -		
80	General -		
011	Rents		2,09,35
102	Hire charges of Machinery		
	and Equipment		27,25
103	Recovery of percentage charges		88
800	Other Receipts		4,71,65
		Total, 80	7,09,13
		Total, 0059	7,09,13

HEADS		Ac	tuals for 2006-2007
		( In	Thousands of Rupees)
PART I	CONSOLIDATED FUND-(Contd.)		
	Receipt Heads (Revenue Account)-(Contd.)		
В.	Non-Tax Revenue - (Contd.)		
(c)	Other Non-Tax Revenue - (Contd.)		
(i)	General Services - (Contd.)		
0070	Other Administrative Services -		
01	Administration of Justice -		
102	Fines and Forfeitures		12,86,76
501	Services and Service Fees		79,83
800	Other Receipts		1,97,32
900	Deduct-Refunds		(-)83,09
		Total, 01	14,80,82
02	Elections -		
101	Sale proceeds of election forms and		
	documents		85
104	Fees, Fines and Forfeitures		2,99
800	Other Receipts		25,39,88
		Total, 02	25,43,72
60	Other Services -		
101	Receipts from the Central Government for		
101	administration of Central Acts and Regulations		87,95
103	Receipts under Explosives Act		51
109	Fire Protection and Control		8,35,55
110	Fees for Government Audit		5,48,09
114	Receipts from Motor Garages etc		2,06
115	Receipts from Guest Houses,		<b>-</b> ,00
110	Government Hostels etc.		1,18,72
116	Passport Fees		2,37,99
117	Visa Fees		1,44,96
800	Other Receipts		4,72,85
		Total, 60	24,48,68
		Total, 0070	64,73,22
			-

#### STATEMENT NO.11 - DETAILED ACCOUNT OF REVENUE RECEIPTS AND CAPITAL RECEIPTS BY MINOR HEADS

HEAD	S	Actuals f	or 2006-2007
PART I	CONSOLIDATED FUND-(Contd.) Receipt Heads (Revenue Account)-(Contd.)	( In Thouse	ands of Rupees)
В.	Non-Tax Revenue - (Contd.)		
(c)	Other Non-Tax Revenue - (Contd.)		
(i)	General Services - (Concld.)		
0071	Contributions and Recoveries towards		
	Pension and Other Retirement Benefits -		
01	Civil -		
101	Subscriptions and Contributions		15,88,04
800	Other Receipts		5,54
	Total, 0	1	15,93,58
	Total, 007	1	15,93,58
0075	Miscellaneous General Services -		
101	Unclaimed Deposits		21,77,14
101	Sale of Land and property		6,17,86,07
108	Guarantee fees		26,60,58
800	Other Receipts		12,01,69,17(\$)
900	Deduct-Refunds		(-)2,03,35
	Total, 007	5	18,65,89,61(\$)
	Total, (i) General Service	es —	20,37,00,21
(ii)	Social Services -		
0202	Education, Sports, Art and Culture -		
01	General Education -		
101	Elementary Education		85,00,90
102	Secondary Education		39,09,28
103	University and Higher Education		5,15,87
104 105	Adult Education Languages Development		2 2,10
600	General		3,56,42
800	Other Receipts		5,56,42 11
	Total, 0	1	1,32,84,70

^(\$) Includes Debt and Interest relief of Rs11,86,31,00 thousand given by Ministry of Finance, Department of Expenditure on repayment of Consolidated loan (Principal - Rs7,06,09,25 thousand and Interest - Rs4,80,21,77 thousand).

HEADS		Actuals for 2006-2007	
D. D. T.	GOVGOV ID ATTER FUND (G. 11)	( In Thousands of Rup	
PART I	CONSOLIDATED FUND-(Contd.)		
	Receipt Heads (Revenue Account)-(Contd.)		
В.	Non-Tax Revenue - (Contd.)		
(c)	Other Non-Tax Revenue - (Contd.)		
(ii)	Social Services -(Contd.)		
0202	Education, Sports, Art and Culture -(Concld.)		
02	Technical Education -		1.40.24
101	Tuitions and other fees		1,48,34
800	Other Receipts		3,44,91
		Total, 02	4,93,25
03	Sports and Youth Services -	_	
101	Physical Education-Sports		
	and Youth Welfare		1,28,09
		Total 02	1 29 00
		Total, 03	1,28,09
04	Art and Culture -		
101	Archives and Museums		58
102	Public Libraries		89
103	Receipts from Cinematograph Films Rules		1,83
800	Other Receipts		45,76
		Total, 04	49,06
		Total, 0202	1,39,55,10
0210	Medical and Public Health -	_	
01	Urban Health Services -		
020	Receipts from Patients for hospital		
	and dispensary services		22
101	Receipts from Employees State		
	Insurance Scheme		15,88,39
501	Services and Service Fees		8
800	Other Receipts		5,05,37
		Total, 01	20,94,06

# STATEMENT NO.11 - DETAILED ACCOUNT OF REVENUE RECEIPTS AND CAPITAL RECEIPTS BY MINOR HEADS

HEADS		Actuals for 2006-2007	
		( In	Thousands of Rupees)
PART I	CONSOLIDATED FUND-(Contd.)		
	Receipt Heads (Revenue Account)-(Contd.)		
В.	Non-Tax Revenue - (Contd.)		
(c)	Other Non-Tax Revenue - (Contd.)		
(ii)	Social Services -(Contd.)		
0210	Medical and Public Health - (Concld.)		
03	Medical Education, Training		
	and Research -		
101	Ayurveda		6,77
102	Homoeopathy		5,61
103	Unani		3,40
105	Allopathy		5,23,22
200	Other Systems		2,97
		Total, 03	5,41,97
04	Public Health -		
104	Fees and Fines etc.		5,37,06
105	Receipts from Public Health		
	Laboratories		1,77,32
501	Services and Service Fees		4,60
800	Other Receipts		43,30
		Total, 04	7,62,28
80	General -		
800	Other Receipts		20,30
		Total, 80	20,30
		Total, 0210	34,18,61
0211	Family Welfare -		
800	Other Receipts		4,44,67
		Total, 0211	4,44,67
0215	Water Supply and Sanitation -		
01	Water Supply -		
102	Receipts from Rural Water Supply Schemes		4,86,84

HEADS		Actuals for 2006-2007	
PART I  B. (c) (ii) 0215	CONSOLIDATED FUND-(Contd.) Receipt Heads (Revenue Account)-(Contd.) Non-Tax Revenue - (Contd.) Other Non-Tax Revenue - (Contd.) Social Services -(Contd.) Water Supply and Sanitation -(Concld.)	( In	Thousands of Rupees)
01 800	Water Supply -(Concld.) Other Receipts		6,32
		Total, 01	4,93,16
		Total, 0215	4,93,16
0216 01 106	Housing - Government Residential Buildings - General Pool accommodation	Total, 01	1,54,28
03 800	Rural Housing Other Receipts		1
		Total, 03	1
		Total, 0216	1,54,29
0217 60 800	Urban Development - Other Urban Development Schemes - Other Receipts		2,55,98
		Total, 60	2,55,98
		Total, 0217	2,55,98
0220 60 105 113 800	Information and Publicity - Others - Receipts from community Radio and T.V. Sets Receipts from other Publications Other Receipts		2,80 3,90 3,46
		Total, 60	10,16
		Total, 0220	10,16

HEADS		Ac	tuals for 2006-2007
		( In	Thousands of Rupees)
PART I	CONSOLIDATED FUND-(Contd.)		
	Receipt Heads (Revenue Account)-(Contd.)		
В.	Non-Tax Revenue - (Contd.)		
(c)	Other Non-Tax Revenue - (Contd.)		
(ii)	Social Services -(Concld.)		
0230	Labour and Employment -		
101	Receipts under Labour Laws		4,67,19
103	Fees for inspection of Steam Boilers		3,88,90
104	Fees realised under Factory's Act		7,76,32
105	Examination Fees under Mines Act		5,19
800	Other Receipts		4,13,95
		Total, 0230	20,51,55
0235	Social Security and Welfare -		
01	Rehabilitation-		
800	Other Receipts		62,58
		Total, 01	62,58
60	Other Social Security and Welfare Programme	es -	
800	Other Receipts		9,10,08
		Total, 60	9,10,08
		10tai, 00	<del></del>
		Total, 0235	9,72,66
0250	Other Social Services -		
101	Nutrition		2,47
102	Welfare of Scheduled Castes, Scheduled		
	Tribes and other Backward Classes		2,29,86
800	Other Receipts		29,54,34
		Total, 0250	31,86,67
	Total, (ii) S	Social Services	2,49,42,85

HEADS		<b>Actuals for 2006-2007</b>	
DADTI	CONICOLIDATED ELIND (Contd.)	( In Thousands of Rup	
PART I	CONSOLIDATED FUND-(Contd.)		
В.	Receipt Heads (Revenue Account)-(Contd.) Non-Tax Revenue - (Contd.)		
(c)	Other Non-Tax Revenue - (Contd.)		
(iii)	Economic Services -		
0401	Crop Husbandry -		
103	Seeds		1,93,02
103	Receipts from Agricultural Farms		29
107	Receipts from Plant Protection Services		63,39
108	Receipts from Commercial Crops		9
119	Receipts from Horticulture and		
11)	Vegetable crops		10,12
800	Other Receipts		2,47,24
		Total, 0401	5,14,15
0403	Animal Husbandry -		
103	Receipts from Poultry development		3,04
104	Receipts from Sheep and Wool development		5,53
105	Receipts from Piggery development		25,58
108	Receipts from other Livestock development		28,29
501	Services and Service Fees		5,48
800	Other Receipts		1,67,16
		Total, 0403	2,35,08
0405	Fisheries -		
011	Rents		8,03
102	Licence Fees, Fines etc.		8,49
103	Sale of fish, fish seeds etc.		5,37
800	Other Receipts		3,32,74
900	Deduct-Refunds		(-)61,26
		Total, 0405	2,93,37
0406	Forestry and Wild Life -		
01	Forestry -		
101	Sale of timber and other forest produce		67,68,45
800	Other Receipts		18,42,28
		Total, 01	86,10,73

HEADS		<b>Actuals for 2006-2007</b>	
PART I	CONSOLIDATED FUND-(Contd.) Receipt Heads (Revenue Account)-(Contd.)	(In Z	Thousands of Rupees)
В.	Non-Tax Revenue - (Contd.)		
(c)	Other Non-Tax Revenue - (Contd.)		
(iii)	Economic Services - (Contd.)		
0406	Forestry and Wild Life -(Concld.)		
02	Environmental Forestry and Wild Life -		
111	Zoological Park		92,34
112	Public Gardens		7,78
		Total, 02	1,00,12
		Total, 0406	87,10,85
0425	Co-operation -		
101	Audit Fees		5,38,39
800	Other Receipts		18,22,52
		Total, 0425	23,60,91
0435	Other Agricultural Programmes -		
102	Fees for quality control grading of		
	Agricultural products		3,39
104	Soil and Water Conservation		47
		Total, 0435	3,86
0506	Land Reforms -		
800	Other Receipts		2,67,31
		Total, 0506	2,67,31
0515	Other Rural Development Programmes -		
800	Other Receipts		2,30,70,13
		Total, 0515	2,30,70,13

HEAD	S	Actual	s for 2006-2007
DA DT. I	CONGOLIDATED EUNID (C	( In The	ousands of Rupees)
PART I	CONSOLIDATED FUND-(Contd.)		
В.	Receipt Heads (Revenue Account)-(Contd.) Non-Tax Revenue - (Contd.)		
(c)	Other Non-Tax Revenue - (Contd.)		
(iii)	Economic Services - (Contd.)		
0701	Major and Medium Irrigation -		
01	Major Irrigation-Commercial -		
101	Nagarjunasagar Project		1,40
102	Godavari Delta System		1,60,45
103	Krishna Delta System		1,00,13
106	Kurnool - Cuddapah Canal		1
113	Sriramasagar Project		43
800	Other Receipts		64,93,55
		— Total, 01	66,55,85
02	Major Irrigation-Non-Commercial -		
800	Other Receipts		6,26
		Total, 02	6,26
02	Madisus Issisation Communich		
03 800	Medium Irrigation-Commercial - Other Receipts		2,18,95
000	other receipts		2,10,73
		Total, 03	2,18,95
		Total, 0701	68,81,06
0702	Minor Irrigation -		
01	Surface Water -		
101	Receipts from Water Tanks		(-)4,54(#)
102	Receipts from Lift Irrigation Schemes		99
800	Other Receipts		35
		Total, 01	(-)3,20
02	Ground water -		
800	Other Receipts		13,18
		Total, 02	13,18

^(#) Reasons for minus figure not intimated by the Department.

HEAD	os .	Act	tuals for 2006-2007
DADE I		( In	Thousands of Rupees)
PART I	CONSOLIDATED FUND-(Contd.)		
В.	Receipt Heads (Revenue Account)-(Contd.) Non-Tax Revenue - (Contd.)		
(c)	Other Non-Tax Revenue - (Contd.)		
(iii)	Economic Services - (Contd.)		
0702	Minor Irrigation - (Concld.)		
03	Command Area Development -		
800	Other Receipts		20,70
		Total, 03	20,70
04	Elecal Control		
04 103	Flood Control Drainage Project		67
103	Dramage Project		07
		Total, 04	67
80	General -		
800	Other Receipts		1,30,40
		Total, 80	1,30,40
		Total, 0702	1,61,75
0801	Power -		
01	Hydel Generation -		
101	Machkund Hydro-Electric (Joint) Scheme		1,58,55
102	Tungabhadra Hydro-Electric (Joint) Power		6,23,62
103	Srisailam Hydro-Electric Scheme		38,62
800	Other Receipts		5,47,90
		Total, 01	13,68,69
05	Transmission & Distribution -		
800	Other Receipts		8,42,68
		Total, 05	8,42,68
		Total, 0801	22,11,37

HEAD	os .	Ac	tuals for 2006-2007
DADEL	CONTROL ID ATTER PURITY (C. 11)	( In	Thousands of Rupees)
PART I	CONSOLIDATED FUND-(Contd.)		
В.	Receipt Heads (Revenue Account)-(Contd.)		
(c)	Non-Tax Revenue - (Contd.) Other Non-Tax Revenue - (Contd.)		
(iii)	Economic Services - (Contd.)		
0851	Village and Small Industries -		
102	Small Scale Industries		54,40
103	Handloom Industries		6,91
107	Sericulture Industries		1,23,96
800	Other Receipts		2,53
		Total, 0851	1,87,80
0852	Industries -		
08	Consumer Industries -		
600	Others		1,00,78
		Total, 08	1,00,78
		Total, 0852	1,00,78
0853	Non-ferrous Mining and Metallurgical		
	Industries -		
102	Mineral concession fees, rents and		
	royalties		12,27,68,40
103	Receipts under the Carbide of		
	Calcium Rules		27,62
800	Other Receipts		93,28,91
		Total, 0853	13,21,24,93
0875	Other Industries -		
02	Other Industries -		
800	Other Receipts		3,87
		Total, 02	3,87
		Total, 0875	3,87

PART I   CONSOLIDATED FUND-(Contd.)   Receipt Heads (Revenue Account)-(Contd.)   Receipt Heads (Revenue - (Contd.)	HEAD	S	Actu	ials for 2006-2007
(c) Other Non-Tax Revenue - (Contd.) (iii) Economic Services - (Contd.) 1051 Ports and Light Houses - 80 General - 800 Other Receipts 40,93,44  Total, 80 40,93,44  Total, 1051 40,93,44  1054 Roads and Bridges - 101 National Highways Permanent Bridges 9,50,82 800 Other Receipts 11,18,04  Total, 1054 20,68,86  1056 Inland Water Transport - 0ther Receipts 1  Total, 1056 1  1452 Tourism - 800 Other Receipts 8,76,50  Total, 1452 8,76,50  1453 Foreign Trade and Export Promotion Import Licence Application Fees 22	PART I		(In T	Thousands of Rupees)
(iii) Economic Services - (Contd.) Ports and Light Houses - 80 General - 800 Other Receipts				
1051   Ports and Light Houses -				
80 General - 800 Other Receipts 40,93,44  Total, 80 40,93,44  Total, 1051 40,93,44  Total, 1051 40,93,44  1054 Roads and Bridges - 101 National Highways Permanent Bridges 9,50,82 800 Other Receipts 11,18,04  Total, 1054 20,68,86  1056 Inland Water Transport - 800 Other Receipts 1  Total, 1056 1  1452 Tourism - 800 Other Receipts 8,76,50  Total, 1452 8,76,50  1453 Foreign Trade and Export Promotion 102 Import Licence Application Fees 22	. ,			
Total, 80   A0,93,44				
Total, 80 40,93,44  Total, 1051 50,82  101 National Highways Permanent Bridges 9,50,82  11,18,04  Total, 1054 20,68,86  Total, 1056 1  Total, 1056 2  Total, 1056 3  Total, 1056 3  Total, 1056 2  Total, 1056 3  Total, 1				10.02.11
Total, 1051   40,93,44	800	Other Receipts		40,93,44
1054   Roads and Bridges -			Total, 80	40,93,44
101       National Highways Permanent Bridges       9,50,82         800       Other Receipts       11,18,04         Total, 1054       20,68,86         Total, 1054       1         Total, 1056       1         Total, 1056       1         Total, 1056       1         Total, 1452       8,76,50         Total, 1452       8,76,50         Total, 1452       8,76,50         Total, 1452       8,76,50         Import Licence Application Fees       22			Total, 1051	40,93,44
101       National Highways Permanent Bridges       9,50,82         800       Other Receipts       11,18,04         Total, 1054       20,68,86         Total, 1054       1         Total, 1056       1         Total, 1056       1         Total, 1056       1         Total, 1056       1         Total, 1452       8,76,50         Total, 1452       8,76,50         Total, 1452       8,76,50         Import Licence Application Fees       22	1054	Roads and Bridges -		
11,18,04   Total, 1054   20,68,86   1056   Inland Water Transport -	101			9,50,82
1056 Inland Water Transport - 800 Other Receipts  Total, 1056  1  1452 Tourism - 800 Other Receipts  8,76,50  Total, 1452  Total, 1452  8,76,50  1453 Foreign Trade and Export Promotion 102 Import Licence Application Fees  22	800	•		11,18,04
1			Total, 1054	20,68,86
1452 Tourism - 800 Other Receipts 8,76,50  Total, 1452 8,76,50  1453 Foreign Trade and Export Promotion 102 Import Licence Application Fees 22		*		1
800 Other Receipts  Total, 1452  8,76,50  1453 Foreign Trade and Export Promotion 102 Import Licence Application Fees  22			Total, 1056	1
800 Other Receipts  Total, 1452  8,76,50  1453 Foreign Trade and Export Promotion 102 Import Licence Application Fees  22	4.470			
Total, 1452 8,76,50  1453 Foreign Trade and Export Promotion 102 Import Licence Application Fees 22				8 76 50
1453 Foreign Trade and Export Promotion 102 Import Licence Application Fees 22	000	Siller receipts		
102 Import Licence Application Fees 22			Total, 1452	8,76,50
Total, 1453 22		- ·		22
			Total, 1453	22

HEAD	S	<b>Actuals for 2006-2007</b>
	(	In Thousands of Rupees)
PART I	CONSOLIDATED FUND-(Contd.)	
	Receipt Heads (Revenue Account)-(Contd.)	
B.	Non-Tax Revenue - (Concld.)	
(c)	Other Non-Tax Revenue - (Concld.)	
(iii)	Economic Services - (Concld.)	
1456	Civil Supplies -	
800	Other Receipts	58,87,78
900	Deduct - Refunds	(-)2,79
	Total, 1456	58,84,99
1475	Other General Economic Services -	
105	Regulation of Joint Stock Companies	2
106	Fees for stamping weights and measures	17,98,94
200	Regulation of other business	
	undertakings	3,06,20
201	Land Ceilings (Other than	
	agricultural land)	(-)3(#)
800	Other Receipts	1,26,63
	Total, 1475	22,31,76
	Total, (iii) Economic Services	19,22,83,00
	Total, (c) Other Non-Tax Revenue	42,09,26,06
	Total, B. Non-Tax Revenue	64,87,83,32
C.	Grants-in-aid and Contributions -	
1601	Grants-in-aid from Central Government -	
01	Non-Plan Grants -	
104	Grants under the proviso to Article	
	275(1) of the Constitution -	
(11)	Service & Special Problems	2,99,17,28
(14)	Grants for Local Bodies	74,80,00
	Total, 104	3,73,97,28

^(#) Reasons for minus figure not intimated by the Department.

HEAD	S	Ac	tuals for 2006-2007
PART I	CONSOLIDATED FUND-(Contd.) Receipt Heads (Revenue Account)-(Contd.)	( In	Thousands of Rupees)
C.	Grants-in-aid and Contributions -(Contd.)		
1601	Grants-in-aid from Central Government -(Contd.)		
01	Non-Plan Grants -(Contd.)		
109	Grants towards contribution to Calamity Relief Fund -		
(01)	Grants for relief on account of natural calamities		3,35,48,00
		Total, 109	3,35,48,00
110	Grants from National Calamity Contingency Fund		
(01)	Grants from Calamity Contingency Fund		2,03,05,71
		Total, 110	2,03,05,71
214	Administration of Justice		
(01)	Civil and Session Courts		4,12,80
		Total, 214	4,12,80
255	Police -		
(01)	Schemes for modernisation of Police forces		24,19,04
(02)	Special Assistance to States		6,10,15
		Total, 255	30,29,19
259	Public Works		
(01)	Public Works		60,64,00
		Total, 259	60,64,00
278	Art and Culture		
(00)	Art and Culture		10,00,00
		Total, 278	10,00,00
280	Medical and Public Health		
(01)	Assistance Towards Expenditure on Hospitalization of the poor		65,00
		m . 1.200	
		Total, 280	65,00

HEAD	S	Ac	tuals for 2006-2007
PART I	CONSOLIDATED FUND-(Contd.)	( In	Thousands of Rupees)
PARI I	Receipt Heads (Revenue Account)-(Contd.)		
C.	Grants-in-aid and Contributions - (Contd.)		
1601	Grants-in-aid from Central Government - (Contd.)		
01	Non-Plan Grants - (Concld.)		
313	Forestry and Wild Life		
(01)	Forestry and Wild Life		19,50,00
		Total, 313	19,50,00
321	Village and Small Scale Industries -		
(01)	Village and Small Scale Industries		30,00
		Total, 321	30,00
337	Roads and Bridges		
(02)	State High Ways		1,22,51,50
		Total, 337	1,22,51,50
800	Other Receipts -		
(81)	Other Grants		22,54,00
		Total, 800	22,54,00
		Total, 01	11,83,07,48
02	Grants for State/Union Territory Plan Schemes -		
101	Block Grants		
(01)	Grants for State Plan Schemes		19,91,99,03
(02)	Externally Aided Projects		3,10,28,28
		Total, 101	23,02,27,31
104	Grants under Proviso to Article 275(1)		
	of the Constitution -		
(01)	Grants under Proviso to Article 275(1) of the Constitution		28,30,31
		Total, 104	28,30,31

HEAD	S		<b>Actuals for 2006-2007</b>
PART I	CONSOLIDATED FUND-(Contd.) Receipt Heads (Revenue Account)-(Contd.)	(	In Thousands of Rupees)
C.	Grants-in-aid and Contributions - (Contd.)		
1601	Grants-in-aid from Central Government - (Contd.	.)	
02	Grants for State/Union Territory Plan Schemes -	(Contd.)	
105	Grants from Central Road Fund -		
(01)	Grants for State Road		41,79,00
		Total, 105	41,79,00
		Total, 02	23,72,36,62
03	Grants for Central Plan Schemes-		
277	General Education-		
(01)	University and other Higher Education		
(0.4)	General Scholarships other grants		7,15,04
(04)	Sports and Youth Welfare-Development of Sport	S	4,78,07
		Total, 277	11,93,11
278	Art and Culture		
(01)	Art and Culture		18,78
		Total, 278	18,78
280	Medical and Public Health		
(02)	Prevention and Control of diseases		4,50
		Total, 280	4,50
287	Labour and Employment Training		
(81)	Other Grants		33,08,00
		Total, 287	33,08,00
288	Social Security and Welfare-		
(03)	Special Central Assistance for		
	Special Component Plan for S.C.s		33,31,06
(07)	Welfare of Scheduled Tribes		5,65,10
		Total, 288	38,96,16

HEAD	S	Ac	tuals for 2006	5-2007
PART I	CONSOLIDATED FUND-(Contd.) Receipt Heads (Revenue Account)-(Contd.)	( In	Thousands of	Rupees)
C.	Grants-in-aid and Contributions - (Contd.)			
1601	Grants-in-aid from Central Government - (Contd.)			
03	Grants for Central Plan Schemes- (Concld.)			
305	Agriculture -			
(06)	Agricultural Economics and Statistics			6,37
(81)	Other Grants			25,78
		Total, 305		32,15
310	Animal Husbandry -			
(81)	Other Grants		6	5,53,51
		Total, 310	(	5,53,51
212	77:1			
312 (01)	Fisheries - Fisheries			9,55
(01)	risheries			9,33
		Total, 312		9,55
212	<b>T</b>			
313	Forests -			56.00
(02)	Waste land development			56,90
		Total, 313		56,90
		, , , ,		
321	Village and Small Scale Industries -			
(01)	Compilation of Annual index of			
	Production of SSI		3	3,43,31
		Total, 321		3,43,31
		10tai, 521		
800	Other Receipts -			
(80)	Other Grants		2	5,13,87
		Total, 800		5,13,87
		Total, 03	1,00	),29,84

HEAD	S	Ac	tuals for 2006-2007
D. D	GOVIGOUR ATTER TWO (C. 1)	( In	Thousands of Rupees)
PART I	CONSOLIDATED FUND-(Contd.)		
~	Receipt Heads (Revenue Account)-(Contd.)		
C.	Grants-in-aid and Contributions - (Contd.)		
1601	Grants-in-aid from Central Government - (Contd	.)	
04	Grants for Centrally Sponsored Plan		
277	Schemes -		
277	General Education -		2 02 20 00
(05)	Elementary Education		2,93,20,09
(81)	Other Grants		7,06,43
		Total, 277	3,00,26,52
280	Medical and Public Health -		
(02)	Prevention and Control of diseases		2,17,82
(02)	Trevention and Control of diseases		
		Total, 280	2,17,82
281	Family Welfare -		
(01)	Direction and Administration		10,12,15
(03)	Urban Family Welfare Services		18,89,25
(04)	Maternaty and family welfare		9,06,36
(09)	Training, Research and Statistics		9,13,00
(10)	Other Grants		56,38,16
		Total, 281	1,03,58,92
282	Water Supply and Sanitation -		
(03)	Rural Water Supply Programme		3,05,84,88
		Total, 282	3,05,84,88
287	Labour and Employment -		
(81)	Other Grants		36,75
		Total, 287	36,75

# STATEMENT NO.11 - DETAILED ACCOUNT OF REVENUE RECEIPTS AND CAPITAL RECEIPTS BY MINOR HEADS

DADTI	CONCOLIDATED ELIND (Contd.)	( In	Thousands of Rupees)
PART I	CONSOLIDATED FUND-(Contd.) Receipt Heads (Revenue Account)-(Contd.)		
C.	Grants-in-aid and Contributions - (Contd.)		
1601	Grants-in-aid from		
1001	Central Government - (Contd.)		
04	Grants for Centrally Sponsored		
	Plan Schemes - (Contd.)		
288	Social Security and Welfare -		
(01)	Welfare of Scheduled Castes		53,09,02
(02)	Welfare of Scheduled Tribes		28,39,80
(03)	Welfare of Other Backward Classes		5,10,00
(07)	Integrated Child Development Services		3,26,80,07
(81)	Other Grants		18,66,04
		Total, 288	4,32,04,93
305	Agriculture -		
(01)	Agriculture Economics and Statistics		2,29,79
(11)	Intensive Cotton District Programme		12,27,91
(21)	Development of Oil Seeds		27,50,00
(81)	Other Grants		1,80,00
		Total, 305	43,87,70
310	Animal Husbandry -		<b>-</b> 4 <b>-</b> 00
(01)	Veterinary Services Animal Health		7,45,00
(03)	Cattle Development		10,47
(81)	Other Grants		70,34,43
		Total, 310	77,89,90
312	Fisheries -		
(01)	Launching and Berthing Facilities at Minor Ports		2,19,69
(81)	Other Grants		3,00,00
		Total, 312	5,19,69
313	Forestry and Wild Life -		
(03)	Preservation of Wildlife		1,11,45
(08)	Waste Land Development		1,43,24
		Total, 313	2,54,69

#### STATEMENT NO.11 - DETAILED ACCOUNT OF REVENUE RECEIPTS AND CAPITAL RECEIPTS BY MINOR HEADS

HEADS		<b>Actuals for 2006-2007</b>		
		(In Thousands of Rupees)		
PART I	CONSOLIDATED FUND-(Concld.)			
C	Receipt Heads (Revenue Account)-(Concld.)			
C. 1601	Grants-in-aid and Contributions - (Concld.) Grants-in-aid from			
1001	Central Government - (Concld.)			
04	Grants for Centrally Sponsored			
04	Plan Schemes - (Concld.)			
321	Village and Small Scale Industries -			
(04)	Handloom Industries	11,57,61		
(01)	Transform madstres			
	Total, 32	1 11,57,61		
800	Grants for other Schemes			
(01)	Grants for other Schemes	10,29,57		
(80)	Other Grants	14,00,98		
()		·		
	Total, 80	24,30,55		
	Total, 0	4 13,09,69,96		
	Total, 160	1 49,65,43,90		
	Total, C. Grants-in-aid and Contribution	s 49,65,43,90		
	Total, Receipt Heads (Revenue Account	4,42,45,47,40(*,X)		
4000 01	Miscellaneous Capital Receipts Civil			
800	Other Receipts	18,89,32,13		
	Total, 0	1 18,89,32,13		
	Total, o			
	Total, 400	0 18,89,32,13(\$)		
	Total, Receipt Heads (Capital Account	18,89,32,13(\$)		
	Total, Receipt	s 4,61,34,79,53		

Includes an amount of Rs2,51,57,46 thousand collected towards user charges.

 ^(\$) Represents sale proceeds of Land and Property, incorrectly classified under Capital Receipts instead of under Revenue Receipts.
 Also refer Para 6 of "Introductory" at Page 4.

 (X) Please refer footnote(\$) at Page 74.

		Actuals for 2006-2007			
	Heads	Non-Plan	Plan		Total
		Charged	Charged	Charged	
		Voted	Voted In Thousands	Voted of Runees)	
	PART I - CONSOLIDATED FUND	(	In Inousanas	of Rupees)	
	Expenditure Heads (Revenue Account)				
Α	General Services				
(a)	Organs of State				
2011	Parliament/State/Union Territory				
2011	Legislatures				
02	State Legislatures				
101	Legislative Assembly	52,76			
101	Legislative Assembly	15,41,81	•••	•••	15,94,57
102	Legislative Council	7,54,94	•••	•••	7,54,94
102	Legislative Secretariat	10,88,92	•••	•••	10,88,92
103	Legislator's Hostel	72	•••	•••	10,00,72
104	Legislator s Hoster	5,14,43	•••	•••	5,15,15
	_	3,14,43	•••	•••	3,13,13
	Total, 02	53,48			
	10tul, 02	39,00,10	•••	•••	39,53,58
	_	37,00,10	•••	•••	37,33,30
	Total, 2011	53,48	•••	•••	
		39,00,10		•••	39,53,58
2012	President, Vice-President/Governor,				
	Administrator of Union Territories				
03	Governor/Administrator of Union				
	Territories-				
090	Secretariat	1,06,20	•••	•••	
					1,06,20
102	Discretionary Grants	5,00	•••	•••	
					5,00
103	Household Establishment	1,69,37	•••	•••	
					1,69,37
105	Medical Facilities	27,07	•••	•••	
					27,07
106	Entertainment Expenses	8,65	•••	•••	
					8,65
		• • • • • • • • • • • • • • • • • • • •			
107	Expenditure from Contract				
	Expenditure from Contract Allowance	13,34	•••	•••	

			Actuals fo	r 2006-2007	
		Non-Plan	Plan	Centrally Spon-	Total
	Heads			sored Schemes	
		Charged	Charged	Charged	
		Voted	Voted	Voted	
		(	In Thousands	of Rupees)	
	PART I - CONSOLIDATED FUND	-(Contd.)			
	Expenditure Heads (Revenue Accour	nt)-(Contd.)			
A	General Services-(Contd.)				
(a)	Organs of State-(Contd.)				
2012	President, Vice-President/Governor,				
	Administrator of Union Territories-(C	Concld.)			
03	Governor/Administrator of Union				
	Territories-(Concld.)				
108	Tour Expenses	14,42	•••	•••	
					14,42
800	Other Expenditure	9,20	•••	•••	
					9,20
	Total, 03	3,53,25	•••	•••	
	10441, 02	0,00,20			3,53,25
			•••	•••	3,55,25
	Total, 2012	3,53,25	•••	•••	
					3,53,25
2013	Council of Ministers -				
101	Salary of Ministers and				
101	•	4 1 4 90			4 14 90
100	Deputy Ministers	4,14,89	•••	•••	4,14,89
108	Tour Expenses	1,89,88	•••	•••	1,89,88
800	Other Expenditure	3,21,35	•••	•••	3,21,35
	Total, 2013	9,26,12			9,26,12
2014	Administration of Justice -				
003	Training	12		•••	12
102	High Court	38,44,70	•••	•••	
		•••	•••	•••	38,44,70
103	Special Courts	7,07,14		•••	7,07,14
105	Civil and Session Courts	1,70,82,45	7,72,00		1,78,54,45
106	Small Causes Courts	1,34,74			1,34,74
108	Criminal Courts	8,41,70			8,41,70
110	Administrators General and	, , -			, , -
-	Official Trustees	11,36		•••	11,36
		11,00	•••		11,00

		Actuals for 2006-2007				
	Heads	Non-Plan  Charged	Plan Charged	Centrally Sponsored Schemes Charged	Total	
		Voted	Voted	Voted		
			In Thousands			
	PART I - CONSOLIDATED FUND-(	Contd.)				
	Expenditure Heads (Revenue Account)					
A	General Services-(Contd.)					
(a)	Organs of State-(Concld.)					
2014	Administration of Justice -(Concld.)					
112	Official Receivers	33,99			33,99	
114	Legal Advisers and Counsels	20,51,83			20,51,83	
116	State Administrative Tribunals	4,38,15		•••	4,38,15	
117	Family Courts	2,32,91		•••	2,32,91	
800	Other Expenditure	5,08,44	2,93,99		8,02,43	
	Total, 2014	38,44,70	•••	•••		
		2,20,42,83	10,65,99	•••	2,69,53,52	
2015	Elections -					
102	Electoral Officers	8,07,16			8,07,16	
103	Preparation and Printing of					
	Electoral rolls	11,40,12		•••	11,40,12	
104	Charges for conduct of					
	elections for Lok Sabha					
	and State/ Union					
	Territory Legislative					
	Assemblies when held					
	simultaneously	9,03			9,03	
105	Charges for conduct of					
	elections to Parliament	4,65,23	•••	•••	4,65,23	
106	Charges for conduct of					
	elections to State/Union					
400	Territory Legislature	10,93,64			10,93,64	
108	Issue of Photo	2 (2 00			2 (2 00	
	Identity-Cards to Voters	3,62,80	•••	•••	3,62,80	
	Total, 2015	38,77,98			38,77,98	
	Total, (a) Organs of State	42,51,43	•••	•••		
		3,07,47,03	10,65,99	•••	3,60,64,45	

			Actuals for	r 2006-2007	
	Heads	Non-Plan	Plan	Centrally Sponsored Schemes	Total
		Charged	Charged	Charged	
		Voted	Voted	Voted	
			In Thousands	of Rupees)	
	PART I - CONSOLIDATED FUND-(				
	Expenditure Heads (Revenue Account)	)-(Contd.)			
A	General Services-(Contd.)				
(p)	Fiscal Services-(Contd.)				
(ii)	Collection of Taxes on Property				
2029	and Capital transactions-(Concld.) Land Revenue-				
001	Direction and Administration	10,32,72	4,79,34		15,12,06
003	Training	59,70			59,70
102	Survey and Settlement	37,70	•••	•••	37,70
102	Operations	21,42,24	9,50,00	4,27,93	35,20,17
800	Other Expenditure	,,	23,29		23,29
	Total, 2029	32,34,66	14,52,63	4,27,93	51,15,22
2030	Stamps and Registration -				
01	Stamps-Judicial -				
101	Cost of Stamps	58,78			58,78
102	Expenses on Sale of Stamps	1,20			1,20
	Total, 01	59,98			59,98
02	Stamps-Non-judicial -				
101	Cost of Stamps	7,75,17			7,75,17
102	Expenses on Sale of Stamps	2,06,40	•••		2,06,40
	Total, 02	9,81,57			9,81,57
03	Registration -				
001	Direction and Administration	60,04,97			60,04,97
003	Training	1,85			1,85
	Total, 03	60,06,82			60,06,82
	Total, 2030	70,48,37			70,48,37
	Total, (ii) Collection of Taxes on	•••	•••	•••	
	Property and Capital transactions	1,02,83,03	14,52,63	4,27,93	1,21,63,59

			Actuals for	r 2006-2007	
		Non-Plan	Plan	Centrally Spon-	Total
	Heads	Charged	Charged	sored Schemes Charged	
		Voted	Voted n Thousands	Voted (of Pungas)	
			n Inousanas	oj Kupees)	
	PART I - CONSOLIDATED FUND				
	Expenditure Heads (Revenue Accou	nt)-(Contd.)			
A	General Services-(Contd.)				
(b)	Fiscal Services-(Contd.)				
(iii)	Collection of Taxes on				
2020	Commodities and Services - State Excise				
2039 001	Direction and Administration	<b>8,79</b> (a)			
001	Direction and Administration	1,65,69,34	•••	•••	1,65,78,13
003	Training	7,89	•••	•••	7,89
800	Other Expenditure	4,63,58	•••	•••	4,63,58
300	Other Experienture	4,05,50	•••	•••	4,05,50
	Total, 2039	8,79	•••	•••	
	1041, 2037	1,70,40,81		•••	1,70,49,60
		1,70,10,01	•••	•••	1,70,12,00
2040	Taxes on Sales, Trade, etc				
001	Direction and Administration	53	•••	•••	
		1,66,06,20	•••	•••	1,66,06,73
003	Training	14,19			14,19
	Total, 2040	53	•••	•••	
		1,66,20,39	•••	•••	1,66,20,92
2041	Taxes on Vehicles -				
001	Direction and Administration	55,43,34	•••		55,43,34
	Total, 2041	55,43,34	•••	•••	55,43,34
2045	Other Taxes and Duties on				
	Commodities and Services -				
103	Collection Charges-Electricity	2.45.01			0.4601
	Duty	3,46,81	•••	•••	3,46,81
	Total, 2045	3,46,81			3,46,81
	Total, (iii) Collection of Taxes	9,32		•••	
	on Commodities & Services	3,95,51,35	***	•••	3,95,60,67
		2,2,01,00	•••	•••	_,,,,,,,,,,,,,,,,,,,,,,,,,,,,,,,,,,,,,,

⁽a) Includes Rs6,02 thousand (charged) met out of advance from the Contingency Fund during the year 2005-06 and recouped to the fund during the year 2006-07.

		Actuals for 2006-2007				
	Heads	Non-Plan <b>Charged</b> Voted	Plan  Charged  Voted	Centrally Sponsored Schemes Charged Voted	Total	
A (b) (iv) 2047 103	PART I - CONSOLIDATED FUN Expenditure Heads (Revenue Accordeneral Services-(Contd.) Fiscal Services-(Concld.) Other Fiscal Services Other Fiscal Services Promotion of Small Savings	(Conta.)	In Thousands	of Rupees)	89,17,29	
	Total, (iv) Other Fiscal Services	89,17,29			89,17,29	
	Total, (b) Fiscal Services	<b>9,32</b> 5,87,51,67	 14,52,63	4,27,93	6,06,41,55	
(c) 2048 101	Interest Payment and Servicing of debt Appropriation for reduction or avoidance of debt- Sinking Fund	2,13,48,60			2,13,48,60	
	Total, 2048	2,13,48,60			2,13,48,60	
2049 01 101 107	Interest Payments- Interest on Internal Debt Interest on Market Loans  Interest on Special Securities issued to the R.B.I.	19,16,08,57  20,44,67,08	 	•••	19,16,08,57	
200	Interest on Other Internal Debts	16,04,89,55	•••	•••	20,44,67,08 16,04,89,5	
305	Management of Debt	4,11,27 	•••	•••	4,11,2	
	Total, 01	55,69,76,47	···	:	55,69,76,47	

			Actuals for	r 2006-2007	
	Heads	Non-Plan	Plan	Centrally Spon- sored Schemes	Total
		Charged	Charged	Charged	
		Voted	Voted <i>In Thousands</i>	Voted	
	PART I - CONSOLIDATED FUND-	(Conta.)	In Thousands	oj Kupees)	
	Expenditure Heads (Revenue Accoun	t)-(Contd.)			
	General Services-(Contd.)	· (C - (1)			
(c)	•	ot-(Contd.)			
2049	Interest Payments-(Contd.)				
03	Interest on Small Savings, Provident Funds etc.				
104	Interest on State	2 21 52 49			
104	Provident Funds	3,31,53,48	•••	•••	2 21 52 49
	Flovident Funds	•••	•••	•••	3,31,53,48
108	Interest on Insurance	1,29,64,39			
100	and Pension Fund	1,2>,01,0>		•••	1,29,64,39
			•••		1,2,,0.,0,
109	Interest on Special	2,08,00	•••	•••	
	Deposits and Accounts	•••			2,08,00
	Total, 03	4,63,25,87	•••	•••	
				•••	4,63,25,87
04	Interest on Loans and				
04	Advances from Central Government				
101	Interest on Loans for State/Union				
101	Territory Plan Schemes	12,35,44,00			
	Territory Train Seriences	12,00,11,00			12,35,44,00(*
102	Interest on Loans for Central	3,01,15	•••	•••	2_,00, ,00
	Plan Schemes				3,01,15
103	Interest on Loans for Centrally	8,81,19	•••	•••	
	sponsored Plan Schemes	•••	•••	•••	8,81,19
107	Interest on Pre-1984-85 Loans	2	•••	•••	• •
					2
	Total, 04	12,47,26,36			
	10tai, 0 <del>4</del>	14,47,40,30	•••	•••	12,47,26,36
		•••	•••	•••	14,41,40,30

^(*) Includes Interest relief of Rs. 4,80,21,77 thousand given by Ministry of Finance, Department of Expenditure on repayment of Consolidated loan.

			Actuals fo	r 2006-2007	
	Heads	Non-Plan  Charged  Voted	Plan  Charged  Voted	Centrally Spon- sored Schemes Charged Voted	- Total
		(	In Thousands	of Rupees)	
A (c) 2049 05	PART I - CONSOLIDATED FUND Expenditure Heads (Revenue Account General Services-(Contd.) Interest Payment and Servicing of de Interest Payments-(Concld.) Interest on Reserve Funds	-(Contd.) nt)-(Contd.)			
101	Interest on Depreciation Renewal	0.2			
	Reserve Funds	82	•••	•••	02
			•••	•••	82
	Total, 05	82	•••	•••	92
			•••	•••	82
	Total, 2049	72,80,29,52		•••	72 90 20 52
	Total (a) Interest Deviment	•••	•••	•••	72,80,29,52
	Total, (c) Interest Payment and Servicing of debt	<b>72,80,29,52</b> 2,13,48,60	•••	···	74,93,78,12
(d) 2051 102	Administrative Services - Public Service Commission - State Public Service				
	Commission	9,55,03	•••	•••	
			•••	•••	9,55,03
	Total, 2051	9,55,03	•••	•••	9,55,03
			•••	•••	7,55,05
2052	Secretariat - General Services -	40 4 <b>7</b> 91	22 47 60		72.05.41
090	Secretariat Other Offices	49,47,81	23,47,60	•••	72,95,41
092	Other Offices	18,35,49	•••	•••	18,35,49
	Total, 2052	67,83,30	23,47,60		91,30,90

		Actuals for 2006-2007				
	Heads	Non-Plan  Charged  Voted	Plan  Charged  Voted	Centrally Sponsored Schemes Charged Voted	Total	
	PART I - CONSOLIDATED FUND-		In Thousands	of Rupees)		
	Expenditure Heads (Revenue Accour					
A	General Services-(Contd.)	n)-(Comu.)				
(d)	Administrative services-(Contd.)					
2053	District Administration -					
003	Training	15,88			15,88	
003	District Establishments	9,00	•••	•••	13,66	
093	District Establishments	55,79,05	•••	•••	55 00 N5	
094	Other Establishments	55,79,05 <b>91</b>	•••	•••	55,88,05	
094	Other Establishments	2,96,08,78	•••	•••	2,96,09,69	
101	Commissioners		•••	•••		
		(-)64 55 10	•••	•••	(-)64 (#	
800	Other Expenditure	55,19	•••	•••	55,19	
	Total, 2053	9,91	•••	•••		
	,,	3,52,58,26		•••	3,52,68,17	
2054	Treasury and Accounts Administration					
001	Direction and Administration	19,88,77	•••	•••	19,88,77	
003	Training	4,84			4,84	
095	Directorate of Accounts					
	and Treasuries	3,44,37			3,44,37	
096	•	9,02,11			9,02,11	
097	Treasury Establishment	61,08,78			61,08,78	
098	Local Fund Audit	31,02,15			31,02,15	
	Total, 2054	1,24,51,02			1,24,51,02	
2055	Police-					
001	Direction and Administration	<b>20,88</b> (b	Δ)			
001	Direction and 7 terministration	1,06,07,52	,,,,,,,,,,,,,,,,,,,,,,,,,,,,,,,,,,,,,,,	•••	1,06,28,40	
003	Education and Training	21,96,32	•••	•••	21,96,32	
101	Criminal Investigation	21,90,32	•••	•••	21,70,32	
101	and Vigilance	43,28,74			43,28,74	
104	Special Police	45,28,74 <b>2,50</b>	•••	•••	43,20,74	
17.7/1	Special Folice		•••	•••	2 79 11 60	
104						
104	State Headquarters Police	2,78,09,19 <b>5,53</b> (c)		•••	2,78,11,69	

^(#) Reasons for minus figure not inimated by the Department.

⁽b) Includes Rs1,45 thousand (charged) met out of advance from the Contingency Fund during the year 2005-06 and recouped to the fund during the year 2006-07.

⁽c) Includes Rs3,72 thousand (charged) met out of advance from the Contingency Fund during the year 2005-06 and recouped to the fund during the year 2006-07.

⁽A) Excludes Rs1,20 thousand (charged) met out of advance from the Contingency Fund during the year 2005-06 but not recouped to the fund till the close of the year.

		Actuals for 2006-2007				
	Handa	Non-Plan	Plan	Centrally Spon-	Total	
	Heads	Charged	Charged	sored Schemes Charged		
		Voted	Voted	Voted		
			In Thousands			
	PART I - CONSOLIDATED FUND	O-(Contd.)				
	Expenditure Heads (Revenue Accou					
A	General Services-(Contd.)	, (,				
(d)	Administrative services-(Contd.)					
109	District Police	26,17	•••	•••		
		9,67,99,66			9,68,25,83	
111	Railway Police	28,24,86			28,24,86	
113	Welfare of Police Personnel	1,07,34			1,07,34	
114	Wireless and Computers	29,84,36			29,84,36	
115	Modernisation of Police Force		17,89,58	25,68,63	43,58,21	
116	Forensic Science	2,29,43		•••	2,29,43	
117	Internal Security	14,53,18		•••	14,53,18	
800	Other Expenditure	39,76,93			39,76,93	
	Total, 2055	55,08	•••	•••		
		17,03,82,23	17,89,58	25,68,63	17,47,95,52	
2056	Jails -					
001	Direction and Administration	4,26,37	•••	•••	4,26,37	
003	Training	68,82	•••	•••	68,82	
101	Jails	50	•••	•••		
		57,28,49	26,18		57,55,17	
102	Jail Manufactures	2,84,71			2,84,71	
800	Other Expenditure	74,47			74,47	
	Total, 2056	50	•••	•••		
		65,82,86	26,18		66,09,54	
2058	Stationery and Printing-					
001	Direction and Administration	4,48,79	•••		4,48,79	
101	Purchase and Supply of	, -,			, -,	
	Stationery Stores	5,24,68		•••	5,24,68	
103	Government Presses	35	•••	•••		
		28,38,75			28,39,10	
104	Cost of Printing by					
	Other Sources	13,13	•••		13,13	
	Total, 2058	35	•••	•••		
		38,25,35			38,25,70	

		Actuals for 2006-2007				
	Heads	Non-Plan  Charged	Plan  Charged	Centrally Sponsored Schemes Charged	Total	
	DADEL CONCOLUDATED FINE	Voted	Voted In Thousands	Voted of Runees)		
A (d) 2059	PART I - CONSOLIDATED FUND- Expenditure Heads (Revenue Account General Services-(Contd.) Administrative services-(Contd.) Public Works -	(Conta.)	in Thousands	og Rupees)		
01	Office Buildings-					
051	Construction	91,99			91,99	
053	Maintenance and Repairs	56,69,10	•••		56,69,10	
	The second secon					
	Total, 01	57,61,09	•••	•••	57,61,09	
60	Other Buildings-					
051	Construction	5,92,30	•••	•••	5,92,30	
	Total, 60	5,92,30	•••		5,92,30	
80	General -					
001	Direction and Administration	36,94,03			36,94,03	
003	Training	2,80	•••	•••	2,80	
	Total, 80	36,96,83			36,96,83	
	Total, 2059	1,00,50,22			1,00,50,22	
2070	Other Administrative Services-					
003	Training	9,66,96	20,01,67		29,68,63	
104	Vigilance	19,75,18			19,75,18	
106	Civil Defence	41,74	•••	•••	41,74	
107	Home Guards	7,62,39			7,62,39	
108	Fire Protection and Control	1,31	•••	•••		
		55,26,67		•••	55,27,98	
114	Purchase and Maintenance	0.44.04			0.44.04	
	of transport	9,44,24			9,44,24	
115	Guest Houses, Government	15 52 00			15.50.00	
000	Hostels etc.	15,73,89			15,73,89	
800	Other Expenditure	33,41,20	•••	•••	33,41,20	
	Total, 2070	1,31	•••	•••		
		1,51,32,27	20,01,67		1,71,35,25	
	Total, (d) Administrative services	10,22,18	•••	•••		
		26,04,65,51	61,65,03	25,68,63	27,02,21,35	

			Actuals for	r 2006-2007	
	Heads	Non-Plan  Charged  Voted	Plan  Charged  Voted	Centrally Sponsored Schemes Charged Voted	Total
	PART I - CONSOLIDATED FUNI		In Thousands	of Rupees)	
	Expenditure Heads (Revenue Accou				
A	General Services-(Contd.)	, , ,			
(e)	Pensions and Miscellaneous				
` /	General Services-				
2071	Pensions and Other				
	Retirement Benefits-				
01	Civil-				
101	Superannuation and				
	Retirement Allowances	19,56,91,81		•••	19,56,91,81
102	Commuted value of Pensions	6,95,16,77		•••	6,95,16,77
103	Compassionate allowance	14,91,44		•••	14,91,44
104	Gratuities	4,85,27,69			4,85,27,69
105	Family Pensions	7,30,75,73	•••	•••	7,30,75,73
106	Pensionary charges in respect	8,82,00	•••	•••	
	of High Court Judges	•••			8,82,00
107	Contributions to Pensions				
	and Gratuities	24,75			24,75
109	Pensions to Employees of State				
	aided Educational Institutions	1,48,63,48			1,48,63,48
110	Pensions of Employees of				
	Local Bodies	92,76,88		•••	92,76,88
111	Pensions to Legislators	6,04,80		•••	6,04,80
117	<b>Defined Contribution Pension</b>				
	Scheme for Government				
	Employees	10,88,18		•••	10,88,18
200	Other Pensions	4,70		•••	4,70
800	Other Expenditure	34			34
	Total, 01	8,82,00	•••	•••	
		41,41,66,57			41,50,48,57
	Total, 2071	8,82,00	•••	•••	
		41,41,66,57	•••		41,50,48,57 (*

^(*) No. of pensioners as on 31.03.2007 are 4,57,359.

			Actuals for	r 2006-2007	
	Heads	Non-Plan  Charged  Voted	Plan  Charged  Voted	Centrally Spo sored Scheme Charged Voted	
	DADT I CONSOLIDATED FUND		In Thousands	of Rupees)	
	PART I - CONSOLIDATED FUND-(				
	Expenditure Heads (Revenue Account	t)-(Conta.)			
A					
(e)	Pensions and Miscellaneous				
2075	General Services-(Concld.)				
2075	Miscellaneous General Services-				
101	Pension in lieu of resumed	17.50			17.50
104	Jagirs, Lands, Territories etc.	17,52	•••	•••	17,52
104	Pensions and awards in consideration of				
		7 17			7 17
705	distinguished services Irrecoverable Loans written off	7,17	•••	•••	7,17
795 800		18,85	•••	•••	18,85
800	Other Expenditure	1	•••	•••	1
	Total, 2075	43,55		•••	43,55
	Total, (e) Pensions and Miscellaneous	8,82,00	•••	•••	
	General services	41,42,10,12			41,50,92,12
	Total, A. General Services	73,41,94,45	•••	•••	
	,	78,55,22,93	86,83,65	29,96,56	1,53,13,97,59
В.	Social Services -				
(a)	Education, Sports, Art and Culture				
2202	General Education-				
01	Elementary Education -				
001	Direction and Administration		18,07,87		18,07,87
003	Training	(-)2			(-)2(#
101	Government Primary Schools	<b>49</b> (d)		•••	
		1,44,81,54	3,32,94		1,48,14,97
102	Assistance to Non-Government				
	Primary Schools	1,48,04,27			1,48,04,27
103	Assistance to Local Bodies				
	for Primary Education	20,25,73,22	40,01	•••	20,26,13,23
107	Teachers Training		•••	13,38,52	13,38,52
110	Examinations	5,97,19			5,97,19

 ^(#) Reason for minus figure not imtimated by the Department.
 (d) Includes Rs49 thousand (charged) met out of advance from the Contingency Fund during the year 2005-06 and recouped to the fund during the year 2006-07.

			Actuals for	r 2006-2007	
		Non-Plan	Plan	Centrally Spo	
	Heads			sored Scheme	es
		Charged	<b>Charged</b> Voted	Charged Voted	
		Voted	In Thousands		
	PART I - CONSOLIDATED FUND			of tupees,	
D	Expenditure Heads (Revenue Accou Social Services -(Contd.)	nt)-(Conta.)			
B.		( hans			
(a) 2202	Education, Sports, Art and Culture(C	onta.)			
01	General Education-(Contd.)				
	Elementary Education -				
789	Special Component Plan for		27.50.41		27.50.41
706	Scheduled Castes	•••	27,50,41	•••	27,50,41
796	Tribal Area Sub-plan	4.74.10	59,72,95	27.52.00	59,72,95
800	Other Expenditure	4,54,19	2,16,18,14	37,53,99	2,58,26,32
	Total, 01	49	•••	•••	
	,	23,29,10,39	3,25,22,32	50,92,51	27,05,25,71
02	Secondary Education-				
001	Direction and Administration	69,36			69,36
004	Research and Training	6,10,81	2,01,73	3,40,45	11,52,99
105	Teachers Training	13,44,02	4,03	•••	13,48,05
106	Text Books	65,17,06	•••	•••	65,17,06
107	Scholarships	1,36,33	•••		1,36,33
108	Examinations	31,45,13	•••	•••	31,45,13
109	Government Secondary Schools	1,84,18,13	11,95,58	•••	1,96,13,71
110	Assistance to Non-Government				
	Secondary Schools	2,53,78,01	19,30	•••	2,53,97,31
191	Assistance to Local Bodies				
	for Secondary Education	11,95,99,77		•••	11,95,99,77
789	Special Component Plan for	, , ,			, , ,
	Scheduled Castes		5,33,76		5,33,76
796	Tribal Area Sub-plan	•••	1,86,54	•••	1,86,54
800	Other Expenditure		31,04,40	•••	31,04,40
	Total, 02	17,52,18,62	52,45,34	3,40,45	18,08,04,41

			Actuals for	r 2006-2007	
	Heads	Non-Plan	Plan	Centrally Spon- sored Schemes	Total
		<b>Charged</b> Voted	<b>Charged</b> Voted	<b>Charged</b> Voted	
		(	In Thousands	of Rupees)	
	PART I - CONSOLIDATED FUND				
	Expenditure Heads (Revenue Accour	nt)-(Contd.)			
03	University and Higher Education-				
001	Direction and Administration	7,52,52	1,53,28	12,30	9,18,10
003	Training	24,05			24,05
102	Assistance to Universities	58,51	•••	•••	
		3,06,28,51	1,56,78	4,42,04	3,12,85,84
103	Government Colleges				
	and Institutes	3,28,50,27	53,48,35	•••	3,81,98,62
104	Assistance to Non-Government				
	Colleges and Institutes	3,50,71,54	71,46		3,51,43,00
106	Text Books Development	7,18		10,00	17,18
107	Scholarships		3,19,00		3,19,00
112	Institutes of higher learning	60,65	50,00		1,10,65
789	Special Component Plan for				
	Scheduled Castes	•••	7,76	•••	7,76
796	Tribal Area Sub-plan		50,00		50,00
800	Other Expenditure		1,87,15		1,87,15
	Total, 03	58,51	•••	•••	
		9,93,94,72	63,43,78	4,64,34	10,62,61,35
04	Adult Education-				
001	Direction and Administration	•••	25	•••	
			10,03,40		10,03,65
789	Special Component Plan for				
	Scheduled Castes		1,56,00		1,56,00
796	Tribal Area Sub-plan	•••	62,00	•••	62,00
	Total, 04	•••	25	•••	
			12,21,40		12,21,65
05	Language Development-				
102	Promotion of Modern Indian				
	Languages and Literature	2,38,05			2,38,05
103	Sanskrit Education	15,92,64		24	15,92,88
789	Special Component Plan for				
	Scheduled Castes		1,12		1,12
	Total, 05	18,30,69	1,12	24	18,32,05

		Actuals for 2006-2007				
	Heads	Non-Plan	Plan	Centrally Spon- sored Schemes	- Total	
		Charged	Charged	Charged		
		Voted	Voted In Thousands	Voted of Puppas)		
	PART I - CONSOLIDATED FUND-	(Conta.)	In Thousanas	oj Kupees)		
D	Expenditure Heads (Revenue Accoun	t)-(Conta.)				
B.	Social Services-(Contd.)					
(a) 2202	Education, Sports, Art and Culture-(Co	onta.)				
80	General Education-(Concld.) General-					
001	Direction and Administration	34,96,58	2,58,20		37,54,78	
001	Training	2,07,78	66,14	25,00	2,98,92	
789	Special Component Plan for	2,07,78	00,14	25,00	2,90,92	
707	Scheduled Castes		2,20		2,20	
796	Tribal Areas Sub-plan	•••	56	•••	56	
800	Other Expenditure	2,45,80	7,87		2,53,67	
000	Other Expenditure		7,07	•••	2,33,07	
	Total, 80	39,50,16	3,34,97	25,00	43,10,13	
	Total, 2202	59,00	25	•••		
		51,33,04,58	4,56,68,93	59,22,54	56,49,55,30	
2203	Technical Education-					
001	Direction and Administration	3,59,94	43,54		4,03,48	
003	Training		3,02		3,02	
102	Assistance to Universities for					
	Technical Education	33,37,96	17,50,00	•••	50,87,96	
104	Assistance to Non-Government					
	Technical Colleges and Institutes	55,29	20,00	•••	75,29	
105	Polytechnics	81,29,27	60,93,58	•••	1,42,22,85	
106	Book Promotion		3,00	•••	3,00	
107	Scholarships	1,11,74	1,50,48	•••	2,62,22	
112	Engineering/Technical Colleges	1.70.41			1.70.41	
	and Institutes	1,70,41	•••	•••	1,70,41	
	Total, 2203	1,21,64,61	80,63,62		2,02,28,23	
2204	Sports and Youth Services -					
001	Direction and Administration	85,04	52,00,13		52,85,17	
101	Physical Education	1,33,54			1,33,54	
102	Youth Welfare Programmes					
	for Students	23,87,01	73,96		24,60,97	
104	Sports and Games	9,68,01	21,04,20		30,72,21	

		Actuals for 2006-2007				
	Heads	Non-Plan	Plan	Centrally Sponsored Schemes	Total	
		Charged	Charged	Charged		
		Voted	Voted <i>In Thousands</i>	Voted Of Pupage)		
	PART I - CONSOLIDATED FUND-(		In Inousanas	oj Kupees)		
	Expenditure Heads (Revenue Account)					
В.	Social Services-(Contd.)	, (conta.)				
(a)	Education, Sports, Art and Culture-(Co.	ntd.)				
2204	Sports and Youth Services -(Concld.)	,				
789	Special Component Plan for					
	Scheduled Castes		13,10,00		13,10,00	
796	Tribal Area Sub-plan		8,02,35		8,02,35	
	Total, 2204	35,73,60	94,90,64	•••	1,30,64,24	
2205	Art and Culture-					
001	Direction and Administration-	56,84	3,08,40		3,65,24	
101	Fine Arts Education	3,28,65	53,14	•••	3,81,79	
102	Promotion of Arts and Culture	87,60	1,35,27	•••	2,22,87	
103 104	Archaeology Archives	4,31,95	30,29	7 10	4,62,24	
104	Public Libraries	2,86,58 32,53,30	11,19 56,40	7,18	3,04,95 33,09,70	
103	Museums	2,01,58	13,42	•••	2,15,00	
789	Special Component Plan for	2,01,36	13,42	•••	2,13,00	
707	Scheduled Castes		36,29	•••	36,29	
796	Tribal Area Sub-plan		15,77		15,77	
	· · · · · · · · · · · · · · · · · · ·					
	Total, 2205	46,46,50	6,60,17	7,18	53,13,85	
	Total, (a) Education, Sports,	59,00	25	•••		
	Art and Culture	53,36,89,29	6,38,83,36	59,29,72	50,35,61,62	
(b)F	lealth and Family Welfare-					
2210	Medical and Public Health-					
01	Urban Health Services-Allopathy-					
001	Direction and Administration	33,05,70			33,05,70	
003	Training	7,07	1,00	•••	8,07	
102	Employees State	72.05.70	4.02.24		77.00.04	
100	Insurance Scheme	73,05,70	4,92,34	•••	77,98,04	
109	School Health Scheme	1,14,31	07.00.62	•••	1,14,31	
110	Hospitals and Dispensaries	4,50,09,18	97,90,63	•••	5,47,99,81	

	_	Actuals for 2006-2007				
		Non-Plan	Plan	Centrally Spon-	Total	
	Heads	Changad	Changed	sored Schemes		
		<b>Charged</b> Voted	Charged Voted	<b>Charged</b> Voted		
			In Thousands			
PART	I - CONSOLIDATED FUND-(Contd.)					
_	Expenditure Heads (Revenue Account)	-(Contd.)				
В.						
(b)	Health and Family Welfare (Contd.)					
2210	Medical and Public Health-(Contd.)					
789	Special Component Plan for					
	Scheduled Castes		7,91,18		7,91,18	
796	Tribal Area Sub-plan	•••	3,14,02	•••	3,14,02	
	Total, 01	5,57,41,96	1,13,89,17		6,71,31,13	
02	Urban Health Services-Other					
	Systems of Medicine-					
001	Direction and Administration	3,58,98			3,58,98	
003	Training	3,53			3,53	
101	Ayurveda	15,80,88		2,07,22	17,88,10	
102	Homoeopathy	10,39,95		1,07,95	11,47,90	
103	Unani	11,27,32	18,17	81,59	12,27,08	
	Total, 02	41,10,66	18,17	3,96,76	45,25,59	
02	D 111 14 C ' All 4					
03	Rural Health Services-Allopathy -	2.49.72.62	10.02.74		2.50.66.27	
103	Primary Health Centres	2,48,72,63	10,93,74	•••	2,59,66,37	
110	Hospitals and Dispensaries	52,78	•••	•••	52,78	
789	Special Component Plan for Scheduled Castes		<i>C</i> 1 <i>E</i> 0		C1 FC	
706		•••	61,50	•••	61,50	
796	Tribal Area Sub-plan	•••	1,54,47	•••	1,54,47	
	Total, 03	2,49,25,41	13,09,71	•••	2,62,35,12	
	_					

			Actuals fo	r 2006-2007	
	Heads	Non-Plan  Charged	Plan Charged	Centrally Sponsored Schemes Charged	Total
		Voted	Voted	Voted	
			In Thousands		
	PART I - CONSOLIDATED FUND-(	Contd.)			
	Expenditure Heads (Revenue Account				
В.	*	, , ,			
(b)	Health and Family Welfare-(Contd.)				
2210	Medical and Public Health-(Contd.)				
04	Rural Health Services-Other				
	Systems of Medicine-				
101	Ayurveda	12,93,33		•••	12,93,33
102	Homeopathy	7,72,76			7,72,76
103	Unani	1,97,03		97	1,98,00
	Total, 04	22,63,12	•••	97	22,64,09
05	Medical Education, Training				
	and Research-				
101	Ayurveda	6,96,70	4,82	1,32,16	8,33,68
102	Homeopathy	6,67,51	66,40	1,00,63	8,34,54
103	Unani	3,63,51	•••	(-)2,42	3,61,09
105	Allopathy	90,28,98	39,85,77	•••	1,30,14,75
200	Other Systems	2,49,00	40,36	21,50	3,10,86
789	Special Component Plan For				
	Scheduled Castes	•••	2,95,49	•••	2,95,49
796	Tribal Areas Sub-Plan	•••	83,20	•••	83,20
	Total, 05	1,10,05,70	44,76,04	2,51,87	1,57,33,61
06	Public Health-				
001	Direction and Administration	3,74	•••	•••	
		72,29,69	10,68,32	•••	83,01,75
003	Training	1,50,66	4,53	•••	1,55,19
101	Prevention and Control of diseases	1,81	•••	•••	
		1,38,48,65	33,62,91	42,45	1,72,55,82
104	Drug Control	6,15,69	5,12	•••	6,20,81
106	Manufacture of Sera/Vaccine	16,47,65	•••		16,47,65
107	Public Health Laboratories	•••	4,80	•••	4,80
113	Public Health Publicity	1,47,54	•••	•••	1,47,54
789	Special Component Plan for				
	Scheduled Castes	•••	3,22,62	•••	3,22,62
796	Tribal Area Sub-plan		75,97		75,97
	Total, 06	5,55	•••	•••	
		2,36,39,88	48,44,27	42,45	2,85,32,15

		Actuals for 2006-2007				
		Non-Plan	Plan	Centrally Spo		
	Heads			sored Scheme	es	
		Charged Voted	<b>Charged</b> Voted	Charged		
	DART L. CONGOLIDATED FUND.		In Thousands	Voted of Runees)		
	PART I - CONSOLIDATED FUND-(	Conta.)	In Thousands	of Rupees)		
D	Expenditure Heads (Revenue Account)	)-(Conta.)				
B. (b)	Social Services-(Contd.) Health and Family Welfare-(Concld.)					
(b) 2210	Medical and Public Health-(Concld.)					
80	General -					
004	Health Statistics & Evaluation	46,54			46,54	
800	Other Expenditure	49,78,68	70	•••	49,79,38	
000	Other Experientare	42,70,00	70	•••	42,72,30	
	Total, 80	50,25,22	70		50,25,92	
	Total, 2210	5,55	•••	•••		
	,	12,67,11,95	2,20,38,06	6,92,05	14,94,47,61	
2211	Family Welfare-					
001	Direction and Administration		18,40,93	18,88,47	37,29,40	
003	Training			9,46,92	9,46,92	
101	Rural Family Welfare Services		93,31,29	1,38,55,24	2,31,86,53	
102	Urban Family Welfare Services			7,55,05	7,55,05	
103	Maternity and Child Health	2,94,64	1,19,47	9,19,58	13,33,69	
104	Transport		13,41,44	59,39	14,00,83	
105	Compensation	•••	12,42,85	•••	12,42,85	
108	Selected Area Programme (including					
	India Population Project)		12,33,79		12,33,79	
200	Other Services and Supplies		12,06,58	2,27,82	14,34,40	
789	Special Component Plan for		1.04.06		1.04.06	
706	Scheduled Castes	•••	1,84,96	•••	1,84,96	
796	Tribal Area Sub-plan	•••	4,96,59	•••	4,96,59	
	Total, 2211	2,94,64	1,69,97,90	1,86,52,47	3,59,45,01	
	Total, (b) Health and Family	5,55				
	Welfare	12,70,06,59	3,90,35,96	1,93,44,52	18,53,92,62	

		Actuals for 2006-2007				
	-	Non-Plan	Plan	Centrally Spon-	Total	
	Heads	Characa d	Charan I	sored Schemes		
		Charged	Charged	Charged		
		Voted	Voted <i>In Thousands</i>	Voted (of Pungas)		
		`	In Inousanas	oj Kupees)		
	PART I - CONSOLIDATED FUND-(C	*				
	Expenditure Heads (Revenue Account)	-(Contd.)				
В.	Social Services-(Contd.)					
(c)	Water Supply, Sanitation, Housing					
	and Urban Development-					
2215	Water Supply and Sanitation-(Concld.)					
01	Water Supply					
001	Direction and Administration	19,40,91			19,40,91	
101	Urban Water Supply Programmes	1,86,40	23,36,19	2,00	25,24,59	
102	Rural Water Supply Programmes	33,87,45	1,45,64,20	9,03,23	1,88,54,88	
190	Assistance to Public Sector					
	and Other Undertakings		2,40,18,60	•••	2,40,18,60	
196	Assistance to Zilla Parishads	6,17,41	1,68,42,15	7,85,24	1,82,44,80	
198	Assistance to Gram Panchayats			2,92,51,48	2,92,51,48	
789	Special Component Plan for					
	Scheduled Castes		7,59,03		7,59,03	
796	Tribal Area Sub-plan	•••	1,51,80	•••	1,51,80	
	Total, 01	61,32,17	5,86,71,97	3,09,41,95	9,57,46,09	
02	Sewerage and Sanitation-					
105	Sanitation Services		13,46,62		13,46,62	
107	Sewerage Services		21,00,00	•••	21,00,00	
191	Assistance to Local Bodies,		,,		,,	
	and Municipalities etc.	21,25,00	13,89,38		35,14,38	
	Total, 02	21,25,00	48,36,00		69,61,00	
	Total, 2215	82,57,17	6,35,07,97	3,09,41,95	10,27,07,09	

	Actuals			als for 2006-2007		
	Heads	Non-Plan	Plan	Centrally Sponsored Schemes	Total	
		Charged	Charged	Charged		
		Voted	Voted In Thousands	Voted Of Pungas)		
	DADE I CONCOLIDADED FUND (		In Thousanas	oj Kupees)		
	PART I - CONSOLIDATED FUND-(C					
D	Expenditure Heads (Revenue Account)	-(Conta.)				
B. (c)	Social Services-(Contd.) Water Supply, Sanitation,					
(0)	Housing and Urban Development-(Con-	td )				
2216	Housing and Groan Development-(Con-	id.)				
02	Urban Housing -					
190	Assistance to Public Sector					
-, -	and other Undertakings		26,09,88	•••	26,09,88	
789	Special Component Plan for		,,,,,,,		,,,,,,,	
	Scheduled Castes	•••	1,91,97	•••	1,91,97	
796	Tribal Area Sub-plan		78,21		78,21	
	Total, 02		28,80,06	•••	28,80,06	
03	Rural Housing-					
101	Weaker Section Housing					
	Programme		3,16,10,36		3,16,10,36	
789	Special Component Plan for					
	Scheduled Castes		59,24,50		59,24,50	
796	Tribal Areas Sub-plan		24,43,84		24,43,84	
800	Other Expenditure	•••	93,75,00		93,75,00	
	Total, 03		4,93,53,70		4,93,53,70	
05	General Pool Accommodation					
053	Maintenance and Repairs	1,47,12	•••	•••		
	•	13,72,91	•••		15,20,03	
	Total, 05	1,47,12	•••	•••		
		13,72,91	•••	•••	15,20,03	
	Total, 2216	1,47,12	•••	•••		
		13,72,91	5,22,33,76	•••	5,37,53,79	

			Actuals for	r 2006-2007	
	Heads	Non-Plan	Plan	Centrally Spon- sored Schemes	Total
		<b>Charged</b> Voted	<b>Charged</b> Voted	<b>Charged</b> Voted	
			In Thousands		
	PART I - CONSOLIDATED FUND-(	Contd.)			
	Expenditure Heads (Revenue Account)				
В.	-				
(c)	Water Supply, Sanitation,				
	Housing and Urban Development-(Con	ıcld.)			
2217	Urban Development-				
05	Other Urban Development				
	Schemes-				
001	Direction and Administration	5,49,94	10,13		5,60,07
	Total, 05	5,49,94	10,13		5,60,07
80	General-				
001	Direction and Administration	4,00,20	2,02,25		6,02,45
003	Training		7,00	•••	7,00
191	Assistance to Local Bodies, Corporation Urban Development Authorities, Town				
	Improvement Boards etc.	1,58,69,11	7,44,51,65	2,04,43	9,05,25,19
789	Special Component Plan for				
	Scheduled Castes		97,63,37	•••	97,63,37
796	Tribal Area Sub-plan		40,07,07		40,07,07
800	Other Expenditure	17,25,72	89,35		18,15,07
	Total, 80	1,79,95,03	8,85,20,69	2,04,43	10,67,20,15
	Total, 2217	1,85,44,97	8,85,30,82	2,04,43	10,72,80,22
	Total, (c) Water Supply, Sanitation,	1,47,12	•••	•••	
	Housing and Urban Development	2,81,75,05	20,42,72,55	3,11,46,38	26,37,41,10
/ <b>1</b> \					
(d)	Information and Broadcasting-				
2220	Information and Publicity-				
01	Films - Production of Films	1 70 16			1 70 16
105	Production of Films	1,78,16	•••		1,78,16
	Total, 01	1,78,16			1,78,16

	Actuals for 2006-2007				
	Heads	Non-Plan	Plan	Centrally Sponsored Schemes	Total
		Charged	Charged	Charged	
		Voted	Voted	Voted	
			n Thousands	of Kupees)	
	PART I - CONSOLIDATED FUND-(Co				
	Expenditure Heads (Revenue Account)-(	Contd.)			
В.	Social Services-(Contd.)				
(d)	Information and Broadcasting-(Concld.)				
2220	Information and Publicity-(Concld.)				
60	Others-				
001	Direction and Administration	18,56,93(B)	58,30	•••	19,15,23
003	Research and Training in	40	2 22 07		
101	Mass Communication	42	3,22,85		3,23,27
101	Advertising and	10.0 = 70			100 - 70
100	Visual Publicity	43,06,53	•••		43,06,53
103	Press Information Services	62,74	•••	•••	62,74
789	Special Component Plan for		=2.45		=0.44
<b>5</b> 0.6	Scheduled Castes		73,46	•••	73,46
796	Tribal Areas Sub-plan		29,39	•••	29,39
800	Other Expenditure	2,55,57	•••	•••	2,55,57
	Total, 60	64,82,19	4,84,00		69,66,19
	Total, 2220	66,60,35	4,84,00		71,44,35
	Total, (d) Information and				
	Broadcasting	66,60,35	4,84,00		71,44,35
(e)	Welfare of SCs, STs and other BCs-				
2225	Welfare of Scheduled Castes, Scheduled				
	Tribes and Other Backward Classes-				
01	Welfare of Scheduled Castes-				
001	Direction and Administration	24,54,01	27,88		24,81,89
102	Economic Development	12,16	5,99,94	51,42,79	57,54,89
190	Assistance to Public Sector				
	and Other Undertakings	73,92			73,92
277	Education	3,06,94,98	2,15,22,70	1,84,68,73	7,06,86,41
283	Housing	•••	64,05(	(e)	
	-		1,23,19,32		1,23,83,37
800	Other Expenditure	6,11,51	6,18,42	2,62,92	14,92,85
	Total, 01	•••	64,05	•••	

⁽B) Excludes Rs1,71 thousand (charged) met out of advance from the Contingency Fund during the year 2005-06 but not recouped to the fund till the close of the year.

⁽e) Includes Rs62,58 thousand (charged) met out of advance from the Contingency Fund during the year 2005-06 and recouped to the fund during the year 2006-07.

			Actuals for	r 2006-2007	
		Non-Plan	Plan	Centrally Spon-	Total
	Heads	Chanad	Chanad	sored Schemes	
		<b>Charged</b> Voted	<b>Charged</b> Voted	<b>Charged</b> Voted	
			In Thousands		
	PART I - CONSOLIDATED FUND-(0			<i>J</i> 1 /	
	Expenditure Heads (Revenue Account)				
В.	Social Services-(Contd.)	, (201141)			
(e)	Welfare of SCs, STs and other BCs-(C	ontd.)			
2225	Welfare of Scheduled Castes, Scheduled	*			
	Tribes and Other Backward Classes-(C				
02	Welfare of Scheduled Tribes-	,			
001	Direction and Administration	9,96,99	12,52,27		22,49,26
003	Training	43,59	•••	•••	43,59
102	Economic Development	3,02,52	1,28,34,77	9,29,43	1,40,66,72
190	Assistance to Public Sector	, ,	, , ,	, ,	, , ,
	and Other Undertakings	18,13,21	4,69,10	1,20,00	24,02,31
277	Education	1,16,61,37	1,48,98,96	43,83,76	3,09,44,09
282	Health	2,98,38	23,75	•••	3,22,13
800	Other Expenditure	40,18	23,81	19,39	83,38
911	Deduct-Recoveries of			·	
	Overpayments	(-)1,00	•••		(-)1,00
	Total, 02	1,51,55,24	2,95,02,66	54,52,58	5,01,10,48
03	Welfare of Backward Classes-				
001	Direction and Administration	10,46,88	1,39,37		11,86,25
003	Training	51	1,5,5,	•••	51
102	Economic Development	6,49	42,50,00	•••	42,56,49
190	Assistance to Public Sector	2,12	,,		,, -,
	and Other Undertakings	53,50	83,88	•••	1,37,38
277	Education	1,51,91,47	1,65,64,44	12,27,15	3,29,83,06
283	Housing	•••	50,00	•••	50,00
911	Deduct-Recoveries of		•		•
	Overpayments	(-)1,67	(-)99,40		(-)1,01,07
	Total, 03	1,62,97,18	2,09,88,29	12,27,15	3,85,12,62

			Actuals for	r 2006-2007	
	Heads	Non-Plan	Plan	Centrally Sponsored Schemes	Total
	110005	<b>Charged</b> Voted	<b>Charged</b> Voted	Charged Voted	
			In Thousands		
	PART I - CONSOLIDATED FUND-	(Contd.)			
	Expenditure Heads (Revenue Account	t)-(Contd.)			
В.	Social Services-(Contd.)				
(e)	Welfare of SCs, STs and other BCs-(C				
2225	Welfare of Scheduled Castes, Schedul				
	Tribes and Other Backward Classes-(Control of the Control of the C	Concld.)			
80	General-				
001	Direction and Administration	1,30,45		•••	1,30,45
101	Welfare of denotified and				
	other nomadic tribes	1,57,69		•••	1,57,69
800	Other Expenditure	1,07,32	52,03,91	•••	53,11,23
	Total, 80	3,95,46	52,03,91		55,99,37
	Total, 2225	•••	64,05	•••	
		6,56,94,46	9,07,83,12	3,05,54,17	18,70,95,80
	Total, (e) Welfare of SCs,	•••	64,05	•••	
	STs and other BCs	6,56,94,46	9,07,83,12	3,05,54,17	18,70,95,80
(f)	Labour and Labour Welfare-				
2230	Labour and Employment-				
01	Labour-				
001	Direction and Administration	19,28,67	2,29,22		21,57,89
101	Industrial Relations	3,91,21	18		3,91,39
102	Working Conditions and Safety	7,84,54	7,98	16,83	8,09,35
103	General Labour Welfare	50,21			50,21
	Total, 01	31,54,63	2,37,38	16,83	34,08,84
02	Employment Service-				
001	Direction and Administration	3,05,55		5,30	3,10,85
003	Training	1,28	•••		1,28
101	Employment Services	8,37,63	17,61	•••	8,55,24
102	Assistance to the Urban poor	13	9,05		9,18
789	Special Component Plan		,,,,,		- ,- 9
. 02	for Scheduled Castes		6,44,20		6,44,20
	Total, 02	11,44,59	6,70,86	5,30	18,20,75

		Actuals for 2006-2007				
	Heads	Non-Plan  Charged	Plan  Charged	Centrally Sponsored Schemes Charged	Total	
		Voted	Voted In Thousands	Voted of Pungas)		
	PART I - CONSOLIDATED FUND-(Co		In Inousanas	oj Kupees)		
	Expenditure Heads (Revenue Account)-(					
В.	Social Services-(Contd.)	<i></i>				
(f)	Labour and Labour Welfare - (Concld.)					
2230	Labour and Employment-(Concld.)					
03	Training-					
001	Direction and Administration		30,46		30,46	
101	Industrial Training Institutes	49	•••	•••		
	_	30,07,93	5,82,82	21,62	36,12,86	
102	Apprenticeship Training	2,93,75	19,27		3,13,02	
789	Special Component Plan for					
	Scheduled Castes		2,93	•••	2,93	
796	Tribal Area Sub-plan	•••	66,93		66,93	
	Total, 03	49	•••	•••		
		33,01,68	7,02,41	21,62	40,26,20	
	Total, 2230	49	•••	•••		
		76,00,90	16,10,65	43,75	92,55,79	
	Total, (f) Labour and	49	•••	•••		
	Labour Welfare	76,00,90	16,10,65	43,75	92,55,79	
(g)	Social Welfare and Nutrition-					
2235	Social Security and Welfare-					
01	Rehabilitation-					
105	Repatriates from Sri Lanka	(-)8			(-)8(	
140	Rehabilitation of Repatriates					
	from other Countries	4,76	•••		4,76	
	Total, 01	4,68			4,68	
02	Social Welfare-					
001	Direction and Administration		1,87		1,87	
003	Training	8,22			8,22	
101	Welfare of handicapped	10,28,27	55,14,08		65,42,35	
102	Child Welfare	15,78,56	34,80,72	2,03,50,61	2,54,09,89	
103	Women's Welfare	11,01,86	2,93,68	•••	13,95,54	
104	Welfare of aged, Infirm					
	and Destitute	7,76,16	53,91		8,30,07	
106	Correctional Services	65,47	•••	•••		
		8,13,62	53,93	10,64	9,43,66	

^(#) Reasons for minus figure not intimated by the Department.

		Actuals for 2006-2007				
	Heads	Non-Plan	Plan	Centrally Spon- sored Schemes	Total	
		<b>Charged</b> Voted	Charged Voted	Charged Voted		
			n Thousands			
	PART I - CONSOLIDATED FUND-(C			<i>J</i> 1 /		
	Expenditure Heads (Revenue Account)-					
В.		(Contai)				
(g)	Social Welfare and Nutrition- (Contd.)					
2235	Social Security and Welfare-(Contd.)					
02	Social Welfare-(Concld.)					
789	Special Component Plan for					
	Scheduled Castes	•••	56,48,19	•••	56,48,19	
796	Tribal Area Sub-plan	•••	2,91,76	15,87,04	18,78,80	
911	Deduct-Recoveries of		, ,	, ,	, ,	
	Overpayments	(-)7,72		(-)1,98	(-)9,70	
	Total, 02	65,47	•••	•••		
	_	52,98,97	1,53,38,14	2,19,46,31	4,26,48,89	
03	National Social Assistance					
	Programme-					
101	National Old Age Pension					
	Scheme (NOAPS)		4,34,75,24		4,34,75,24	
	_					
	Total, 03	•••	4,34,75,24	•••	4,34,75,24	
60	Other Social Security and Welfare					
	programmes-					
003	Training	27		•••	27	
102	Pensions under Social Security					
	Schemes	(-)6,65(#)	64,19,77	•••	64,13,12	
104	Deposit Linked Insurance					
	Scheme - Govt. P.F.	4,26,13			4,26,13	
105	Government Employees					
	Insurance Scheme	11,62,53		•••	11,62,53	
107	Swatantrata Sainik Samman					
	Pension Scheme	2,48,14		•••	2,48,14	
200	Other Programmes	22,47,77	2,18,08,12	(-)1(#)	2,40,55,88	
789	Special Component Plan for					
	Scheduled Castes		54,56		54,56	

^(#) Reasons for minus figure not intimated by the Department.

		Actuals for 2006-2007				
	Heads	Non-Plan	Plan	Centrally Spon- sored Schemes	Total	
	Touds	Charged	Charged	Charged		
		Voted	Voted	Voted		
		(	In Thousands	of Rupees)		
	PART I - CONSOLIDATED FUND-(	Contd.)				
	Expenditure Heads (Revenue Account)	-(Contd.)				
В.	Social Services-(Contd.)					
(g)	Social Welfare and Nutrition-(Contd.)					
2235	Social Security and Welfare-(Concld.)					
902	Deduct-Amount met from AP					
	Life Insurance Fund	(-)10,69,22	•••	•••	(-)10,69,22	
903	Deduct-Amount met from the					
	Group Insurance Fund	(-)93,31			(-)93,31	
	Total, 60	29,15,66	2,82,82,45	(-)1	3,11,98,10	
	Total, 2235	65,47	•••	•••		
		82,19,31	8,70,95,83	2,19,46,30	11,73,26,91	
2236	Nutrition-					
02	Distribution of Nutritious					
	food and beverages-					
101	Special Nutrition Programmes	8,73,52	1,54,19,45		1,62,92,97	
789	Special Component Plan for					
	Scheduled Castes		31,59,00		31,59,00	
796	Tribal Area Sub-plan		12,75,11		12,75,11	
800	Other Expenditure	6,99,01,00	•••		6,99,01,00	
	Total, 02	7,07,74,52	1,98,53,56		9,06,28,08	
	Total, 2236	7,07,74,52	1,98,53,56		9,06,28,08	
2245	Relief on account of Natural Calamities	S-				
01	Drought-					
101	Gratuitous Relief	5,81,32			5,81,32	
102	Drinking Water Supply	90,89,27	•••	•••	90,89,27	
104	Supply of Fodder	95,19			95,19	
282	Public Health	81,49			81,49	
800	Other Expenditure	8,29,66			8,29,66	
	Total, 01	1,06,76,93	•••		1,06,76,93	

			Actuals fo	or 2006-2007	
	Heads	Non-Plan	Plan	Centrally Spon- sored Schemes	Total
		<b>Charged</b> Voted	<b>Charged</b> Voted	Charged Voted	
			In Thousands		
	PART I - CONSOLIDATED FUND-	(Contd.)			
	Expenditure Heads (Revenue Account				
В.	Social Services-(Contd.)				
(g)	Social Welfare and Nutrition-(Contd.)				
2245	Relief on account of Natural Calamitic	es-(Contd.)			
02	Floods, Cyclones etc(Concld.)				
101	Gratuitous Relief	2,30,70,46	•••	•••	2,30,70,46
104	Supply of Fodder	(-)1,29			(-)1,29(#
105	Veterinary Care	5,29,84	•••	•••	5,29,84
106	Repairs and restoration of	, ,			
	damaged roads and bridges	1,05,68,91		•••	1,05,68,91
109	Repairs and restoration of	, , ,			, , ,
	damaged water supply,				
	drainage and sewerage works	1,00,00			1,00,00
110	Assistance for repairs and	, ,			, ,
	restoration of damaged water supply,				
	drainage and sewerage works	(-)70			(-)70(
111	Ex-gratia payments to	( ). •			( )
	bereaved families	40,88			40,88
112	Evacuation of population	11,88,18	•••	•••	11,88,18
113	Assistance for repairs/	,,			,,
	reconstruction of Houses	63,80,67		•••	63,80,67
114	Assistance to Farmers for	,,			,,
	purchase of Agricultural inputs	59,53,81	•••		59,53,81
115	Assistance to Farmers to clear	, ,			, ,
	sand/silt/salinity from land	58,80			58,80
117	Assistance to Farmers for	,			,
	purchase of livestock	7,44			7,44
118	Assistance for Repairs/	.,			,,
	Replacement of damaged boats				
	and equipment for fishing	(-)30,04			(-)30,04(#
120	Assistance to owners of salt works	1			1
122	Repairs and restoration of				
	damaged Irrigation and				
	flood control works	13,19,63		•••	13,19,63
193	Assistance to Local Bodies and	,,			,,
-,-	other Non-government Bodies/				
	Institutions	86,24,83		•••	86,24,83
282	Public Health	2,08,39	•••		2,08,39
800	Other Expenditure	21,31,52	•••	•••	21,31,52
	Total, 02	6,01,51,34	•••	•••	6,01,51,34

^(#) Reasons for minus figure not intimated by the Department.

			Actuals for	2006-2007	
	Heads	Non-Plan  Charged  Voted	Plan  Charged  Voted	Centrally Sp sored Schem Charged Voted	
B. (g) 2245 05 101	PART I - CONSOLIDATED FUND-( Expenditure Heads (Revenue Account Social Services-(Contd.) Social Welfare and Nutrition-(Concld.) Relief on account of Natural Calamitie Calamity Relief Fund- Transfer to Reserve Funds and Deposit Accounts - Calamity	(Contd.) )-(Contd.)	In Thousands	ој кирееѕ)	
901	Relief Fund Deduct- Amount met from	6,28,85,71		•••	6,28,85,71
<i>7</i> 01	Calamity Relief Fund	(-)6,28,85,71			(-)6,28,85,71
	Total, 05				
80 001 003 102	General- Direction and Administration Training Management of Natural Disasters, Contingency Plans in disaster prone area	1,01,09 9,07 82,31			1,01,09 9,07 82,31
	Total, 80	1,92,47			1,92,47
	Total, 2245	7,10,20,74			7,10,20,74
	Total, (g) Social Welfare and Nutrition	<b>65,47</b> 15,00,14,57	10,69,49,39	2,19,46,30	27,89,75,73
(h) 2250 102 902	Others- Other Social Services- Administration of Religious and Charitable Endowments Acts Deduct - Amount met from Religious and Charitable Endowments Fund	17,78,14			17,78,14
	Total, 2250	•••		•••	•••

			Actuals for	r 2006-2007	
	** .	Non-Plan	Plan	Centrally Spo	
	Heads	<b>Charged</b> Voted	Charged Voted	sored Schem Charged Voted	es
	DADT I CONCOLIDATED ELIND	(Contd.)	In Thousands	of Rupees)	
	PART I - CONSOLIDATED FUND- Expenditure Heads (Revenue Accoun				
В.	Social Services-(Concld.)	t)-(Contu.)			
(h)	Others-(Concld.)				
2251	Secretariat-Social Services-				
090	Secretariat	17,25,56	38,31	1,86	17,65,73
	Total, 2251	17,25,56	38,31	1,86	17,65,73
	Total, (h) Others	17,25,56	38,31	1,86	17,65,73
	Total, B. Social Services	2,77,63	64,30	•••	
		92,05,66,77	50,70,57,34	10,89,66,70	153,69,32,74
C.	Economic Services-				
(a)	Agriculture and Allied Activities-				
2401	Crop Husbandry-				
001	Direction and Administration	88	•••	•••	
		1,13,16,59	23,02,57		1,36,20,04
003	Training	4,92		19,98	24,90
102	Food Grain Crops			1,30,60	1,30,60
103	Seeds			2,98,16	2,98,16
108	Commercial Crops	•••	11,62,84	21,00,82	32,63,66
110	Crop Insurance	•••	1,88,05,02		1,88,05,02
112	Development of Pulses	•••	28,55	86,40	1,14,95
114 119	Development of Oil Seeds Horticulture and Vocatable Crops	6,01,79	3,93,48	21,48,46	25,41,94
789	Horticulture and Vegetable Crops Special Component Plan for	0,01,79	15,31,84	9,42	21,43,05
707	Scheduled Castes		3,68,22	12,72,08	16,40,30
796	Tribal Area Sub-plan		1,55,27	5,29,98	6,85,25
800	Other Expenditure		39,05,92	46,41,28	85,47,20
	Total, 2401	88	•••	•••	
		1,19,23,30	2,86,53,71	1,12,37,18	5,18,15,07

			Actuals fo	r 2006-2007	
		Non-Plan	Plan	Centrally Spon-	Total
	Heads	<b>Charged</b> Voted	Charged Voted	sored Schemes Charged Voted	
		(	In Thousands	of Rupees)	
	PART I - CONSOLIDATED FUND-(	Contd.)			
	Expenditure Heads (Revenue Account	)-(Contd.)			
C.	Economic Services-(Contd.)				
(a)	Agriculture and Allied Activities-(Cont	d.)			
2402	Soil and Water Conservation-				
101	Soil Survey and Testing	4,14,63			4,14,63
102	Soil Conservation	11,85,07	7,28	75,75	12,68,10
789	Special Component Plan				
	for Scheduled Castes		9,59	90,94	1,00,53
796	Tribal Areas Sub-Plan	•••	15,63	1,74,99	1,90,62
	Total, 2402	15,99,70	32,50	3,41,68	19,73,88
2403	Animal Husbandry-				
001	Direction and Administration	2,00,33,91			2,00,33,91
003	Training	4,19			4,19
101	Veterinary Services and	.,22			.,->
101	Animal Health	12,63,24	10,08,73	6,03,33	28,75,30
102	Cattle and Buffalo Development	66,28	5,96,65	•••	6,62,93
104	Sheep and Wool Development	9,77	5,70,55		5,80,32
105	Piggery Development	23,18	•••		23,18
107	Fodder and Feed Development	4,60	2,41,22		2,45,82
108	Insurance of Livestock and Poultry	•••	7,00,64	•••	7,00,64
113	Administrative Investigation		- , , -		. , , .
	and Statistics		10,84	1,41,72	1,52,56
789	Special Component Plan for		-,-	, ,	<i>y- y-</i> -
	Scheduled Castes		3,45,39	•••	3,45,39
796	Tribal Area Sub-plan		1,48,39	•••	1,48,39
800	Other Expenditure	•••	•••	94,00	94,00
	Total, 2403	2,14,05,17	36,22,41	8,39,05	2,58,66,63
2405	Fisheries-				
001	Direction and Administration	52			
001	Direction and Administration	19,59,71	9,62	•••	19,69,85
003	Training	92		•••	92
101	Inland fisheries	1,04,30	2,56,52	3,08,25	6,69,07
101	Estuarine/Brackish water Fisheries		2,30,32 47,47		47,47
102	Marine Fisheries	•••	4,14,73	65,29	4,80,02
109	Extension and Training	•••	19,81	4,00	23,81
120	Fisheries Co-operatives	•••	39,80	•	39,80
789	Special Component Plan	•••	39,00	•••	37,00
109	for Scheduled Castes		62,87		62,87
796	Tribal Area Sub-plan	•••	26,58	•••	26,58
130	Titoai Area Suo-pian	•••	20,36	•••	20,38

			Actuals for	r 2006-2007	
	_	Non-Plan	Plan		Total
	Heads	Charged	Charged	sored Schemes Charged	
		<b>Charged</b> Voted	<b>Charged</b> Voted	Voted	
			In Thousands		
	PART I - CONSOLIDATED FUND-(C	Contd.)			
	Expenditure Heads (Revenue Account)-				
C.	Economic Services-(Contd.)				
(a)	Agriculture and Allied Activities-(Contd	.)			
2405	Fisheries-(Concld.)				
800	Other Expenditure		4,97,23	68,19	5,65,42
911	Deduct - Recoveries of				
	Overpayments	(-)5,40			(-)5,40
	Total, 2405	52	•••	•••	
	_	20,59,53	13,74,63	4,45,73	38,80,41
2406	Forestry and Wild Life-				
01	Forestry-				
001	Direction and Administration	1,35,77,26	2,49,88	•••	1,38,27,14
003	Education and Training	1,27,48	3,95	•••	1,31,43
070	Communications and Buildings	73,80	•••	•••	73,80
101	Forest Conservation,				
	Development and Regeneration		86,56,48	1,00,91	87,57,39
102	Social and Farm Forestry		8,17		8,17
789	Special Component Plan for				
	Scheduled Castes	•••	15,07,36	11	15,07,47
796	Tribal Area Sub-plan		20,59,14	5	20,59,19
	Total, 01	1,37,78,54	1,24,84,98	1,01,07	2,63,64,59
02	Environmental Forestry and Wild Life-				
	Wild Life Preservation	10,59,77	1,35,50	2,26,86	14,22,13
111	Zoological Parks	1,79,87	66,36	•••	2,46,23
112	Public Gardens	4,56,10	1,68,95		6,25,05
789	Special Component Plan for				
	Scheduled Castes		12,26	12,56	24,82
796	Tribal Area Sub-plan		4,13	6,66	10,79
	Total, 02	16,95,74	3,87,10	2,46,08	23,29,02
	Total, 2406	1,54,74,28	1,28,72,18	3,47,15	2,86,93,61

			Actuals for	r 2006-2007	
	Heads	Non-Plan	Plan	Centrally Spon- sored Schemes	Total
		Charged	Charged	Charged	
		Voted	Voted	Voted	
	DADE I CONCOLIDATED ELINDAC		In Thousands	of Rupees)	
	PART I - CONSOLIDATED FUND-(Co				
C.	Expenditure Heads (Revenue Account)-( Economic Services-(Contd.)	Coma.)			
(a)	Agriculture and Allied Activities-(Contd.)				
2415	Agricultural Research	•			
2413	and Education-				
01	Crop Husbandry-				
120	Assistance to other Institutions	1,17,58,37	10,50,00		1,28,08,37
	Total, 01	1,17,58,37	10,50,00	•••	1,28,08,37
03	Animal Husbandry				
277	Education	26,82,70	9,60,00		36,42,70
211	- Laucation	20,02,70	<u> </u>	•••	50,72,70
	Total, 03	26,82,70	9,60,00		36,42,70
	_				
	Total, 2415	1,44,41,07	20,10,00	•••	1,64,51,07
2425	Co-operation-				
001	Direction and Administration	61,67,14	8,44,46		70,11,60
003	Training	2,05,84	20,61		2,26,45
105	Information and Publicity	•••	7,20	•••	7,20
107	Assistance to Credit		•		
	Co-operatives	65,00,00		10,00	65,10,00
108	Assistance to other				
	Co-operatives			7,74,02	7,74,02
	Total, 2425	1,28,72,98	8,72,27	7,84,02	1,45,29,27
2425					
2435	Other Agricultural Programmes-				
01	Marketing and quality control-	6.02.24			c 02 24
001	Direction and Administration	6,02,24	•••	•••	6,02,24
	Total, 01	6,02,24	•••		6,02,24
	Total, 2435	6,02,24			6,02,24
	Total, (a) Agriculture and	1,40			
	Allied Activities	8,03,78,27	4,94,37,70	1,39,94,81	14,38,12,18

			Actuals for 2006-2007			
	Heads	Non-Plan	Plan	Centrally Spon- sored Schemes	Total	
		<b>Charged</b> Voted	<b>Charged</b> Voted	Charged		
		Voted	In Thousands	Voted of Rupees)		
	PART I - CONSOLIDATED FUN		2 2.10 mountab	of impoor)		
	Expenditure Heads (Revenue Acco					
C.	Economic Services-(Contd.)	, (,				
(b)	Rural Development-					
2501	Special Programmes for					
	Rural Development-					
01	Integrated Rural					
	Development Programme-					
001	Direction and Administration	1,62,66	1,14,84		2,77,50	
003	Training	1,02,00	26,23,57	•••	26,23,57	
101	Subsidy to District Rural		,,-,-	***	,,-,-	
	Development Agencies		21,30,39		21,30,39	
789	Special Component Plan for		,_,		,_,_,	
	Scheduled Castes		8,63,00		8,63,00	
796	Tribal Area Sub-plan	•••	3,51,58	•••	3,51,58	
800	Other Expenditure		3,01,14,00	•••	3,01,14,00	
	Total, 01	1,62,66	3,61,97,38		3,63,60,04	
02	Drought Prone Areas					
	Development Programme-					
789	Special Component Plan for					
	Scheduled Castes		3,87,43		3,87,43	
796	Tribal Area Sub-plan		1,48,58	•••	1,48,58	
800	Other Expenditure		1,15,74,75	•••	1,15,74,75	
	T 100		4.04.40.55		1 21 10 7 5	
	Total, 02		1,21,10,76		1,21,10,76	
05	Waste Land Development					
101	National Waste Land					
	Development Programme		3,06,64	•••	3,06,64	
789	Special Component Plan for		, ,		, ,	
	Scheduled Castes		64,31		64,31	
796	Tribal Area Sub-plan		26,16	•••	26,16	
	_					
	Total, 05		3,97,11		3,97,11	
	Total, 2501	1,62,66	4,87,05,25	•••	4,88,67,91	

			Actuals for	2006-2007	
	Heads	Non-Plan  Charged	Plan <b>Charged</b>	Centrally Sponsored Schemes Charged	Total
		Voted	Voted	Voted	
			In Thousands	of Rupees)	
	PART I - CONSOLIDATED FUND-(	Contd.)			
	Expenditure Heads (Revenue Account	)-(Contd.)			
C.	Economic Services-(Contd.)				
(b)	Rural Development-(Concld.)				
2505	Rural Employment-				
01	National Programmes-		02.02.26		02.02.26
702	Jawahar Gram Samridhi Yojana	•••	92,83,26	•••	92,83,26
	Total, 01		92,83,26		92,83,26
	Total, 2505		92,83,26		92,83,26
2506	Land Reforms-				
001	Direction and Administration	8,42,24			8,42,24
101	Regulation of Land Holding	30,26	•••	•••	
	and Tenancy	3,11	•••	•••	33,37
	Total, 2506	30,26	•••	•••	
		8,45,35			8,75,61
2515	Other Rural Development				
	Programmes-				
001	Direction and Administration	4,70	•••	•••	
		68,26,59	67,37,10		1,35,68,39
003	Training	3,57,62	27,38		3,85,00
101	Panchayati Raj	1,69,48	2,16,00	•••	3,85,48
103	Dry Land Development Programme		85,32,05		85,32,05
196	Assistance to Zilla Parishads	5,48,94,04	3,48,62,97	(C)	8,97,57,01
197	Assistance to Mandal Parishads	2,36,36,09	11,87,58	•••	2,48,23,67
198 789	Assistance to Gram Panchayats Special Component Plan for	4,07,78,25	3,72	•••	4,07,81,97
109	Scheduled Castes		16,18,85		16,18,85
796	Tribal Areas Sub-Plan	•••	2,28,50	•••	2,28,50
800	Other Expenditure		49,87,78	5,00,00	54,87,78
	Total, 2515	4,70		•••	
	.,	12,66,62,07	5,84,01,93	5,00,00	18,55,68,70
	Total, (b) Rural Development	34,96	•••	•••	
		12,76,70,08	11,63,90,44	5,00,00	24,45,95,48

⁽C) Excludes Rs3,20 thousand (charged) met out of advance from the Contingency Fund during the year 2005-06 but not recouped to the fund till the close of the year.

		old represent charged		2006 2007	
		NT D1		r 2006-2007	Tot -1
	Heads	Non-Plan	Plan	Centrally Spon- sored Schemes	Total
	Heads	Charged	Charged	Charged	
		Voted	Voted	Voted	
			In Thousands		
	PART I - CONSOLIDATED FUN	ID-(Contd.)			
	Expenditure Heads (Revenue Acco	ount)-(Contd.)			
C.	Economic Services-(Contd.)				
(d)	Irrigation and Flood Control-				
2701	Major and Medium Irrigation-				
01	Major Irrigation-Commercial-				
101	Nagarjuna Sagar Project	•••	19,83	•••	
		1,88,35,61	60,88,88		2,49,44,32
102	Godavari Delta System	27,32,21	28,66,94		55,99,15
103	Godavari Barrage	21,03,01		•••	21,03,01
105	Krishna Delta System	12,10,93	1,30,36	•••	13,41,29
106	Pennar River Canal System	5,46,43	3,49	•••	5,49,92
107	Kurnool Cuddapah Canal	1,09,57,42	37,96	•••	1,09,95,38
108	Tungabhadra Project (High				
	Level Canal) Stage - I	5,84,36	1,20		5,85,56
109	Tungabhadra Project				
	(Low Level Canal)	7,88,83	47		7,89,30
110	Rajolibanda Diversion Scheme	3,18,24	60,65		3,78,89
111	Nizamsagar Project	5,55,03	8,22,97		13,78,00
112	Kadam Project	2,88,41	5,86,34		8,74,75
113	Tungabhadra Project (High				
	Level Canal) Stage - II	87,93,79			87,93,79
114	Prakasam Barrage	2,33,03			2,33,03
115	Vamsadhara Project(Stage I)	14,60,73			14,60,73
116	Sriramsagar Project	•••	5,46,14	•••	
		3,05,03,94	1,50,78,21		4,61,28,29
117	Somasila Project	52,47,53			52,47,53
118	Yeleru Reservoir	1,42,25			1,42,25
119	Singur Project	22,57,83			22,57,83
123	Srisailam Right Branch Canal	•••	4,57,31	•••	
	-	1,73,62,15	1,14,38,38		2,92,57,84
124	Jurala Project	93,23,45			93,23,45
127	Srisailam Left Bank Canal	1,20,94,75	83,52,46		2,04,47,21
128	Sunkesula Barrage	9,11,10			9,11,10
129	Neradi Barrage Under				
	Vamsadhara Project (Stage II)	19,20,65			19,20,65
130	Pulichinthala Project	28,71,96			28,71,96
131	Bheema Project	27,18			27,18
132	Sriramsagar Project Stage II	41,46,50			41,46,50
133	Galeru Nagari Sujala Sravanthi	53,19,17			53,19,17
135	Pulivendla Canal Scheme	23,38,99			23,38,99
136	Handri Neeva Sujala Sravanti	10,67,45	1,00,00,00		1,10,67,45
137	Veligonda Project	14,26,62			14,26,62

	Actuals for 2006-2007				
- Heads	Non-Plan	Plan		Total	
	<b>Charged</b> Voted	<b>Charged</b> Voted	<b>Charged</b> Voted		
	(	In Thousands	of Rupees)		
PART I - CONSOLIDATED FUND-(C	Contd.)				
Economic Services-(Contd.)					
Irrigation and Flood Control-(Contd.)					
Major and Medium Irrigation-(Contd.)					
Major Irrigation-Commercial-(Concld.)					
Industrial Water Supply Scheme					
to Visakhapatnam	37,33	•••	•••	37,33	
Tarakarama Krishnaveni					
Lift Irrigation Scheme	2,42,17			2,42,17	
Nettampadu Lift Irrigation Scheme	2,78,99			2,78,99	
Kalwakurthy Lift Irrigation	57,15,57			57,15,57	
Guru Raghavendra Swami					
Lift Irrigation Scheme	6,42,35			6,42,35	
e e	46,79			46,79	
Authority				1,48,08,15	
	73,34,36	•••	•••	73,34,36	
	8,32,34	•••	•••	8,32,34	
-					
·		•••	•••	14,67,49	
	·	•••	•••	48,61	
e e e e e e e e e e e e e e e e e e e		•••	•••	10,31,16	
		•••	•••	6,35,74	
		•••	•••	5,56	
			•••	1,95,03	
Other Expenditure	31,66,21	2,73,62,73	•••	3,05,28,94	
Total, 01	•••	10,23,28	•••		
_	18,28,57,40	8,28,31,04	•••	26,67,11,72	
Medium Irrigation-Commercial-					
-	43,36	•••	•••	43,36	
Nagavali River System	12,82			12,82	
Mopad Reservoir System	29,25			29,25	
Jurreru Project	7,28			7,28	
Mannair Project	8,81			8,81	
Lower Sagileru Project	5			5	
Pincha Project	4,97	•••	•••	4,97	
Koilsagar Project	5,61,82		•••	5,61,82	
Saralasagar Project Upper Pennar Project	8,65 8,65			8,65	
	PART I - CONSOLIDATED FUND-(CExpenditure Heads (Revenue Account)- Economic Services-(Contd.) Irrigation and Flood Control-(Contd.) Major and Medium Irrigation-(Contd.) Major Irrigation-Commercial-(Concld.) Industrial Water Supply Scheme to Visakhapatnam Tarakarama Krishnaveni Lift Irrigation Scheme Nettampadu Lift Irrigation Scheme Kalwakurthy Lift Irrigation Scheme Kalwakurthy Lift Irrigation Scheme Mizamsagar Lift Irrigation Scheme Godavari Water Utilisation Authority Flood Flow Canal Tungabhadra Project (High Level Canel) Stage I (Board Area) Tungabhadra Project (Low Level Canel) Board Area Jalasoudha Polavaram Lift Irrigation Scheme Gundlakamma Reservoir Ramathirtham Balancing Reservoir Venkatanagaram Pumping Scheme Other Expenditure  Total, 01  Medium Irrigation-Commercial- Bhairavanithippa Project Nagavali River System Mopad Reservoir System Jurreru Project Mannair Project Lower Sagileru Project Pincha Project	Heads  Charged Voted  (Charged Voted  (Charged Voted  (Charged Voted  (Charged Voted  (Charged Voted  (Charged Voted  (Contd.)  (Contd.)  (Expenditure Heads (Revenue Account)-(Contd.)  (Economic Services-(Contd.)  (Irrigation and Flood Control-(Contd.)  (Major Irrigation-Commercial-(Concld.)  (Industrial Water Supply Scheme to Visakhapatnam 37,33  (Tarakarama Krishnaveni Lift Irrigation Scheme 2,42,17  (Nettampadu Lift Irrigation Scheme 2,78,99  (Kalwakurthy Lift Irrigation Scheme 3,15,57  (Guru Raghavendra Swami Lift Irrigation Scheme 46,79  (Godavari Water Utilisation Authority 1,48,08,15  (Flood Flow Canal 73,34,36  (Tungabhadra Project (High Level Canel) Stage I (Board Area) 8,32,34  (Tungabhadra Project (Low Level Canel) Board Area 14,67,49  (Jalasoudha 48,61  (Polavaram Lift Irrigation Scheme Gundlakamma Reservoir 6,35,74  (Ramathirtham Balancing Reservoir Venkatanagaram Pumping Scheme Other Expenditure 31,66,21  (Total, 01 18,28,57,40  Medium Irrigation-Commercial-Bhairavanithippa Project 43,36  Nagavali River System 12,82  Mopad Reservoir System 29,25  Jurreru Project 5,28  Mannair Project 5,29  Incha Project 5,56  Pincha Project 5,57  Pincha Project 4,97	Heads	Heads	

			Actuals fo	r 2006-2007	
	Heads	Non-Plan  Charged  Voted	Plan  Charged  Voted	Centrally Sponsored Schemes Charged Voted	Total
			In Thousands	of Rupees)	
	PART I - CONSOLIDATED FUND-(Co	ontd.)			
	Expenditure Heads (Revenue Account)-(				
C.	Economic Services-(Contd.)	,			
(d)	Irrigation and Flood Control-(Contd.)				
2701	Major and Medium Irrigation-(Contd.)				
03	Medium Irrigation-Commercial-(Contd.)				
112	Palair Project	2,20		•••	2,2
113	Wyra Project	21,00			21,0
114	Mahboob Nahar Project	78			7
115	Pocharam Project	67,27			67,2
116	Chennarayaswamy Gudi Project	3,55	•••	•••	3,5
117	Rallapadu System	4,61,99	•••	•••	4,61,9
118	Lower Upputeru System	3,91	•••	•••	3,9
119	Pennar Kumadavathi Project	7,31	•••	•••	7,3
120	Narayanapuram Anicut Scheme	11,36	•••	•••	11,3
121	Mallimadugu System	12,61	•••	•••	12,6
121	Kalangi Reservoir	58,97	•••	•••	58,9
123	Musi Project	50,62	•••	•••	50,6
123	Paleru Bitragunta System		•••	•••	
124	•	30,26 89	•••	•••	30,2 8
	Araniyar Project	89	•••	•••	C
126	Nagavali Right Side	25			
107	Channel System	25	•••	•••	7.0
127	Denkada Anicut	7,88	•••	•••	7,8
128	Siddalagandi Project	1,45	•••	•••	1,4
129	Paidigam Project	29,10	•••	•••	29,1
130	Vegavati Anicut	1,87	•••	•••	1,8
131	Salivagu Project	35,43	•••	•••	35,4
132	Torrigadda Pumping Scheme	14	•••	•••	1
133	Jutpalli Project	5,88		•••	5,8
134	Laknapur Project	10,70	•••	•••	10,7
135	Nallavagu Project	23,37	•••	•••	23,3
136	Ramadugu Project	36,42		•••	36,4
137	Lankasagar Project	21,24	•••	•••	21,2
138	Kotipalli Vagu Project	63,10			63,1
140	Vottigedda Project	22,70			22,7
142	Guntur Channel Scheme	84,16			84,1
144	Tandava Reservoir	1,43,96		•••	1,43,9

			Actuals for	r 2006-2007	
	_	Non-Plan	Plan	Centrally Spon-	Total
	Heads	Charged Voted	Charged Voted	sored Schemes Charged Voted	
		(	In Thousands	of Rupees)	
	PART I - CONSOLIDATED FUND-(Co	ontd.)			
	Expenditure Heads (Revenue Account)-(	Contd.)			
C.	Economic Services-(Contd.)				
(d)	Irrigation and Flood Control-(Contd.)				
2701	Major and Medium Irrigation-(Contd.)				
03	Medium Irrigation-Commercial-(Contd.)				
146	Gajuladinne Project	22,03,02			22,03,02
147	Swarna Project	1,27,42			1,27,42
148	Kanpur Canal Scheme	2,41,70			2,41,70
150	Gandipalem Project	61,53			61,53
151	Seethanagaram Anicut Scheme	62			62
152	Thatipudi Canal	9,89		•••	9,89
153	Muniveru System	78,13	•••	•••	78,13
154	Cumbum Tank	22,34		•••	22,34
155	Swarnamukhi Left Bank	5,29,44		•••	5,29,44
156	Sagileru Project	31,18			31,18
158	Asifnahar Project	30,29			30,29
159	Fathenahar Project	23			23
160	Ramappa Lake	62,50		•••	62,50
161	Pakhal Lake	85,28		•••	85,28
162	Lakhnavaram Lake	18,65		•••	18,65
163	Sanigram Project	4,68			4,68
164	Konam Project	67,12		•••	67,12
165	Peddavagu Project	76,86			76,86
166	Mukkamamidi Project	27,14		•••	27,14
167	Maddigedda Project	5,85			5,85
168	Andhra Reservoir	5,74,06			5,74,06
170	Buggavanka Reservoir	5,41,37			5,41,37
171	Maddileru Reservoir	7,65,04			7,65,04
174	Upper Kaulasanalaa Project	6,46,29			6,46,29
175	Taliperu Project	5,75,30			5,75,30
176	Sathnala Project	4,07,88			4,07,88
177	Gundlavagu Project	1,43,32			1,43,32
179	Peddavagu near Ada	8,93,07			8,93,07
184	Raiwada Project	1,06,70			1,06,70
185	Pedda Ankalam Project	15,81			15,81
186	Janjavathi Project	6,19,22			6,19,22
187	Cheyyeru Project	7,73,91			7,73,91
188	Malluruvagu Project	54,04			54,04
189	Vottivagu Project	8,35,11			8,35,11
190	Boggulavagu Project	29,72			29,72
191	Vengalaraya Sagaram	•			•
	(Swarnamukhi, Gomukhi				
	or Dandigam Project)	7,53,97			7,53,97

		Actuals for 2006-2007			
	Heads	Non-Plan  Charged	Plan <b>Charged</b>	Centrally Sponsored Schemes Charged	Total
			Charged VotedCharged VotedCharged Voted( In Thousands of Rupees)		
DA DEL	L CONGOLIDATED FUND (C. 11)	(	In Thousands	of Rupees)	
PART	I - CONSOLIDATED FUND-(Contd.)	(C + 1)			
C	Expenditure Heads (Revenue Account)-	(Contd.)			
C.	Economic Services-(Contd.)				
(d)	Irrigation and Flood Control-(Contd.)				
2701	Major and Medium Irrigation-(Contd.)	`			
03	Medium Irrigation-Commercial-(Concld.				1 4 4 4 6 1
192	Maddulavalasa Project		•••	•••	14,44,61
193	Krishnapuram Reservoir	·	•••	•••	35,96
194	Pedderu Project (Stage - I)	, ,	•••	•••	5,07,54
197	Varadarajaswamigudi Project	5,07,53	•••	•••	5,07,53
198	Ghanapur System				
	(Extension of Fathenahar	21 21			21 21
202	Canal to Papannapet) Bahuda Reservoir Near	31,31	•••	•••	31,31
202		21			21
200	Boddapadu Thataralla Bagulatar		•••	•••	21
208	Thotapally Regulator	·	•••	•••	5,43
209	Reservoir Near Velligallu		•••	•••	13,35,87
212	Palem Vagu Bollaram Mathadi		•••	•••	2,12,89
213			•••	•••	17,61
215	Vattivagu Stage II		•••	•••	4,30,21
221	Tarakarama Sagar Project		•••	•••	1,39,05
222	Peddagada Reservoir		•••	•••	5,75,32
223	Suddavagu Project		•••	•••	9,32,89
224 226	Surampalem Project		•••	•••	49,13 90,57
227	Gollavagu Project Yerravagu Project		•••	•••	-
230	Mathadivagu Project		•••	•••	5,76,09 84,37
231	Bhupathipalem Reservoir	·	•••	•••	48,71
231		3,45		•••	3,45
	NTR Sagar Project	1,28,07	•••	•••	
235 236	Peddavagu near Jagannadhapur		•••	•••	1,28,07
	Kinnersani Project	32,36	•••	•••	32,36
237 238	Ralivagu Project Nilwai Project	80,52 1,06,57	•••	•••	80,52
239	Musurumalli Project	1,06,37	•••	•••	1,06,57 10,85
800	Other Expenditure	16,32,22	 5 11 15	•••	
000	One Expenditure	10,32,22	5,11,15	•••	21,43,37
	Total, 03	2,23,44,05	5,11,15		2,28,55,20

			Actuals fo	r 2006-2007	
	Heads	Non-Plan <b>Charged</b> Voted	Plan  Charged  Voted	Centrally Spon- sored Schemes Charged Voted	- Total
		(	In Thousands	of Rupees)	
	PART I - CONSOLIDATED FUND-(				
	Expenditure Heads (Revenue Account)	)-(Contd.)			
C.	Economic Services-(Contd.)				
(d)	Irrigation and Flood Control-(Contd.)				
2701	Major and Medium Irrigation-(Concld.)				
80	General-				
001	Direction and Administration	99,89,49	20,26,44		1,20,15,93
003	Training	25.00	(-)2,15,11	•••	(-)2,15,11(#
800	Other Expenditure	35,00	12,47,87	•••	12,82,87
	Total, 80	1,00,24,49	30,59,20		1,30,83,69
	Total, 2701		10,23,28	•••	
		21,52,25,94	8,64,01,39		30,26,50,61(*
2702	Minor Irrigation-				
02	Ground Water-				
001	Direction and Administration	2,82,76	29,52		3,12,28
005	Investigation	8,69,09	6,71,38		15,40,47
789	Special Component Plan for				
	Scheduled Castes		1,67,82	•••	1,67,82
796	Tribal Area Sub-plan	•••	62,04	•••	62,04
	Total, 02	11,51,85	9,30,76		20,82,61
03	Maintenance				
101	Water Tanks	17,55,43	7,42,77	•••	24,98,20
102	Lift Irrigation Schemes	2,61,55	•••	•••	2,61,55
	Total, 03	20,16,98	7,42,77		27,59,75
80	General-				
800	Other Expenditure	3,21,45	17,27,14		20,48,59
500	-				
	Total, 80	3,21,45	17,27,14		20,48,59
	Total, 2702	34,90,27	34,00,68		68,90,95

^(#) Reasons for minus figure not intimated by the Department.

^(*) Includes interest of Rs18,90.84 crore which is of notional in nature arising out of book adjustment from Irrigation Projects.

			Actuals for	r 2006-2007	
		Non-Plan	Plan	Centrally Spon-	· Total
	Heads	Charged Voted	<b>Charged</b> Voted	sored Schemes Charged Voted	
	PART I - CONSOLIDATED FUND-(		In Thousands	of Rupees)	
	Expenditure Heads (Revenue Account)				
C.	Economic Services-(Contd.)	(Conta.)			
(d)	Irrigation and Flood Control-(Concld.)				
2705	Command Area Development-				
001	Direction and Administration		50,62	50,62	1,01,24
103	Sriram Sagar Project		65,08	53,37	1,18,45
200	Other Schemes		4,09,52		4,09,52
	Total, 2705		5,25,22	1,03,99	6,29,21
2711	Flood Control and Drainage-				
01	Flood Control-				
800	Other Expenditure	1,19,36	•••	•••	1,19,36
	Total, 01	1,19,36			1,19,36
03	Drainage-				
103	Civil Works	73,65,47			73,65,47
797	Transfer to Reserve Funds	_			_
000	and Deposit Accounts	67			67
902	Deduct - Amount met from	( )76			()76
	Drainage Cess Fund	(-)76	•••	•••	(-)76
	Total, 03	73,65,38			73,65,38
	Total, 2711	74,84,74			74,84,74
	Total, (d) Irrigation and		10,23,28		
	Flood Control	22,62,00,95	9,03,27,29	1,03,99	31,76,55,51
(e)	Energy-				
2801	Power-				
01	Hydel Generation-				
001	Direction and Administration	3,79,11	•••	•••	3,79,11
102	Machkund Hydroelectric	1 41 75			1 /1 75
103	(Joint) Scheme Tungabhadra Hydro-Electric	1,41,75	•••	•••	1,41,75
103	(Joint) Scheme	10,11,73			10,11,73
104	Balimela Dam (Joint) Project	1,53,72		•••	1,53,72
105	Srisailam Hydro-Electric Scheme	, - ,-	1,20,79	•••	, , , , .
		68,20,83	20,25,77		89,67,39
	Total, 01	***	1,20,79	•••	
	- · · · · <b>y</b> • -	85,07,14	20,25,77		1,06,53,70

		Actuals for 2006-2007				
	Heads	Non-Plan	Plan	Centrally Spon sored Schemes		
		Charged	Charged	Charged		
		Voted	Voted	Voted		
			In Thousands	of Rupees)		
	PART I - CONSOLIDATED FUND					
<b>a</b>	Expenditure Heads (Revenue Accou	int)-(Contd.)				
C.	Economic Services-(Contd.)					
(e) 2801	Energy-(Concld.) Power-(Concld.)					
05	Transmission and Distribution -					
800	Other Expenditure	14,89,18,96			14,89,18,96	
000	Other Experientare	14,02,10,20	•••	•••	14,07,10,70	
	Total, 05	14,89,18,96			14,89,18,96	
80	General-					
101	Assistance to Electricity Boards	1,41,12			1,41,12	
	Total, 80	1,41,12			1,41,12	
	Total, 2801	•••	1,20,79	•••		
		15,75,67,22	20,25,77	•••	15,97,13,78	
2810	Non-Conventional					
	Sources of Energy-					
01	Bio-Energy-					
800	Other Expenditure	2,02,94	1,95,00	•••	3,97,94	
	Total, 01	2,02,94	1,95,00		3,97,94	
	Total, 2810	2,02,94	1,95,00		3,97,94	
	Total, (e) Energy		1,20,79			
	-	15,77,70,16	22,20,77		16,01,11,72	
(f)	Industry and Minerals-					
2851	Village and Small Industries-					
102	Small Scale Industries		9,76,25	2,95,31	12,71,56	
103	Handloom Industries	6,58,09	76,36,78	8,38,44	91,33,31	
105	Khadi and Village Industries	4,26,98		•••	4,26,98	
107	Sericulture Industries	14,77,59	27,11,15		41,88,74	
789	Special Component Plan for		6.50.64		C 50 C4	
706	Scheduled Castes	•••	6,58,64	•••	6,58,64	
796	Tribal Areas Sub-Plan	•••	3,00,77	•••	3,00,77	

			Actuals for	r 2006-2007	
	-	Non-Plan	Plan	Centrally Spon-	Total
	Heads	Charged	Charged	sored Schemes Charged	
		Voted	Voted	Voted	
	PART I - CONSOLIDATED FUND-(	Contd.) (	In Thousands	of Rupees)	
	Expenditure Heads (Revenue Account)	-(Contd.)			
C.	Economic Services-(Contd.)				
(f)	Industry and Minerals-(Contd.)				
2851	Village and Small Industries-(Concld.)				
797	Transfer to Reserve Fund				
	Deposit Account-Transfer to				
	Sericulture Development Fund	1,11,05		•••	1,11,05
800	Other Expenditure	2	10,58,22		10,58,24
902	Deduct - Amount met from				
	Sericulture Development Fund	(-)78,16			(-)78,16
	Total, 2851	25,95,57	1,33,41,81	11,33,75	1,70,71,13
2852	Industries -				
08	Consumer Industries -				
201	Sugar	12,66,09			12,66,09
	Total, 08	12,66,09			12,66,09
80	General-				
001	Direction and Administration	<b>17</b> (f	···	•••	
		15,01,45	26,43		15,28,05
789	Special Component Plan for				
	Scheduled Castes		97,50	•••	97,50
796	Tribal Areas Sub-Plan		39,00	•••	39,00
800	Other Expenditure	4,20	12,04,27		12,08,47
	Total, 80	17	•••	•••	
		15,05,65	13,67,20		28,73,02
	Total, 2852	17	•••	•••	
		27,71,74	13,67,20		41,39,11

⁽f) Represents amount met from Contingency Fund during 2005-06 and recouped to the fund during the year 2006-07.

		epresent Charged		2006 2007	
	Heads	Non-Plan <b>Charged</b> Voted	Plan  Charged  Voted	Centrally Sponsored Schemes Charged Voted	Total
	PART I - CONSOLIDATED FUND-(		In Thousands		
	Expenditure Heads (Revenue Account)	,	in inousunas (	η καρέες)	
C.	•	)-(Conta.)			
(f)	Industry and Minerals-(Concld.)				
2853	Non-Ferrous Mining and				
2000	Metallurgical Industries-				
02	Regulation and Development				
	of Mines-				
001	Direction and Administration	8,16,55	4,31,37	•••	12,47,92
	Total, 02	8,16,55	4,31,37	•••	12,47,92
	Total, 2853	8,16,55	4,31,37	•••	12,47,92
2075					
2875	Other Industries - Other Industries				
60 190			25.227	~)	
190	Assistance to Public Sector	•••	25,22(	g) •••	25.22
900	and other Undertakings	2 29 50	1 00 62	•••	25,22
800	Other Expenditure	2,38,50	4,88,62	•••	7,27,12
	Total, 60		25,22	•••	
	10441, 00	2,38,50	4,88,62	•••	7,52,34
	Total, 2875	•••	25,22	•••	
		2,38,50	4,88,62		7,52,34
	Total, (f) Industry and	17	25,22	•••	
	Minerals	64,22,36	1,56,29,00	11,33,75	2,32,10,50
( )					
(g)	Transport-				
3051	Ports and Light Houses-				
02	Minor Ports-	24.00			24.00
001	Direction and Administration	34,00	•••	•••	34,00
003 102	Training Port Management	20 8,06,85	•••	•••	20 8,06,85
102	Port Management	0,00,03	···	•••	0,00,03
	Total, 02	8,41,05			8,41,05
			•••	•••	
	Total, 3051	8,41,05			8,41,05
		, ,			

⁽g) Includes Rs3,73 thousand (charged) met out of advance from the Contingency Fund during the year 2005-06 and recouped to the fund during the year 2006-07.

				r 2006-2007			
	Heads	Non-Plan	Plan	Centrally Sponsored Schemes	Total		
		ChargedChargedChargedVotedVotedVoted					
	PART I - CONSOLIDATED FUNI	O-(Contd.) (In	n Thousands	of Rupees)			
	Expenditure Heads (Revenue Accou	unt)-(Contd.)					
C.	Economic Services-(Contd.)						
(g)	Transport-(Contd.)						
3053	Civil Aviation-						
80	General-						
003	Training and Education	19,65			19,6		
800	Other Expenditure	3,42,57	12,17		3,54,74		
	Total, 80	3,62,22	12,17		3,74,39		
	Total, 3053	3,62,22	12,17		3,74,39		
3054	Roads and Bridges-						
03	State Highways-						
337	Road Works	<b>(-)1</b> (#)	•••	•••			
		82,05,97			82,05,9		
	Total, 03	(-)1	•••	•••			
		82,05,97			82,05,90		
04	District and Other Roads-						
191	Assistance to Municipalities						
	for maintenance of Roads	89,25,00			89,25,0		
196	Assistance to Zilla Parishads	1,02,78,97			1,02,78,9		
797	Transfer to Reserve Funds and						
	Deposit Account	93,40,99 (*)	•••	•••	93,40,99		
800	Other Expenditure	19,03	•••	•••			
		5,94,04,21	•••		5,94,23,24		
	Total, 04	19,03	•••	•••			
		8,79,49,17	•••		8,79,68,20		
80	General-						
001	Direction and Administration	<b>2,36</b> (h)	•••	•••			
		58,87,23	•••	•••	58,89,59		
003	Training	85	•••		83		
	Total, 80	2,36	•••	•••			
		58,88,08	•••		58,90,4		
	Total, 3054	21,38	•••	•••			
		10,20,43,22		1	0,20,64,60		

^(#) Reasons for minus figure not inimated by the Department.

^(*) Represents the amount transferred to Central Road Fund.

⁽h) Includes Rs36 thousand (charged) met out of advance from the Contingency Fund during the year 2005-06 and recouped to the fund during the year 2006-07.

			Actuals for	r 2006-2007	
		Non-Plan	Plan	Centrally Spon-	- Total
	Heads	CI I	CI I	sored Schemes	
		<b>Charged</b> Voted	Charged Voted	<b>Charged</b> Voted	
			In Thousands		
	PART I - CONSOLIDATED FUND-			J II	
	Expenditure Heads (Revenue Accoun				
C.	Economic Services-(Contd.)	, ,			
(g)	Transport-(Concld.)				
3055	Road Transport				
190	Assistance to Public Sector				
	and Other Undertakings	99,99,99			99,99,99
	Total, 3055	99,99,99	•••	•••	99,99,99
3056	Inland Water Transport-				
104	Navigation	1,44,95			1,44,95
	Total, 3056	1,44,95		•••	1,44,95
	Total, (g) Transport	21,38	•••		
		11,33,91,43	12,17	•••	11,34,24,98
(i)	Science, Technology and				
	Environment-				
3425	Other Scientific Research-				
60	Others-				
200	Assistance to other				
	Scientific bodies	1,38,92	4,93,11	•••	6,32,03
789	Special Component Plan		10.50		10.50
706	for Scheduled Castes	•••	10,50	•••	10,50
796	Tribal Areas Sub-Plan		4,20	•••	4,20
	Total, 60	1,38,92	5,07,81		6,46,73
	Total, 3425	1,38,92	5,07,81		6,46,73

			Actuals for	r 2006-2007	
	Heads	Non-Plan  Charged  Voted	Plan  Charged  Voted	Centrally Sponsored Schemes Charged Voted	Total
			In Thousands		
	PART I - CONSOLIDATED FUND-(				
	Expenditure Heads (Revenue Account)	)-(Contd.)			
C.	Economic Services-(Contd.)				
(i)	Science, Technology and				
	Environment-(Concld.)				
3435	Ecology and Environment-				
03	Environmental Research				
	and Ecological Regeneration -				
101	Conservation Programmes	•••	39,07		39,07
	Total, 03		39,07		39,07
04	Prevention and Control of Pollution-				
103	Prevention of air and water				
	pollution	12,17			12,17
800	Other Expenditure	•••	•••	25,06	25,06
	Total, 04	12,17		25,06	37,23
	Total, 3435	12,17	39,07	25,06	76,30
	Total, (i) Science, Technology				
	and Environment	1,51,09	5,46,88	25,06	7,23,03
(j) 3451	General Economic Services- Secretariat-Economic Services-				
090	Secretariat	27,80,58	60,22,77		88,03,35
092	Other Offices	73,48	90,11,97	•••	90,85,45
101	Planning Commission/				
	Planning Board	•••	7,94	•••	7,94
102	District Planning Machinery	4,61,87	1,18,58,91	•••	1,23,20,78
	Total, 3451	33,15,93	2,69,01,59		3,02,17,52

			Actuals for	r 2006-2007	
	-	Non-Plan	Plan	Centrally Spon-	Total
	Heads	Charged	Charged	sored Schemes Charged	
		Voted	Voted	Voted	
	PART I - CONSOLIDATED FUND-(0	Contd.)	In Thousands	of Rupees)	
	Expenditure Heads (Revenue Account)				
C.	_	,			
(j)	General Economic Services-(Contd.)				
3452	Tourism-				
01	Tourist Infrastructure-				
003	Training		26,25		26,25
102	Tourist Accommodation	4,62	23,45,95		23,50,57
190	Assistance to Public Sector				
	and Other Undertakings	1,92,57	•••	•••	1,92,57
	Total, 01	1,97,19	23,72,20	•••	25,69,39
80	General-				
001	Direction and Administration	1,52,28	•••	•••	1,52,28
	Total, 80	1,52,28		•••	1,52,28
	Total, 3452	3,49,47	23,72,20	•••	27,21,67
3453	Foreign Trade and Export				
	Promotion-				
106	Administration of Export				
	Promotion Schemes	79,61			79,61
	Total, 3453	79,61		•••	79,61
3454	Census, Surveys and Statistics-				
01	Census-				
800	Other expenditure	(-)18,50	•••	•••	(-)18,50(*)
	Total, 01	(-)18,50			(-)18,50

^(*) Reasons for minus expenditure was due to refund of unspent amount pertaining to Census 2001.

			Actuals fo	r 2006-2007	
	Heads	Non-Plan	Plan	Centrally Sportsored Schemes	
		<b>Charged</b> Voted	Charged Voted	<b>Charged</b> Voted	
	PART I - CONSOLIDATED FUND-	(Contd.)	In Thousands	of Rupees)	
	Expenditure Heads (Revenue Account	t)-(Contd.)			
C.	Economic Services-(Contd.)				
(j)	General Economic Services-(Concld.)				
02	Surveys and Statistics-				
003	Training	82			82
110	Gazetteer and Statistical Memoirs	53,47			53,47
111	Vital Statistics	2,68,62			2,68,62
112	Economic Advice and Statistics	15,92,47	3,45,17		19,37,64
800	Other expenditure	8,22,82	2,05,61	3,63,30	13,91,73
	Total, 02	27,38,20	5,50,78	3,63,30	36,52,28
	Total, 3454	27,19,70	5,50,78	3,63,30	36,33,78
3456	Civil Supplies-				
001	Direction and Administration	74,71,54		1,00	74,72,54
003	Training	10			10
103	Consumer Subsidies		16,93,32		16,93,32
104	Consumer Welfare Fund	•••	43,00		43,00
789	Special Component Plan for				
	Scheduled Castes		4,64,05		4,64,05
796	Tribal Area Sub-plan		1,89,06	•••	1,89,06
	Total, 3456	74,71,64	23,89,43	1,00	98,62,07
3475	Other General Economic Services-				
003	Training	54			54
106	Regulation of Weights and				
	Measures	9,10,68	16,75	16,75	9,44,18
200	Regulation of Other Business				
	Undertakings	34,04		•••	34,04
	Total, 3475	9,45,26	16,75	16,75	9,78,76
	Total, (j) General				
	Economic Services	1,48,81,61	3,22,30,75	3,81,05	4,74,93,41
	Total, C. Economic Services	<b>57,91</b> 72,68,65,95	<b>11,69,29</b> 30,67,95,00	 1,61,38,66 1	,05,10,26,81

			Actuals for	r 2006-2007	
		Non-Plan	Plan	Centrally Spon	- Total
	Heads	Charact.	Charact	sored Schemes	
		<b>Charged</b> Voted	<b>Charged</b> Voted	<b>Charged</b> Voted	
			In Thousands		
DA DT 1	- CONSOLIDATED FUND-(Contd.)				
rani i	Expenditure Heads (Revenue Account)-(	Concld )			
D.	Grants-In-Aid and Contributions-	Concid.)			
3604	Compensation and Assignments to Local				
3004	Bodies and Panchayati Raj Institutions-				
103	Entertainment Tax	43,90,77			43,90,77
106	Taxes on Vehicles	80,08	•••	•••	73,70,7
100	Taxes on venicles	1,01,69	•••		1,81,77
107	Tax on Entry of Goods into	1,01,00	•••	•••	1,01,7
10,	local areas	50,82			50,82
108	Taxes on Professions, Trade,	50,02		•••	20,02
	Callings and Employment	1,81,70,19			1,81,70,19
200	Other Miscellaneous Compensa-	, , ,			, , ,
	tions and Assignments	16,89,14	•••	•••	16,89,14
	Total, 3604	80,08	•••	•••	
		2,44,02,61	•••	•••	2,44,82,69
	Total, D. Grants-In-Aid	80,08		•••	
	and Contributions	2,44,02,61	•••	•••	2,44,82,69
	Total, Expenditure Heads				
	*	<b>3,46,10,07</b> 245,73,58,26	<b>12,33,59</b> 82,25,35,99	12,81,01,92	, 114,38,39,8

^(#) Includes Rs91.08 crore towards expenditure met from User Charges collected.

⁽Z) Please refer footnote (*) at Page 99.

			Actuals fo	r 2006-2007	
	Heads	Non-Plan	Plan	Centrally Sponsored Schemes	Total
		<b>Charged</b> Voted	Charged Voted	<b>Charged</b> Voted	
			In Thousands		
	PART I - CONSOLIDATED FUND-(C	,			
	Expenditure Heads (Capital Account)-(C	Contd.)			
	Expenditure Heads (Capital Account)				
Α.	Capital Account of General Services-				
4055	Capital Outlay on Police		3,18,65,90		3,18,65,90
4059	Capital Outlay on Public Works	•••	11,56	•••	
		2,68,31	21,89,09	(-)13	24,68,83
4070	Capital Outlay on Other				
	Administrative Services	41,20	46,32	•••	87,52
	Total, A. Capital Account of	•••	11,56	•••	
	General Services	3,09,51	3,41,01,31	(-)13	3,44,22,25
В.	Capital Account of Social Services-				
(a)	Capital Account of Education, Sports,				
(4)	Art and Culture-				
4202	Capital Outlay on Education,				
	Sports, Art and Culture		76,22,01	1,65,97	77,87,98
	Total, (a) Capital Account of Education, Sports, Art and Culture		76,22,01	1,65,97	77,87,98
	Education, Sports, Art and Culture	•••	70,22,01	1,05,77	77,07,70
(b)	Capital Account of Health				
(-)	and Family Welfare-				
	•				
4210	Capital Outlay on Medical				
	and Public Health-		6,61,80		6,61,80
4211	Capital Outlay on Family				
	Welfare		15,00		15,00
	Total, (b) Capital Account of				
	Health and Family Welfare	•••	6,76,80	•••	6,76,80

			Actuals for	r 2006-2007	
	** 1	Non-Plan	Plan	<b>₽</b> 1	Total
	Heads	Charged	Charged	sored Schemes Charged	
		Voted	Voted	Voted	
	PART I - CONSOLIDATED FUND-(	,	In Thousands	of Rupees)	
	Expenditure Heads (Capital Account)-				
	Capital Account of Social Services-(Co	oncld.)			
(c)	1 11 3				
	Sanitation, Housing and Urban				
1015	Development-				
4215	Capital Outlay on Water Supply and Sanitation		1,18,68		1,18,68
4216	Capital Outlay on Housing	•••	1,10,00	•••	1,181,80
4210	Capital Outlay on Housing	•••	1,01,00	•••	1,01,00
	Total, (c) Capital Account of				
	Water Supply, Sanitation, Housing				
	and Urban Development		3,00,48	•••	3,00,48
	•				
(a)	Capital Account of Welfare of				
(6)	SCs,STs and other BCs-				
4225	Capital Outlay on Welfare of				
7223	Scheduled Castes, Scheduled				
	Tribes and other Backward Classes	17	71,61,52	3,88,94	75,50,63
			, ,	, ,	, ,
	Total, (e) Capital Account of				
	Welfare of SCs,STs and other BCs	17	71,61,52	3,88,94	75,50,63
(g)	Capital Account of Social				
(g)	Welfare and Nutrition				
4235	Capital Outlay on Social				
.255	Security and Welfare		45,42	3,90	49,32
			- , -	- 7	- ,
	Total, (g) Capital Account of				
	Social Welfare and Nutrition	•••	45,42	3,90	49,32

			Actuals for	r 2006-2007	
	Heads	Non-Plan	Plan	Centrally Spon- sored Schemes	Total
	Heads	Charged	Charged	Charged	
		Voted	Voted	Voted	
			In Thousands		
	PART I - CONSOLIDATED FUND-(	Contd.)			
	Expenditure Heads (Capital Account)-(				
В.	`	oncld.)			
(h)	*				
	Social Services-				
4250	Capital Outlay on other				
	Social Services-	•••	16,80		16,80
	Total, (h) Capital Account				
	of Other Social Services	•••	16,80		16,80
	Total, B. Capital Account of				
	Social Services	17	1,58,23,03	5,58,81	1,63,82,01
C.	Capital Account of Economic Services	-			
(a)	Capital Account of Agriculture				
	and Allied Activities-				
4404	Capital Outlay on Dairy Development	•••	•••	•••	
				1,35,00	1,35,00
4405	Capital Outlay on Fisheries	•••	1,02,51		
					1,02,51
4406	Capital Outlay on Forestry	•••	•••	•••	
	and Wild Life	9	2,43,32	•••	2,43,41
4425	Capital Outlay on				
	Co-operation	•••	•••	•••	
		(-)36,83	(-)30,40	13,98,73	13,31,50
. 4435	Capital Outlay on Other				
	Agricultural Programmes	•••	•••	()200	( ) 2 00
	T (1 () C : 1 1 4	•••	•••	(-)3,00	(-)3,00
	Total, (a) Capital Account of		1 02 51		<u> </u>
	Agriculture and Allied Activities	( ) 26.74	1,02,51	15 20 72	10.00.42
		(-)36,74	2,12,92	15,30,73	18,09,42

			Actuals fo	r 2006-2007	
	Heads	Non-Plan	Plan	Centrally Spor	
		<b>Charged</b> Voted	<b>Charged</b> Voted	Charged Voted	
			In Thousands		
	PART I - CONSOLIDATED FUND-(				
	Expenditure Heads (Capital Account)-(				
C.	Capital Account of Economic Services	(Contd.)			
(b)	Capital Account of Rural				
	Development-				
(d)	Capital Account of Irrigation and Flood Control-				
4701	Capital Outlay on Major and	•••	78,06,43	•••	
1701	Medium Irrigation		75,21,42,19		75,99,48,62
4702	Capital Outlay on Minor	•••	26,62	•••	75,55,10,02
1702	Irrigation	•••	4,78,15,40	•••	4,78,42,02
4705	Capital Outlay on Command	•••	4,02	•••	1,70,12,02
1705	Area Development	•••	8,55,48	4,76,92	13,36,42
4711	Capital Outlay on Flood	•••	1,73	•••	
	Control Projects		1,26,05,31	36,02	1,26,43,06
	Total, (d) Capital Account of	•••	78,38,80	•••	
	Irrigation and Flood Control		81,34,18,38	5,12,94	82,17,70,12
(e)	Capital Account of Energy-	•••	***		
4801	Capital Outlay on Power Projects	•••	16,00,00		16,00,00
	Total, (e) Capital Account	•••			4 - 00 00
	of Energy		16,00,00	•••	16,00,00
(f)	Capital Account				
4051	of Industry and Minerals-				
4851	Capital Outlay on Village	•••	1.04.05		1.04.07
4050	and Small Industries	••••	1,04,95	•••	1,04,95
4852	Capital Outlay on Iron & Steel	•••	••• 50.00		50.00
1000	Industries Capital Outley on Capanage	•••	50,00	•••	50,00
4860	Capital Outlay on Consumer	•••	1 (7.25		1 (7.25
1075	Industries Capital Outley on Other	•••	1,67,25	•••	1,67,25
4875	Capital Outlay on Other	•••	20.00.00		20.00.00
	Industries	•••	30,00,00	•••	30,00,00
	Total, (f) Capital Account	•••			22.22.22
	of Industry and Minerals	•••	33,22,20		33,22,20

			Actuals for	2006-2007	
		Non-Plan	Plan	Centrally Spo	
	Heads			sored Scheme	es
		Charged	Charged	Charged	
		Voted	Voted (In Thousands of	Voted Voted	
	PART I - CONSOLIDATED FUNI		(In Inousanas)	oj Kupees)	
	Expenditure Heads (Capital Account				
C	Capital Account of Economic Service				
C.	Capital Account of Transport-	ces-(Concid.)			
(g) 5051	1 1				
5051	Capital Outlay on Ports	50 42	97.12.50		97.62.02
5054	and Light Houses	50,43	87,12,50	•••	87,62,93
5054	1	( ) 0 10 00	88,61	•••	0.00.07.11
	and Bridges	(-)8,10,89	8,09,29,39	•••	8,02,07,11
	Total, (g) Capital Account		88,61		
	of Transport	(-)7,60,46	8,96,41,89	•••	8,89,70,04
	or rumsport		0,20,11,02	•••	
(j)	Capital Account of General				
	Economic Services-				
5475	Capital Outlay on Other	•••	•••		
	General Economic Services	(-)1,33	2,21,24,90		2,21,23,57
	Total, (j) Capital Account		••••		
	of General Economic Services	(-)1,33	2,21,24,90	•••	2,21,23,57
Total (	C. Capital Account of		80,29,92	•••	
10tal,	Economic Services	(-)7,98,53	93,03,20,29	20,43,67	93,95,95,35
	Deolonic Services			20, 13,07	
	Total, Expenditure Heads	•••	80,41,48	•••	
	(Capital Account)	(-)4,88,85	98,02,44,63	26,02,35	99,03,99,61
		-			
	GRAND TOTAL -	73,46,10,07	92,75,07	•••	
	EXPENDITURE	2,45,68,69,41	1,80,27,80,62	13,07,04,27	5,13,42,39,44

Note: 1. Information giving the details of assets created out of grants-in-aid given to Local Bodies is awaited from State Government (Reference: Appendix-IV).

2. Information giving the details of Salaries and Subsidies is given in Appendix-V and Appendix-VI respectively.

STATEMENT NO. 13 - DETAILED STATEMENT OF CAPITAL EXPENDITURE DURING AND TO END OF THE YEAR 2006-2007 (Figures in **bold** represent Charged expenditure)

	Name of expenditure		Expenditure during	g the year		Expenditure
		Non-Plan	Plan	Centrally Sponsored Plan Schemes	Total	to the end of the year
	(1)	(2)	(3)	(4)	(5)	(6)
		(I	n Thousands of Ruj	pees)		
EXPE	NDITURE HEADS (Capital Account)					
A.	Capital Account of General Services -					
4055	Capital Outlay on Police -					
207	State Police-					
(a)	A.P. Police Academy					4,94,8
(b)	Construction of buildings for					
	Police Department		3,18,15,90		3,18,15,90	4,21,68,1
(c)	Construction of Police Station					
	building under upgradation of					
	Standards of Police Administration					47,84,1
(d)	Construction of Buildings for Grey					
	Hounds Units	•••	50,00		50,00	50,0
	Total, 4055		3,18,65,90		3,18,65,90	4,74,97,1
4058	Capital Outlay on Stationery and Printing-					
103	Government Presses					1,15,5
195	Investments in Co-operatives	•••	•••		•••	2,8
	Total, 4058					1,18,3
4059	Capital Outlay on Public Works-					
01	Office Buildings-					
051	Construction -					
(a)	Construction of buildings for					
	Revenue Department		3,24,17		3,24,17	18,56,0
(b)	Construction of buildings for					
	Education Department					1,72,4
(c)	Construction of buildings for		11,56			
	Secretariat		32,33		43,89	53,27,0
(d)	Construction of buildings for					
	Roads & Buildings Department		70,14		70,14	5,33,7
(e)	Upgradation of Standards of record					
	rooms under Land Revenue					12,12,0
(f)	Revenue Mandal buildings Complex					11,73,5
(g)	Construction of buildings					
	for other departments					25,13,9
(h)	Construction of APPSC Building	2,36,46			2,36,46	2,36,4
			11,56			
	Total, 01	2,36,46	4,26,64		6,74,66	1,30,25,2
60	Other Buildings-					
051	Construction-					
(a)	Construction of Andhra Pradesh					
(a)						
(a)	Guest House Complex at New Delhi					1,63,1

STATEMENT NO. 13 - DETAILED STATEMENT OF CAPITAL EXPENDITURE DURING AND TO END OF THE YEAR 2006-2007 (Figures in **bold** represent Charged expenditure)

	Name of expenditure	1	Expenditure during	g the year		Expenditure
	-	Non-Plan	Plan	Centrally Sponsored Plan Schemes	Total	to the end of the year
	(1)	(2)	(3)	(4)	(5)	(6)
		(Ir	Thousands of Ruj	pees)		
A.Capi	ital Account of General Services - (Contd)					
4059	Capital Outlay on Public Works - (Contd.)					
(c)	Construction of buildings for					
	Police Department				•••	11,37,84
(d)	Construction of buildings for					
. ,	Fire Stations				•••	1,48,93
(e)	Construction of buildings for					, ,
	Commercial Tax Department				•••	2,47,42
(f)	Construction of					, ,
( )	Inspection Bungalows		2,31,64		2,31,64	13,29,33
(g)	Construction of buildings for		_,,,		_,,,	,,
(6)	Legislature Department					3,06,38
(h)	Construction of buildings of Jails	•••	•••	•••	•••	3,00,50
(11)	Department Department					1,18,37
(i)	Upgradation of standards of	•••		•••	•••	1,10,57
(1)	Judicial Administration					7,14,81
(j)	Construction of permanent buildings	•••	•••	•••	•••	7,14,01
())	for Secretariat as per master plan					2,81,27
(1,	Upgradation of standards of	•••	•••	•••	•••	2,01,27
(k)	District & Revenue Administration					1 60 97
(1)	Upgradation of standards of	•••	•••	•••	•••	1,68,87
(l)						1 24 77
()	Training Administration		•••	•••		1,24,77
(m)	Upgradation of standards of					5 20 15
( )	Jail Administration	•••	•••	•••	•••	5,39,15
(n)	Construction of buildings under					
	Modernisation of Prison Administration	•••	•••	•••	•••	6,62,32
(0)	Construction of Cyclone shelters	•••	•••	•••	•••	12,43,00
(p)	Construction of buildings at New Delhi					2,32,54
(q)	Strengthening of infrastructure and					
	construction of buildings for					
	Institution of Administration				•••	14,00,49
(r)	Construction of buildings for					
	other departments		(-)1,21,93		(-)1,21,93	1,47,74,14
(s)	Construction of New Court Buildings		8,67,39		8,67,39	8,67,39
	Total, 051		17,28,10	(-)13	17,27,97	3,29,51,60
901	Deduct - Receipts & Recoveries					
701	on Capital Account					(-)1,46,85
	-					
	Total, 60		17,28,10	(-)13	17,27,97	3,28,04,75
	<del>-</del>					

STATEMENT NO. 13 - DETAILED STATEMENT OF CAPITAL EXPENDITURE DURING AND TO END OF THE YEAR 2006-2007 (Figures in **bold** represent Charged expenditure)

	Name of expenditure		Expenditure during	g the year		Expenditure
		Non-Plan	Plan	Centrally Sponsored Plan Schemes	Total	to the end of the year
	(1)	(2)	(3)	(4)	(5)	(6)
A Coni	tal Account of General Services - (Concld.)	(1	n Thousands of Ruj	pees)		
4059	Capital Outlay on Public Works - (Concld.)					
80	General-					
001	Direction & Administration	31,85	34,35		66,20	15,79,58
052	Machinery & Equipment					1,60,86
800	Other Expenditure					95,00
	_					<u> </u>
	Total, 80	31,85	34,35	•••	66,20	18,35,44
			11,56			
	Total, 4059	2,68,31	21,89,09	(-)13	24,68,83	4,76,65,40(
4070	Capital Outlay on Other					
	Administrative Services-					
195	Investment in Co-operatives-					
	Share Capital Contribution to					
	A.P.Toddy Tappers Co-operative					
	Finance Corporation limited		•••			3,10,00
800	Other Expenditure-					
(a)	Share Capital contributuion to					
<i>a</i> >	A.P.Beverages Corporation Ltd.	•••	•••	•••	•••	8,33,96
(b)	Contribution for reduction of the					4 22 00 57
(-)	Market Loans		•••			4,23,98,57
(c)	Guarantee Redemption Fund	•••	 46 22	•••	 46 22	2,35,85,33
(d) (e)	Construction of Revenue Buildings Construction of APPSC Building	41,20	46,32	•••	46,32 41,20	3,86,32 41,20
(e)	Construction of AFFSC Building —	41,20		•••	41,20	41,20
	Total, 800	41,20	46,32		87,52	6,72,45,38
	Total, 4070	41,20	46,32	•••	87,52	6,75,55,38
	Total A. Capital Account of		11,56			
	General Services	3,09,51	3,41,01,31	(-)13	3,44,22,25	16,28,36,31
В.	Capital Account of Social Services-					
(a)	Capital Account of Education,					
	Sports, Art & Culture-					
4202	Capital Outlay on Education,					
	Sports, Art & Culture -					
01	General Education-					
201	Elementary Education-					
(a)	Construction of building for					
	Teachers Training Institutes	•••				4,87,83
(b)	Upgradation of Primary Education					
, .	School Buildings					49,32,65
(c)	Construction of Buildings under					0 - 1 - 1 -
	Sarva Siksha Abhiyan(SSA)	•••				9,64,11
(d)	Other Schemes	•••	•••	•••	•••	13,45,63
	Total, 201					77,30,22

⁽A) Includes Rs5,71,95 thousand being the expenditure incurred upto 31st October,1956 in Ex-Hyderabad State.

STATEMENT NO. 13 - DETAILED STATEMENT OF CAPITAL EXPENDITURE DURING AND TO END OF THE YEAR 2006-2007 (Figures in **bold** represent Charged expenditure)

	Name of expenditure	]	Expenditure			
		Non-Plan	Plan	Centrally Sponsored Plan Schemes	Total	to the end of the year
	(1)	(2)	(3)	(4)	(5)	(6)
В.	Capital Account of Social Srvices- (Contd.)	(Iı	Thousands of Ru	pees)		
(a)	Capital Account of Education, Sports,					
(a)	Art & Culture- (Concld.)					
01	General Education-(Concld.)					
202	Secondary Education		65,57,40	1,18,32	66,75,72	1,14,67,35
203	University & Higher Education	•••	10,34,50		10,34,50	64,80,23
789	Special component plan for	•••	10,54,50	•••	10,54,50	04,00,23
707	Scheduled Castes					32,97
800	Other Expenditure	•••			•••	2,89,33
000	Other Experientare	•••	•••	•••	•••	2,07,33
	Total, 01		75,91,90	1,18,32	77,10,22	2,60,00,10
02	Technical Education-					
103	Technical Schools					4,44,93
104	Polytechnics				•••	36,46,82
	Total, 02					40,91,75
03	Sports & Youth Services-					
102	Sports Stadium -					
(a)	Construction of State					
. ,	Level Sports Complex at Hakimpet					1,04,58
(b)	Construction of Indoor Stadium at					, ,
` '	Karamchedu and Chirala, Prakasam Dist.					43,74
(c)	Construction of Indoor Stadium and					ŕ
. ,	Swimming Pool					26,00
800	Other Expenditure		30,11		30,11	89,36
	r		,		,	
	Total, 03		30,11	•••	30,11	2,63,68
04	Art & Culture-					
104	Archives					30,71
105	Public Libraries					9,40
106	Museums					31,51
800	Other Expenditure			47,65	47,65	79,76
	Total, 04	•••		47,65	47,65	1,51,38
	Total, 4202	•••	76,22,01	1,65,97	77,87,98	3,05,06,91
	Total, (a)		76,22,01	1,65,97	77,87,98	3,05,06,91

STATEMENT NO. 13 - DETAILED STATEMENT OF CAPITAL EXPENDITURE DURING AND TO END OF THE YEAR 2006-2007 (Figures in **bold** represent Charged expenditure)

	Name of expenditure	E	xpenditure during		Expenditure	
	-	Non-Plan	Plan	Centrally Sponsored Plan Schemes	Total	to the end of the year
	(1)	(2)	(3)	(4)	(5)	(6)
			Thousands of Ru	pees)		
В.	Capital Account of Social Services - (Cont					
(b)	Capital Account of Health and Family Welfa	are-				
4210	Capital Outlay on Medical and Public Health-					
01	Urban Health Services-					
110	Hospitals and Dispensaries-					
(a)	Construction of Out Patient block					
	in Osmania General Hospital,					
	Hyderabad					1,37,63
(b)	Buildings(MNJ Institute of Oncology and					
	Regional Cancer Centre, Hyderabad	•••	83,31		83,31	83,3
(b)	Other Buildings					58,75,37
	Total, 01		83,31		83,31	60,96,31
02	- Rural Health Services -					
101	Health sub-centres		5 79 40		5 79 40	5 70 10
101		•••	5,78,49		5,78,49	5,78,49
	Primary Health Centres -					
(a)	Buildings under Minimum Needs					1 40 11 0
(I-)	Programmes		•••		•••	1,48,11,9
(b)	Other Buildings	•••	•••	•••	•••	2,44,05
	Total, 103					1,50,56,03
796	Tribal Areas Sub-Plan					1,33,00
	Total, 02		5,78,49		5,78,49	1,57,67,52
03	Medical Education, Training and Research-					
101	Ayurveda					73,20
102	Homoeopathy					30,5
103	Unani					6,48
105						17,64,54
	Total, 03					18,74,79
	- Total, 03	•••	•••	•••	•••	10,74,7
04	Public Health-					
101	Prevention and Control of Diseases-					
(a)	National Leprosy Control Programme					1,65,83
(b)	Other Schemes					60,30
	Total, 101					2,26,13
200	Other Programmes					1,78,42
	Total, 04					4,04,55

STATEMENT NO. 13 - DETAILED STATEMENT OF CAPITAL EXPENDITURE DURING AND TO END OF THE YEAR 2006-2007 (Figures in **bold** represent Charged expenditure)

	Name of expenditure		Expenditure during	<u> </u>		Expenditure
		Non-Plan	Plan	Centrally Sponsored Plan Schemes	Total	to the end of the year
	(1)	(2)	(3)	(4)	(5)	(6)
		1)	(In Thousands of Ru	pees)		
<b>B.</b>	Capital Account of Social Services - (Cont Capital Account of Health and Family Welfa					
<b>(b)</b> 4210	Capital Outlay on Medical and Public Health-		,			
80	General -	Conciu.)				
789	Special Component Plan for					
707	Scheduled Castes-					
	Construction of Medical Buildings					11,17,88
796	Tribal Areas Sub-Plan -		•••		••••	11,17,00
	Construction of Medical Buildings					1,12,57
800	Other Expenditure -					, ,
(a)	Construction of Medical Buildings			•••	•••	15,51,93
(b)	Other Schemes					27,73,56
	-					
	Total, 4210		6,61,80		6,61,80	2,96,99,11
4211	Capital Outlay on Family Welfare-					
101	Rural Family Welfare Services		15,00		15,00	83,92
103	Maternity and Child Health					2,03,12
106	Services and Supplies					81
108	Selected Area Programme-					
(a)	India Population Project - II					13,15,50
(b)	Other Schemes					88,96
	Total, 108					14,04,46
	Total, 4211		15,00		15,00	16,92,31 (B
	Total, (b)		6,76,80		6,76,80	3,13,91,42
(c)	Capital Account of Water Supply, Sanitation	ı <b>,</b>				
4215	Housing and Urban Development - Capital Outlay on Water Supply and Sanitation	١ -				
01	Water Supply-	•				
101	Urban Water Supply-					
(a)	Hyderabad Water Works (including Manjira)					4,30,61,88
(b)	Mehadrigadda Reservoir Scheme					5,18,11
(c)	Manjira Water Supply Scheme					4,43,95
(d)	Warangal Water Supply Scheme		1,18,68		1,18,68	16,95,82
(e)	Supply of Water to Nagarjuna Fertilizers					•
	and Godavari Fertilizers, Kakinada					9,08,42
(f)	State Finance Commission - Water					
	Supply Scheme in Municipal Areas					19,53,43
(g)	Other Schemes					2,04,65
	Total, 101	•••	1,18,68		1,18,68	4,87,86,26

⁽B) Includes Rs20,45 thousand being the expenditure incurred upto 31st October, 1956 in Ex-Hyderabad State.

STATEMENT NO. 13 - DETAILED STATEMENT OF CAPITAL EXPENDITURE DURING AND TO END OF THE YEAR 2006-2007 (Figures in **bold** represent Charged expenditure)

	Name of expenditure	E	xpenditure during	g the year		Expenditure
	_	Non-Plan	Plan	Centrally Sponsored Plan Schemes	Total	to the end of the year
	(1)	(2)	(3)	(4)	(5)	(6)
В.	Capital Account of Social Services - (Conto	(In	Thousands of Ruj	pees)		
(c)	Capital Account of Water Supply, Sanitation,					
(0)	Housing and Urban Development -(Contd.)					
4215	Capital Outlay on Water Supply and Sanitation	-(Concld.)				
01	Water Supply-(Concld.)					
102	Rural Water Supply -					
(a)	National Water Supply					
	and Sanitation Scheme			•••		1,30,50
(b)	Assistance to PR bodies under SFC					
	for Rural Water Supply Schemes					41,97,55
(c)	Assistance to Panchayati Raj Bodies					2,92,24,54
(d)	Assistance to PR Bodies for P.W.S.					2,58,60,44
(e)	ARWSP for problem villages					6,35,08,44
(f)	Assistance to PR bodies for SMP					1,21,52,71
(g)	PMGY Programme					60,51,46
(h)	Assistance to Panchayat Raj bodies					
	for Major Panchayats (UWS)					3,26,79
(i)	Assistance to Panchayati Raj					
	Bodies for PWS under EFC					14,86,71
(l)	Other Schemes	•••	•••		•••	67,42
	Total, 102					14,30,06,56
100	_					
190	Investments in PS and other UTs -					
	Investments in Hyderabad Metropolitan					
<b>5</b> 00	Water Supply Sewerage Board	•••	•••	•••	•••	1,11,44,89
789	Special component plan for Scheduled Castes-					22.56.04
(a)	Assistance to PR bodies for PWSS	•••	•••	•••	•••	22,76,04
(b)	SCs Pushkarams	•••	•••		•••	16
	Total, 789					22,76,20
706						
796	Tribal Areas Sub-plan-					5.56.51
900	Assistance to ITDAs for PWSS		•••	•••	•••	5,56,51
800	Other Expenditure					2.06.42
(a)	Improvement Works under Local Bodies Other Schemes	•••	•••	•••	•••	2,06,42
(b)	Other Schemes			•••	•••	94,21
	Total, 800					3,00,63
	Total, 01		1,18,68		1,18,68	20,60,71,05
02	Sewerage & Sanitation -					
101	Urban Sanitation Services-					
	Hyderabad Drainage Works	•••		•••		1,22,98
	_		1 10 70		1 10 70	
	Total, 4215		1,18,68		1,18,68	20,61,94,03(

⁽C) Includes Rs2,35,30 thousand being the expenditure incurred upto 31st October, 1956 in Ex-Hyderabad State.

STATEMENT NO. 13 - DETAILED STATEMENT OF CAPITAL EXPENDITURE DURING AND TO END OF THE YEAR 2006-2007 (Figures in **bold** represent Charged expenditure)

	Name of expenditure	E	xpenditure during	g the year		Expenditure
		Non-Plan	Plan	Centrally Sponsored Plan Schemes	Total	to the end of the year
	(1)	(2)	(3)	(4)	(5)	(6)
D	Conital Assessment of Social Sources (Contd.)		Thousands of Ru	pees)		
<b>B.</b> (a)	Capital Account of Social Services - (Contd. Capital Account of Water Supply, Sanitation,					
(c)	Housing and Urban Development -(Contd.)	•				
1216	<u> </u>					
4216	Capital Outlay on Housing-					
01	Government Residential Buildings-					
106	General Pool Accommodation-		1 77 10		1 77 10	26.04.74
(a)	Residential Accommodation	•••	1,77,19		1,77,19	36,04,74
(b)	Rental Housing Schemes	•••	4,61	•••	4,61	76,76,52
(c)	Upgradation of standards of					2 01 42
(1)	Judicial Administration		•••		•••	2,81,43
(d)	Upgradation of standards of					2 00 62
	Jails Administration	•••	•••	•••	•••	2,09,63
(e)	Upgradation of standards of					
	Medical & Health Administration	•••	•••	•••	•••	2,48,23
(f)	Other Schemes		•••	•••		12,61,32
	Total, 106		1,81,80		1,81,80	1,32,81,87
700	Other Housing					
	Other Housing-					2 14 69
(a)	Industrial Housing Scheme	•••	•••	•••	•••	2,14,68
(b)	Low Income Group Housing Scheme	•••	•••	•••	•••	1,14,13
(c)	Other Schemes	•••	•••	•••	•••	57,78
	Total, 700		•••		•••	3,86,59
	Total, 01		1,81,80		1,81,80	1,36,68,46
02	Urban Housing -					
190	Investments in Public Sector &					
170	Other Undertakings-					
(a)	State Police Housing Corporation					1,80,74
(b)	Other Schemes		•••		•••	25,00
(0)		•••	•••	•••		23,00
	Total, 190					2,05,74
195	Investments in Co-operatives-					
-,,	Investment in A.P. Co-operative					
	Housing Federation Limited					1,83,80
	Total, 195					1,83,80
	·					

STATEMENT NO. 13 - DETAILED STATEMENT OF CAPITAL EXPENDITURE DURING AND TO END OF THE YEAR 2006-2007 (Figures in **bold** represent Charged expenditure)

	Name of expenditure	E	xpenditure during	g the year		Expenditure
		Non-Plan	Plan	Centrally Sponsored Plan Schemes	Total	to the end of the year
	(1)	(2)	(3)	(4)	(5)	(6)
		(In	Thousands of Ru	pees)		
В.	Capital Account of Social Services - (Contd.)					
(c)	Capital Account of Water Supply, Sanitation,					
1016	Housing and Urban Development -(Concld.)					
4216	Capital Outlay on Housing - (Concld.)					
901	Deduct - Receipts and Recoveries					( )14
	on Capital Account	•••	•••	•••	•••	(-)14
	Total, 02					3,89,40
03	Rural Housing-					
190	Investments in Public Sector					
170	and Other Undertakings	•••		•••		25,00
80	General-	•••	•••	•••	•••	23,00
001	Direction & Administration			•••		50,33
052	Machinery and Equipment			•••		5,26
	_					
	Total, 80		•••	•••		55,59
	Total, 4216	•••	1,81,80		1,81,80	1,41,38,45(D
4217	Capital Outlay on Urban Development -					
60	Other Urban Development Schemes					
800	Other Expenditure					
	Assistance to Municipalities under					
	State Finance Commission for					
	construction of School Buildings					7,50,00
						7,50,00
		•••	•••	•••	•••	7,30,00
	Total, (c)	•••	3,00,48		3,00,48	22,10,82,48
(d)	Capital Account of Information					
	and Broadcasting -					
4220	Capital Outlay on Information					
	and Publicity-					
01	Films-					
190	Investments in Public Sector and					
	other undertakings-					c 45 05
<i>c</i> 0	Film Development Corporation	•••	•••	•••	•••	6,45,27
60	Others-					
190	Investments in Public Sector and					2.00
	other Undertakings				•••	2,00
	Total, 4220	•••		•••	•••	6,47,27

⁽D) Includes Rs1,64,38 thousand being the expenditure incurred upto 31st October 1956 in Ex-Hyderabad State.

STATEMENT NO. 13 - DETAILED STATEMENT OF CAPITAL EXPENDITURE DURING AND TO END OF THE YEAR 2006-2007 (Figures in **bold** represent Charged expenditure)

					Expenditure	
		Non-Plan	Plan	Centrally Sponsored Plan Schemes	Total	to the end of the year
	(1)	(2)	(3)	(4)	(5)	(6)
- D	Control Account of Control Control (Control		(In Thousands of Ruj	pees)		
B. (e)	Capital Account of Social Services - (Contd.) Capital Account of Welfare of Scheduled					
(C)	Castes, Scheduled Tribes and Other					
	Backward Classes					
4225	Capital Outlay on Welfare of Scheduled					
	Castes, Scheduled Tribes and Other					
	Backward Classes -					
01	Welfare of Scheduled Castes -					
190	Investments in Public Sector and					
	other Undertakings -					
	Investments in A.P. Scheduled Castes		0.25.00		0.27.00	76 21 16
105	Co-operative Finance Corporation	•••	8,25,00		8,25,00	76,31,16
195 (a)	Investments in Co-operatives- Investments in Andhra Pradesh Scheduled					
(a)	Caste Co-operative Finance Corporation					1,55,32,75
(b)	Other schemes					65,00
(0)	——————————————————————————————————————		<b></b>	···		
	Total, 195					1,55,97,75
277	Education-					
(a)	Buildings	17	40,21	66,23	1,06,61	48,97,00
(b)	Construction of buildings for Residential					
	School Complexes (DPIP-I)					1,11,65,00
(c)	Velugu Project - Residential Schools					
	under Rural Poverty Project(DPIP-II)	•••	•••			2,06,15,17
(d)	Other Schemes	•••				61,85,91
	Total, 277	17	40,21	66,23	1,06,61	4,28,63,08
800	Other Expenditure-					
(a)	Construction of Community Halls					
	for inter-caste marriages and erection of					
	Ambedkar Statues		66,28		66,28	17,02,24
(b)	Other Schemes					4,00,79
	Total, 800		66,28		66,28	21,03,03
	Total, 01	17	9,31,49	66,23	9,97,89	6,81,95,02
02	Welfare of Scheduled Tribes -					
195	Investments in Co-operatives-					
(a)	Investments in Girijan Co-operative					2 56 02
(b)	Corporation, Visakhapatnam Other Investments	•••		•••	•••	3,56,93 73,13
(0)	——————————————————————————————————————	•••		•••		73,13
	Total, 195					4,30,06

STATEMENT NO. 13 - DETAILED STATEMENT OF CAPITAL EXPENDITURE DURING AND TO END OF THE YEAR 2006-2007 (Figures in **bold** represent Charged expenditure)

	Name of expenditure	I	Expenditure			
		Non-Plan	Expenditure during Plan	Centrally Sponsored Plan Schemes	Total	to the end of the year
	(1)	(2)	(3)	(4)	(5)	(6)
_			Thousands of Ruj	pees)		
В.	Capital Account of Social Services - (Contd.	)				
(e)	Capital Account of Welfare of Scheduled					
	Castes, Scheduled Tribes and Other					
	Backward Classes - (Contd.)					
4225	Capital Outlay on Welfare of Scheduled					
	Castes, Scheduled Tribes and Other					
	Backward Classes - (Contd.)					
02	Welfare of Scheduled Tribes - (Concld.)					
277	Education -					
(a)	Construction of Hostel Buildings for Girls			•••	•••	2,48,99
(b)	Construction of Buildings for Ashram					
	Schools & Boys and Girls Hostels		•••	63,28	63,28	68,74,85
(c)	Construction of Buildings for Boys					
	Hostels with assistance from					
	Government of India					2,72,09
(d)	Buildings for School Complexes		1,93,73		1,93,73	86,02,22
(e)	Construction of buildings for					
	Vocational Training Institutions					4,15,51
(f)	Schemes under Article 275				•••	7,67,50
(g)	Other Buildings					13,30,11
	Total, 277		1,93,73	63,28	2,57,01	1,85,11,27
800	Other Expenditure -					
(a)	Construction of Roads under					
()	NABARD Programmes		31,07,08		31,07,08	48,68,38
(b)	Other Schemes					55,00
(0)	——————————————————————————————————————					
	Total, 800		31,07,08		31,07,08	49,23,38
	Total, 02		33,00,81	63,28	33,64,09	2,38,64,71
03	Welfare of Backward Classes -					
190	Investments in Public Sector and Other					
	Undertakings					
(a)	Investments in AP BC Co-op Finance					
	Corporation		3,64,00		3,64,00	58,49,00
(b)	Investments in AP Washermen Co-op					
` ′	Societies Federation		25,00		25,00	3,05,00
(c)	Investments in AP Nayee Brahmins		- , - •		- ,	-,,-
\-/	Co-operative Societies Federation Ltd.		25,00		25,00	75,00
(d)	Other schemes		25,00			1,92,50
(4)				•••	•••	
	Total, 190		4,14,00		4,14,00	64,21,50

STATEMENT NO. 13 - DETAILED STATEMENT OF CAPITAL EXPENDITURE DURING AND TO END OF THE YEAR 2006-2007 (Figures in **bold** represent Charged expenditure)

	Name of expenditure		Expenditure			
	_	Non-Plan	Plan	Centrally Sponsored Plan Schemes	Total	to the end of the year
	(1)	(2)	(3)	(4)	(5)	(6)
			(In Thousands of Ru	pees)		
В.	Capital Account of Social Services - (Contd.)					
(e)	Capital Account of Welfare of					
	ScheduledCastes, Scheduled					
1225	Tribes and Other Backward Classes - (Concld	.)				
4225	Capital Outlay on Welfare of Scheduled					
	Castes, Scheduled Tribes and Other					
02	Backward Classes -(Concld.)					
03	Welfare of Backward Classes -(Concld.)					
195	Investments in Co-operatives -					
(a)	Investments in Andhra Pradesh					60.55.59
<i>a</i> >	Backward Classes FinanceCorporation		•••	•••	•••	69,55,58
(b)	Investments in Andhra Pradesh Washermen					4 10 70
( )	Co-operative Societies Federation Other Schemes		•••	•••	•••	4,18,73
(c)	Other Schemes			•••	•••	1,71,91
	Total, 195					75,46,22
277	Education -					
(a)	Construction of Hostel Buildings for					
()	Backward Classes Students					14,41,28
(b)	Construction of Residential					,,
(-)	School Hostel Buildings					12,88,55
(c)	Other Buildings					61,87,47
(d)	Buildings		11,05,22	2,59,43	13,64,65	13,64,65
	Total, 277		11,05,22	2,59,43	13,64,65	1,02,81,95
	Total, 03		15,19,22	2,59,43	17,78,65	2,42,49,67
80	General -					
190	Investment in Public Sector					
	and other Undertakings -					
(a)	Investments in A.P.State Minorities					
	Finance Corporation Ltd.		14,10,00		14,10,00	1,08,05,00
(b)	Other schemes					99,37
	Total, 190		14,10,00		14,10,00	1,09,04,37
800	Other Expenditure -					
	Welfare of Scheduled Castes,					
	Scheduled Tribes and Other					
	Backward Classes					13,88,56
	Total, 80		14,10,00		14,10,00	1,22,92,93
	Total, 4225	17	71,61,52	3,88,94	75,50,63	12,86,02,33

STATEMENT NO. 13 - DETAILED STATEMENT OF CAPITAL EXPENDITURE DURING AND TO END OF THE YEAR 2006-2007 (Figures in **bold** represent Charged expenditure)

	Name of expenditure	Ex	xpenditure during	g the year		Expenditure
		Non-Plan	Plan	Centrally Sponsored Plan Schemes	Total	to the end of the year
	(1)	(2)	(3)	(4)	(5)	(6)
		(In T	Thousands of Ru	pees)		
В.	Capital Account of Social Services - (Conto	d.)				
<b>(g)</b>	Capital Account of SocialWelfare and Nutri					
4235	Capital Outlay on Social Security and Welfare	-				
01	Rehabilitation -					
105	Repatriates from Sri Lanka					3,00
800	Other Expenditure	••	•••	•••	•••	1,13
	Total, 01					4,13
02	Social Welfare -					
101	Welfare of the Handicapped -					
(a)	Investments in Andhra Pradesh					
	Vikalangula Co-operative					
	Finance Corporation		34,00		34,00	7,17,22
(b)	Construction of Hostel/Home					
	buildings for Handicapped persons		6,42		6,42	2,90,57
(c)	Other Schemes			•••		5,00
	Total, 101		40,42		40,42	10,12,79
102	Child Welfare -					
(a)	Construction of Buildings for Anganwadi					
	& Godowns under World Bank assisted					
	enriched ICDS Project			(-)4	(-)4(#)	1,64,56,56
(b)	Investments in A.P. Women's					
	Co-operative Finance Corporation					10,22,00
	Total, 102			(-)4	(-)4	1,74,78,56
103	Women's Welfare -					
(a)	Investments in A.P. Women's					
	Co-operative Finance Corporation	•••				4,04,28
(b)	Buildings					2,50,00
(c)	Construction of buildings with the					
	assistance of Netherlands(Phase-II)					2,27,50
(d)	Other Schemes	•••	•••	•••	•••	16,00,78
	Total, 103					24,82,56
104	Welfare of Aged, Infirm & Destitutes -					
(a)	Construction of Buildings for Children					
	Homes for Child Beggars			•••		3,16,61
(b)	Rehabilitation of Beggars, maintenance of					
	homes for Beggars including child Beggars		5,00		5,00	71,05
	Total, 104		5,00		5,00	3,87,66

^(#) Reasons for minus figure not intimated by the Department.

STATEMENT NO. 13 - DETAILED STATEMENT OF CAPITAL EXPENDITURE DURING AND TO END OF THE YEAR 2006-2007 (Figures in **bold** represent Charged expenditure)

	Name of expenditure	Ex	kpenditure durin	g the year		Expenditure to the end of the year
		Non-Plan	Plan	Centrally Sponsored Plan Schemes	Total	
	(1)	(2)	(3)	(4)	(5)	(6)
В.	Capital Account of Social Services - (Co		Thousands of Ru	pees)		
(g)	Capital Account of Social	ontu.)				
(5)	Welfare and Nutrition - (Concld.)					
4235	Capital Outlay on Social Security and Welfa	are-(Concld.)				
02	Social Welfare - (Concld.)	are (Conera.)				
106	Correctional Services			3,94	3,94	8,53,78
195	Investment in Co-operatives -	•••	•••	3,7 !	3,71	0,55,70
175	Investments in A. P. Women's					
	Co-operative Finance Corporation					3,89,33
789	Special Component Plan for	•••	•••	•••	•••	3,02,53
707	Schedule Castes	•••				52,93
796	Tribal Area Sub-plan					95,20
770	Titour ricu suo piun		•••	•••	•••	
	Total, 02		45,42	3,90	49,32	2,27,52,81
60	Other Social Security &					
	Welfare Programmes-					
800	Other Expenditure	•••			•••	51,75
	Total, 60				•••	51,75
	Total 4235		45,42	3,90	49,32	2,28,08,69
	Total, (g)		45,42	3,90	49,32	2,28,08,69
(h)	Capital Account of Other					
(11)	Social Services -					
4250	Capital Outlay on Other					
+230	Social Services -					
101	Natural Calamities					1,20,33,20
195		•••	•••	•••	•••	86,70
203	Employment-	•••	•••	•••	•••	30,70
(a)	Employment production oriented					
(a)	Co-operative Societies					1,80,29
(b)	Buildings	•••	16,80	•••	16,80	3,53,83
	Other Schemes	•••		•••		23,25,51
(c)	Outer Schemes			•••	•••	
	Total, 203	•••	16,80		16,80	28,59,63

STATEMENT NO. 13 - DETAILED STATEMENT OF CAPITAL EXPENDITURE DURING AND TO END OF THE YEAR 2006-2007 (Figures in **bold** represent Charged expenditure)

	Name of expenditure		Expenditure durin	· · · · · · · · · · · · · · · · · · ·		Expenditure
		Non-Plan	Plan	Centrally Sponsored Plan Schemes	Total	to the end of the year
	(1)	(2)	(3)	(4)	(5)	(6)
		(1	In Thousands of Ru	pees)		
В.	Capital Account of Social Services - (Co	ncld.)				
(h)	Capital Account of Other					
	Social Services -(Concld.)					
250	Capital Outlay on Other					
	Social Services -(Concld.)					
796	Tribal Areas Sub-plan			•••	•••	77,1
800	Other Expenditure-					
(a)	Construction of Building					
. ,	for Model Residential I.T.Is.					2,00,0
(b)	Other Schemes		•••			11,8
(0)	State Seasones		•••			11,0
	Total, 800					2,11,84
	Total, 4250		16,80		16,80	1,52,68,50
	Total, (h)		16,80		16,80	1,52,68,50
	Total, B. Capital Account of					
	Social Services	17	1,58,23,03	5,58,81	1,63,82,01	45,03,07,6
				- , , -	-,,	
C.	Capital Account of Economic Services -		. , ,		-,,,	
C. (a)	Capital Account of Agriculture and Allied	activities -			-,,	
(a)	<del>-</del>	activities -			-,,,,,,,,,,,	<u> </u>
( <b>a</b> ) 401	Capital Account of Agriculture and Allied	activities -				
(a) 401 001	Capital Account of Agriculture and Allied Capital Outlay on Crop Husbandry-					7,9
(a) 401 001 103	Capital Account of Agriculture and Allied Capital Outlay on Crop Husbandry- Direction and Administration					7,9
(a) 401 001 103	Capital Account of Agriculture and Allied Capital Outlay on Crop Husbandry- Direction and Administration Seeds					7,9 3,80,1
(a) 401 001 103 104	Capital Account of Agriculture and Allied Capital Outlay on Crop Husbandry- Direction and Administration Seeds Agricultural Farms - Construction of					7,9 3,80,1
(a) 401 001 103 104	Capital Account of Agriculture and Allied Capital Outlay on Crop Husbandry- Direction and Administration Seeds Agricultural Farms - Construction of Buildings with Netherlands assistance					7,9 3,80,1 1,00,0
(a) 401 001 103 104	Capital Account of Agriculture and Allied Capital Outlay on Crop Husbandry- Direction and Administration Seeds Agricultural Farms - Construction of Buildings with Netherlands assistance Manures and Fertilizers-					7,9 3,80,1 1,00,0 (-)6,93,0
(a) 401 001 103 104 105	Capital Account of Agriculture and Allied Capital Outlay on Crop Husbandry- Direction and Administration Seeds Agricultural Farms - Construction of Buildings with Netherlands assistance Manures and Fertilizers- Purchase and Distribution of Manures Plant Protection					7,9 3,80,1 1,00,0 (-)6,93,0
(a) 401 001 103 104 105	Capital Account of Agriculture and Allied Capital Outlay on Crop Husbandry- Direction and Administration Seeds Agricultural Farms - Construction of Buildings with Netherlands assistance Manures and Fertilizers- Purchase and Distribution of Manures					7,92 3,80,12 1,00,00 (-)6,93,00
(a) 401 001 103 104 105	Capital Account of Agriculture and Allied Capital Outlay on Crop Husbandry- Direction and Administration Seeds Agricultural Farms - Construction of Buildings with Netherlands assistance Manures and Fertilizers- Purchase and Distribution of Manures Plant Protection Agricultural Engineering- Investment in Andhra Pradesh					7,9: 3,80,1: 1,00,0: (-)6,93,0: 89,1
(a) 401 0001 103 104 105 107 113	Capital Account of Agriculture and Allied Capital Outlay on Crop Husbandry- Direction and Administration Seeds Agricultural Farms - Construction of Buildings with Netherlands assistance Manures and Fertilizers- Purchase and Distribution of Manures Plant Protection Agricultural Engineering- Investment in Andhra Pradesh Agro Industries Corporation, Hyderabad					7,9 3,80,1 1,00,0 (-)6,93,0 89,1 3,11,7
(a) 401 001 103 104 105 107 113	Capital Account of Agriculture and Allied Capital Outlay on Crop Husbandry- Direction and Administration Seeds Agricultural Farms - Construction of Buildings with Netherlands assistance Manures and Fertilizers- Purchase and Distribution of Manures Plant Protection Agricultural Engineering- Investment in Andhra Pradesh Agro Industries Corporation, Hyderabad Horticulture & Vegetable Crops					7,9 3,80,1 1,00,0 (-)6,93,0 89,1 3,11,7
(a) 401 001 103 104 1105 1107 1113	Capital Account of Agriculture and Allied Capital Outlay on Crop Husbandry- Direction and Administration Seeds Agricultural Farms - Construction of Buildings with Netherlands assistance Manures and Fertilizers- Purchase and Distribution of Manures Plant Protection Agricultural Engineering- Investment in Andhra Pradesh Agro Industries Corporation, Hyderabad Horticulture & Vegetable Crops Investments in Co-operatives -					7,9 3,80,1 1,00,0 (-)6,93,0 89,1 3,11,7
(a) 4401 0001 1103 1104 1105 1107 1113	Capital Account of Agriculture and Allied Capital Outlay on Crop Husbandry- Direction and Administration Seeds Agricultural Farms - Construction of Buildings with Netherlands assistance Manures and Fertilizers- Purchase and Distribution of Manures Plant Protection Agricultural Engineering- Investment in Andhra Pradesh Agro Industries Corporation, Hyderabad Horticulture & Vegetable Crops Investments in Co-operatives - Investments in P.A.C.S. for non-credit					7,99 3,80,19 1,00,00 (-)6,93,00 89,1 3,11,77 2,14,36
(a) 401 001 103 104 105 117 113 119 (a)	Capital Account of Agriculture and Allied Capital Outlay on Crop Husbandry- Direction and Administration Seeds Agricultural Farms - Construction of Buildings with Netherlands assistance Manures and Fertilizers- Purchase and Distribution of Manures Plant Protection Agricultural Engineering- Investment in Andhra Pradesh Agro Industries Corporation, Hyderabad Horticulture & Vegetable Crops Investments in Co-operatives - Investments in P.A.C.S. for non-credit business promotion activities					7,99 3,80,19 1,00,00 (-)6,93,00 89,1 3,11,77 2,14,36
(a) 4401 0001 1003 1004 1105 1107 1113	Capital Account of Agriculture and Allied Capital Outlay on Crop Husbandry- Direction and Administration Seeds Agricultural Farms - Construction of Buildings with Netherlands assistance Manures and Fertilizers- Purchase and Distribution of Manures Plant Protection Agricultural Engineering- Investment in Andhra Pradesh Agro Industries Corporation, Hyderabad Horticulture & Vegetable Crops Investments in Co-operatives - Investments in P.A.C.S. for non-credit business promotion activities Investments in Farming					7,92 3,80,15 1,00,00 (-)6,93,00 89,1 3,11,77 2,14,35
(a) 401 001 103 104 105 107 113 119 (a) (b)	Capital Account of Agriculture and Allied Capital Outlay on Crop Husbandry- Direction and Administration Seeds Agricultural Farms - Construction of Buildings with Netherlands assistance Manures and Fertilizers- Purchase and Distribution of Manures Plant Protection Agricultural Engineering- Investment in Andhra Pradesh Agro Industries Corporation, Hyderabad Horticulture & Vegetable Crops Investments in Co-operatives - Investments in P.A.C.S. for non-credit business promotion activities Investments in Farming Co-operative Societies					7,92 3,80,13 1,00,00 (-)6,93,00 89,1 3,11,77 2,14,3 1,14,4 2,38,5
(a) 401 001 103 104 105 107 113 119 (a) (b)	Capital Account of Agriculture and Allied Capital Outlay on Crop Husbandry- Direction and Administration Seeds Agricultural Farms - Construction of Buildings with Netherlands assistance Manures and Fertilizers- Purchase and Distribution of Manures Plant Protection Agricultural Engineering- Investment in Andhra Pradesh Agro Industries Corporation, Hyderabad Horticulture & Vegetable Crops Investments in Co-operatives - Investments in P.A.C.S. for non-credit business promotion activities Investments in Farming Co-operative Societies Other schemes					7,92 3,80,13 1,00,00 (-)6,93,00 89,1 3,11,77 2,14,3 1,14,4 2,38,5
(a) 401 0001 103 104 105 107 113 119 195 (a) (b)	Capital Account of Agriculture and Allied Capital Outlay on Crop Husbandry- Direction and Administration Seeds Agricultural Farms - Construction of Buildings with Netherlands assistance Manures and Fertilizers- Purchase and Distribution of Manures Plant Protection Agricultural Engineering- Investment in Andhra Pradesh Agro Industries Corporation, Hyderabad Horticulture & Vegetable Crops Investments in Co-operatives - Investments in P.A.C.S. for non-credit business promotion activities Investments in Farming Co-operative Societies					7,92 3,80,13 1,00,00 (-)6,93,00 89,1 3,11,73 2,14,33 1,14,43 2,38,52 4,13 (-)24,8
(a) 401 001 103 104 1105 1107 1113 119 (a) (b) (c)	Capital Account of Agriculture and Allied Capital Outlay on Crop Husbandry- Direction and Administration Seeds Agricultural Farms - Construction of Buildings with Netherlands assistance Manures and Fertilizers- Purchase and Distribution of Manures Plant Protection Agricultural Engineering- Investment in Andhra Pradesh Agro Industries Corporation, Hyderabad Horticulture & Vegetable Crops Investments in Co-operatives - Investments in P.A.C.S. for non-credit business promotion activities Investments in Farming Co-operative Societies Other schemes Deduct-Receipts and Recoveries					7,9 3,80,1 1,00,0 (-)6,93,0 89,1 3,11,7 2,14,3 1,14,4 2,38,5 4,1

STATEMENT NO. 13 - DETAILED STATEMENT OF CAPITAL EXPENDITURE DURING AND TO END OF THE YEAR 2006-2007 (Figures in **bold** represent Charged expenditure)

	Name of expenditure	I		Expenditure		
		Non-Plan	Plan	Centrally Sponsored Plan Schemes	Total	to the end of the year
	(1)	(2)	(3)	(4)	(5)	(6)
	Conital Associated Francisco Comisson (Co		Thousands of Ru	pees)		
C.	Capital Account of Economic Services - (Co Capital Account of Agriculture and Allied a		4)			
(a) 4401	Capital Outlay on Crop Husbandry-(Concld.)	ctivities - (Cont	u.)			
789	Special Component Plan for Scheduled					
709	Castes - Construction of Buildings with					
	Netherlands assistance					21,50
796	Tribal Areas Sub-plan -	•••	•••	•••	•••	21,30
(a)	Construction of Buildings with					
(a)	Netherlands assistance					60,75
(b)	Other Schemes	•••	•••	•••	•••	28,79
(b)	Other Schemes	•••	•••	•••	•••	20,19
	Total, 796					89,54
800	Other Expenditure-					
(a)	Investments in Andhra Pradesh					
(a)	Agro Industries Corporation,					
	Hyderabad					2,80,00
(b)	Other Schemes	•••	•••	•••	•••	2,50,00
(b)	Other Schemes	•••	•••	•••	•••	2,31,14
	Total, 800					5,31,14
	Total, 4401					13,84,77 (E
4402	Capital Outlay on Soil and					
4402	Water Conservation -					
102	Soil Conservation					1,33
102	Son Conservation	···	•••	···		
	Total, 4402		•••		•••	1,33
4403	Capital Outlay on Animal Husbandry-					
101	Veterinary Services and Animal Health					2,80,90
102	Cattle & Buffalo Development			•••		2,69,25
103	Poultry Development-					, ,
	Investment in A.P. Meat & Poultry					
	Development Corporation					27,81,65
104	Sheep and Wool Development				•••	15,29
106	Other Livestock Development					69
107	Fodder and feed Development		•••		•••	6,48
190	Investments in Public Sector and	•••	•••	•••	•••	0,.0
-20	Other Undertakings				•••	53
800	Other Expenditure			•••		5,16
	Total, 4403		•••		•••	33,59,95

 $⁽E) \quad \text{Includes Rs2,89 thousand being the expenditure incurred upto 31st October, 1956 in Ex-Hyderabad State}.$ 

STATEMENT NO. 13 - DETAILED STATEMENT OF CAPITAL EXPENDITURE DURING AND TO END OF THE YEAR 2006-2007 (Figures in **bold** represent Charged expenditure)

	Name of expenditure	Expenditure during the year				Expenditure
		Non-Plan	Plan	Centrally Sponsored Plan Schemes	Total	to the end of the yea
	(1)	(2)	(3)	(4)	(5)	(6)
			(In Thousands of Ru	pees)		
	C. Capital Account of Economic Services					
(a)	Capital Account of Agriculture and Allied act	tivities - (C	ontd.)			
404	Capital Outlay on Dairy Development-					
109	Extension and Training-					
	Milk Supply Schemes					(-)1,13,
195	Investments in Co-operatives-					
(a)	Investment in Andhra Pradesh					
	Dairy Development Co-operative					
	Federation Limited, Hyderabad			1,35,00	1,35,00	51,08,
(b)	Other Co-operatives		•••			22,
(c)	Deduct-Receipts and Recoveries					
	on Capital Account		•••			(-)12,
	Total, 195			1,35,00	1,35,00	51,18,
	_					
	Total, 4404			1,35,00	1,35,00	50,04,
	_					
405	Capital Outlay on Fisheries-					
101	Inland Fisheries-					
	National Programme for					
	fishseed Development					3,25,
102	Estuarine/Brackish water fisheries -					, ,
(a)	Andhra Pradesh Aquaculture					
()	Project(World Bank aided)				•••	6,71,
(b)	Shrimp and Fish Cultural Project					7,
(0)	Similify und 11511 Culturul 110 jeec					, ,
	Total, 102				•••	6,79,
103	Marine Fisheries					9,
104	Fishing Harbour and landing facilities-					-,
(a)	Landing and berthing facilities					28,27,
(b)	Other Schemes	•••	•••	•••		5,
(c)	Fishing Harbour	•••	1,02,51	•••	1,02,51	<i>J</i> ,.
(0)	I islinig Harbour			•••		1,02,
		•••	•••	•••	•••	1,02,
	Total, 104		1,02,51			
	10tal, 104				1,02,51	29,34,9
		•••	•••		1,02,31	27,54,
190	Investments in Public Sector					
170	and other undertakings-					
	Investments in A.P.Fisheries Corporation Limited	-1				6,61,
195	Investments in Co-operatives		•••	•••		7,83,
	-	•••	•••	•••	•••	
799	Suspense Other Expanditure	•••		•••	•••	:
800	Other Expenditure-					5.01
(a)	Laying of fishing village access roads	•••	•••	•••	•••	5,91,
(b)	Other schemes	•••	•••		•••	25,
	Total, 800	•••	•••	•••		6,16,
			4.00.54			
	Total, 4405		1,02,51		1.00.71	-0 4 <del>-</del>
				•••	1,02,51	60,12,

STATEMENT NO. 13 - DETAILED STATEMENT OF CAPITAL EXPENDITURE DURING AND TO END OF THE YEAR 2006-2007 (Figures in **bold** represent Charged expenditure)

	Name of expenditure		Expenditure during	g the year		Expenditure
		Non-Plan	Plan	Centrally Sponsored Plan Schemes	Total	to the end of the year
	(1)	(2)	(3)	(4)	(5)	(6)
~			(In Thousands of Ruj	pees)		
<b>C.</b>	Capital Account of Economic Services - (Co	ntd.)				
(a)	Capital Account of Agriculture and Allied activities - (Contd.)					
4406	Capital Outlay on Forestry and Wild Life-					
01	Forestry-					
001	Direction and Administration					18
070	Communication and Buildings		•••			1,41,55
101	Forest Conservation, Development and Regene					1,.1,00
(a)	Compensatory Afforestation of Non-Forestry					
()	Lands taken under T.G.P.		46,28		46,28	11,85,95
(b)	Compensatory Afforestation of Non-Forest		-, -		-, -	,,-
. ,	Lands under Forest(CAMPA) Act, 1980	9	1,97,04	•••	1,97,13	34,03,16
(c)	Other Schemes					36,15,26
	-					
	Total, 101	9	2,43,32		2,43,41	82,04,37
190	Investments in Public Sector					
	and other Undertakings-					
	Investments in Andhra Pradesh					
	Forest Development Corporation					20,20,95
800	Other Expenditure					50,00
	Total, 01	9	2,43,32		2,43,41	1 04 17 05
	- Total, 01		2,43,32		2,43,41	1,04,17,05
02	Environmental Forestry and Wild Life -					
111	Zoological Park			•••		60,01
800	Other Expenditure					4,67
	-					
	Total 02				•••	64,68
	Total, 4406	9	2,43,32		2,43,41	1,04,81,73
4408	Capital Outlay on Food Storage and Warehous	ing-				
01	Food-					
195	Investments in Co-operatives					1,17
02	Storage and Warehousing-					
190	Investments in Public Sector and other Undertakings-					
	Investments in Andhra Pradesh					
	State Warehousing Corporation, Hyderabad					3,80,86
195	Investments in Co-operatives-	•••	•••		•••	2,30,00
1,0	Investments in Marketing Co-operatives					
	for Upgradation/Renovation of Godowns					(-)3
800	Other Expenditure					5,36,34
	-					
	Total, 4408					9,18,34

STATEMENT NO. 13 - DETAILED STATEMENT OF CAPITAL EXPENDITURE DURING AND TO END OF THE YEAR 2006-2007 (Figures in **bold** represent Charged expenditure)

	Name of expenditure	E	xpenditure during	g the year		Expenditure	
		Non-Plan	Plan	Centrally Sponsored Plan Schemes	Total	to the end of the year	
	(1)	(2)	(3)	(4)	(5)	(6)	
C	Carital Assessment of Francisco Comissos (Co	(In	Thousands of Ruj	pees)			
C.	Capital Account of Economic Services - (Co	nta.)					
(a)	Capital Account of Agriculture and Allied activities - (Contd.)						
4425	Capital Outlay on Co-operation -						
107	Investments in Credit Co-operatives -						
(a)	Co-operative Central Bank Limited					2,61,02	
(b)	Co-operative Agricultural Development Bank					1,10,97	
(c)	Contribution to Share						
	Capital Co-operative Credit						
	Institutions (Borrowing from RBI)					18,09,49	
(d)	State Contribution to Share Capital						
	Credit Co-operative Institutions					17,01,88	
(e)	Other Schemes					2,38,34	
(f)	Deduct-Receipts and Recoveries						
	on Capital Account	(-)4,01		(-)42,93	(-)46,94(*)	(-)16,01,10	
	Total, 107	(-)4,01		(-)42,93	(-)46,94	25,20,60	
108	Investments in other Co-operatives-						
(a)	Investments in Co-operative						
	Farmers Service Centres(100% NCDC)	•••			•••	7,29,13	
(b)	Investment in other						
	Co-operative Societies					5,89,99	
(c)	Investments for Assistance						
	to Integrated Co-operative						
	Development Projects(NCDC) Scheme	•••		14,47,59	14,47,59	48,79,76	
(d)	Assistance to ICDP, GUNTUR					1,84,66	
(e)	Other schemes					(-)14,95	
(f)	Deduct-Receipts and Recoveries						
	on Capital Account	(-)32,82		(-)5,93	(-)38,75 ^(*)	(-)16,73,67	
	Total, 108	(-)32,82		14,41,66	14,08,84	46,94,92	
195	Investments in Co-operatives-						
(a)	Investments in Co-operative Central Bank					2,16,62,42	
(b)	Other Schemes					9,50,00	
(c)	Deduct-Receipts and Recoveries						
	on Capital Account		(-)30,40	•••	(-)30,40(*)	(-)30,40	
	Total, 195		(-)30,40		(-)30,40	2,25,82,02	
796	- Tribal Areas Sub-plan -						
	State Contribution to Credit						
	Institutions					1,60,30	
	Total, 4425	(-)36,83	(-)30,40	13,98,73	13,31,50	2,99,57,84(F	

⁽F) Includes Rs76,29 thousand being the expenditure incurred upto 30th September, 1953 in composite Madras State and Rs77,00 thousand incurred upto 31st October, 1956 in Ex-Hyderabad State.

^(*) Reasons for minus figure have not been intimated by the Department.

STATEMENT NO. 13 - DETAILED STATEMENT OF CAPITAL EXPENDITURE DURING AND TO END OF THE YEAR 2006-2007 (Figures in **bold** represent Charged expenditure)

	Name of expenditure	Ex	xpenditure during	g the year		Expenditure	
		Non-Plan	Plan	Centrally Sponsored Plan Schemes	Total	to the end of the year	
	(1)	(2)	(3)	(4)	(5)	(6)	
		(In T	Thousands of Ru	pees)			
C.	<b>Capital Account of Economic Services - (C</b>	contd.)					
(a)	Capital Account of Agriculture and Allied						
	activities - (Concld.)						
4435	Capital Outlay on other						
	Agricultural Programme-(Concld.)						
01	Marketing and quality control-						
195	Investments in Co-operatives-						
(a)	Share Capital contribution for distribution						
	of Chemical Fertilizers		•••			1,54,25	
(b)	Share Capital Contribution to Andhra						
	Pradesh Tobacco Growers' Association		•••			1,50,00	
(c)	Investment in Primary Co-operative						
	Marketing Societies		•••	(-)3,00	(-)3,00(*)	49,20,13	
(d)	Investments in Rice Mills under						
	crash programme		•••			1,52,95	
(e)	Other schemes		•••	•••		1,13,06	
(f)	Deduct-Receipts and Recoveries					() <b>2 = 2</b> 0 .	
	on Capital Account		•••	•••	•••	(-)3,72,06	
	Total, 4435		•••	(-)3,00	(-)3,00	51,18,33	
	Total, (a)		1,02,51				
	10 <b>111.</b> ) (ii)	(-)36,74	2,12,92	15,30,73	18,09,42	6,22,38,79	
<b>(b)</b>	Capital Account of Rural						
. ,	Development Programme						
4515	Capital Outlay on Other Rural						
	Development Programmes-						
101	Panchayati Raj						
(a)	Assistance to Panchayati Raj Institutions						
	for New Rural Roads					57,76,10	
(b)	Construction of Mandal Praja						
	Parishad Buildings					39,45,26	
(c)	Construction of School Buildings						
	under SFC					84,34,65	
	Construction of New Roads					24,87,89	
(d)							
(d) (e)	Grants to Local Bodies under						
	Grants to Local Bodies under X Finance Commission Award	•••				61,35,62	
						61,35,62	
(e)	X Finance Commission Award						
(e)	X Finance Commission Award Assistance to Panchayati Raj Bodies						
(e) (f)	X Finance Commission Award Assistance to Panchayati Raj Bodies for Construction of Cyclone Shelters					61,35,62 1,20,42 1,09,14,90	

^(*) Reasons for minus figure have not been intimated by the Department.

STATEMENT NO. 13 - DETAILED STATEMENT OF CAPITAL EXPENDITURE DURING AND TO END OF THE YEAR 2006-2007 (Figures in **bold** represent Charged expenditure)

Non-Plum   Plum   Spensioned		Name of expenditure	E	xpenditure during	g the year		Expenditure
C.   Capital Account of Economic Services - (Contd.)   Capital Account of Rural Development Programme-(Contd.)   Capital Outlay on Rural Development Programmes-(Contd.)   101   Panchayati Raj   Concld.)   Capital Account of Rural Development Programmes-(Contd.)   102   Panchayati Raj   Institutions for constructions of Rural Roads under Rural Infrastructure   Development Fund - II			Non-Plan	Plan	Sponsored Plan	Total	
Capital Account of Economic Services - (Contd.)   Capital Account of Rural Development Programme-(Contd.)   Statistical Doublay on Rural Development Programmes-(Contd.)   Panchayati Raj - (Concld.)   Assistance to Panchayati Raj     Institutions for constructions of     Rural Roads under Rural Infrastructure		(1)	(2)	(3)	(4)	(5)	(6)
Capital Account of Rural Development Programmes (Contd.)			(In	Thousands of Ru	pees)		
4515   Capital Outlay on Rural Development Programmes-(Contd.)	C.	Capital Account of Economic Services - (C	ontd.)				
101   Panchayati Raj-(Concld.)     (i)   Assistance to Panchayati Raj     Institutions for constructions of     Rural Roads under Rural Infrastructure     Development Fund - II	<b>(b)</b>	<b>Capital Account of Rural Development Prog</b>	ramme-(Contd.	)			
(i) Assistance to Panchayati Raj Institutions for constructions of Rural Roads under Rural Infrastructure  Development Fund - II	4515	Capital Outlay on Rural Development Program	mes-(Contd.)				
Institutions for constructions of Rural Roads under Rural Infrastructure  Development Fund - I	101	Panchayati Raj-(Concld.)					
Rural Roads under Rural Infrastructure   Development Fund - II	(i)	Assistance to Panchayati Raj					
Development Fund - II		Institutions for constructions of					
(j) Assistance to Panchayati Raj Institutions for constructions of Rural Roads under Rural Infrastructure Development Fund - IV		Rural Roads under Rural Infrastructure					
Institutions for constructions of Rural Roads under Rural Infrastructure		Development Fund - II					5,30,90
Rural Roads under Rural Infrastructure   Development Fund - IV	(j)	Assistance to Panchayati Raj					
Development Fund - IV		Institutions for constructions of					
(k)       Grants to Local Bodies under XI Finance Commission       4,76,19         (I)       Assistance to Panchayati Raj Institutions for constructions of Rural Roads       2,43,41,87         (m)       Assistance to Panchayati Raj Institutions for constructions of Rural Roads under Rural Infrastructure       3,243,41,87         Development Fund - V       1,64,42,33         (n)       Assistance to Panchayati Raj Institutions of Rural Roads under RIDF-VI       1,90,48,35         (o)       Assistance to Panchayati Raj Institutions of Rural Roads under RIDF-VII       1,47,49,73         (p)       Assistance to PR Institutions for construction of Rural Roads under RIDF-VIII       1,47,49,73         (q)       Assistance to PR Institutions for construction of Rural Roads under RIDF-VIII       2,59,35         (r)       Construction of Checkdams       36,81,18         (s)       Godavari Pushkaram       1,70,41         (t)       Other Schemes       1,64,92         Total, 101       13,31,73,80         102       Community Development       30,72         (a)       Watershed works (RIDF IX)       2,14,56,79         (b)       Construction of Checkdams       52,97,82         (c)       Watershed development Fund       3,53,86         (d)       Other Schemes       7,38,87		Rural Roads under Rural Infrastructure					
XI Finance Commission		Development Fund - IV					71,64,47
(1) Assistance to Panchayati Raj Institutions for constructions of Rural Roads       2,43,41,87         (m) Assistance to Panchayati Raj Institutions for constructions of Rural Roads under Rural Infrastructure Development Fund - V	(k)	Grants to Local Bodies under					
for constructions of Rural Roads		XI Finance Commission					4,76,19
(m) Assistance to Panchayati Raj Institutions for constructions of Rural Roads under Rural Infrastructure Development Fund - V	(1)	Assistance to Panchayati Raj Institutions					
Institutions for constructions of Rural Roads under Rural Infrastructure   Development Fund - V		for constructions of Rural Roads					2,43,41,87
Rural Roads under Rural Infrastructure   Development Fund - V	(m)	Assistance to Panchayati Raj					
Development Fund - V       1,64,42,33     P.M.G.Y. Programme       1,90,48,35     O Assistance to Panchayati Raj Institutions of Rural Roads under RIDF-VI             O Assistance to PR Institutions for construction of Rural Roads under RIDF-VII         1,47,49,73     O Assistance to PR Institutions for construction of Rural Roads under RIDF-VIII         2,59,35     O Construction of Checkdams                 O Construction of Checkdams                   O Total, 101                     O Community Development                         O Community Development                             O Construction of Checkdams		Institutions for constructions of					
(n) P.M.G.Y. Programme		Rural Roads under Rural Infrastructure					
(o) Assistance to Panchayati Raj Institutions of Rural Roads under RIDF-VI		Development Fund - V	•••				1,64,42,33
of Rural Roads under RIDF-VI	(n)	P.M.G.Y. Programme					1,90,48,35
(p) Assistance to PR Institutions for construction of Rural Roads under RIDF-VII	(o)	Assistance to Panchayati Raj Institutions					
of Rural Roads under RIDF-VII		of Rural Roads under RIDF-VI					53,52,58
(q) Assistance to PR Institutions for construction of Rural Roads under RIDF-VIII	(p)	Assistance to PR Institutions for construction					
of Rural Roads under RIDF-VIII		of Rural Roads under RIDF-VII					1,47,49,73
(r) Construction of Checkdams          36,81,18         (s) Godavari Pushkaram           1,70,41         (t) Other Schemes           1,64,92         Total, 101           30,72         103 Rural Development-           2,14,56,79         (a) Watershed works (RIDF IX)           52,97,82         (c) Watershed development activities under Water Development Fund          3,53,86         (d) Other Schemes           7,38,87	(q)	Assistance to PR Institutions for construction					
(s) Godavari Pushkaram          1,70,41         (t) Other Schemes          1,64,92         Total, 101           30,72         102 Community Development           30,72         103 Rural Development-           2,14,56,79         (a) Watershed works (RIDF IX)           2,14,56,79         (b) Construction of Checkdams           52,97,82         (c) Watershed development activities under Water Development Fund           3,53,86         (d) Other Schemes           7,38,87		of Rural Roads under RIDF-VIII	•••				2,59,35
(t) Other Schemes         1,64,92         Total, 101          13,31,73,80         102 Community Development           30,72         103 Rural Development-           2,14,56,79         (a) Watershed works (RIDF IX)           2,14,56,79         (b) Construction of Checkdams            52,97,82         (c) Watershed development activities under Water Development Fund           3,53,86         (d) Other Schemes           7,38,87	(r)	Construction of Checkdams	•••		•••		36,81,18
(t) Other Schemes         1,64,92         Total, 101          13,31,73,80         102 Community Development           30,72         103 Rural Development-           2,14,56,79         (a) Watershed works (RIDF IX)             52,97,82         (b) Construction of Checkdams            52,97,82         (c) Watershed development activities under Water Development Fund            3,53,86         (d) Other Schemes             7,38,87	(s)	Godavari Pushkaram			•••		
102 Community Development	(t)	Other Schemes	•••		•••		
102 Community Development		_					
102 Community Development		Total, 101					13,31,73,80
103       Rural Development-         (a)       Watershed works (RIDF IX)          2,14,56,79         (b)       Construction of Checkdams           52,97,82         (c)       Watershed development activities under Water Development Fund           3,53,86         (d)       Other Schemes           7,38,87		_					
(a) Watershed works (RIDF IX)          2,14,56,79         (b) Construction of Checkdams           52,97,82         (c) Watershed development activities under Water Development Fund           3,53,86         (d) Other Schemes           7,38,87	102	Community Development	•••		•••		30,72
(b) Construction of Checkdams 52,97,82 (c) Watershed development activities 3,53,86 (d) Other Schemes 7,38,87	103	Rural Development-					
(c) Watershed development activities under Water Development Fund           3,53,86         (d) Other Schemes           7,38,87	(a)	Watershed works (RIDF IX)			•••		2,14,56,79
under Water Development Fund           3,53,86         (d) Other Schemes           7,38,87	(b)	Construction of Checkdams			•••		52,97,82
(d) Other Schemes 7,38,87	(c)	Watershed development activities					
		under Water Development Fund					3,53,86
Total, 103 2,78,47,34	(d)	Other Schemes					7,38,87
2,70,77,57		- Total, 103					2.78 47 34
		_	•••	•••	<b></b>	•••	2,70,77,07

STATEMENT NO. 13 - DETAILED STATEMENT OF CAPITAL EXPENDITURE DURING AND TO END OF THE YEAR 2006-2007 (Figures in **bold** represent Charged expenditure)

	Name of expenditure		Expenditure during	g the year		Expenditure
		Non-Plan	Plan	Centrally Sponsored Plan Schemes	Total	to the end of the year
	(1)	(2)	(3)	(4)	(5)	(6)
		(	In Thousands of Ru	pees)		
C.	Capital Account of Economic Services					
<b>(b)</b>	Capital Account of Rural Development Pr	_				
4515	Capital Outlay on Rural Development Progr	ammes-(Concld.)	)			
196	Assistance to Zilla Parishads -					
(a)	Assistance to Panchayat Raj Institutions					
	for Rural Roads					35,72,21
(b)	Assistance to Panchayat Raj Institutions					
	under Rural Infracture Development					
	Fund -V					1,10,81,37
(c)	Construction of New Roads					1,06,05
(d)	Assistance to Panchayat Raj Institutions					
	for Rural Roads under Rajiv Palle Bata					15,75,35
(e)	P.M.G.Y. Programme					8,85
(f)	Assistance to Panchayat Raj Bodies					
	for construction of Rural Roads					27,45,97
	Total 196					1,90,89,80
197	Assistance to Mandal Praja Parishad					
(a)	Assistance to Mandal Praja Parishads for					
	Construction of Buildings					16,59,51
	Total 197			•••		16,59,51
789	Special Component Plan for SCs-					
(a)	Assistance to Panchayati Raj					
	Institutions for Rural Roads					8,41,54
(b)	Water Shed Works (RIDF-VI)			•••		1,57,20
(c)	Construction of check dams (RIDF-VIII)		•••			1,56,45
(d)	Water Shed Works (RIDF-IX)				•••	16,83,20
	Total, 789				•••	28,38,39
706	TI I I A G I DI					
796	Tribal Areas Sub-Plan -					
(a)	Assistance to Panchayati Raj Institutions					4.0.4.00
<i>a</i> >	for Rural Roads	•••	•••	•••	•••	4,94,89
(b)	Water Shed Works (RIDF-VI)	•••	•••	•••	•••	62,88
(c)	Construction of check dams (RIDF-VIII)	•••	•••			62,58
	T 4 1 704					6.20.25
	Total, 796		•••		•••	6,20,35
800	Other Expenditure					16,60
800	Other Experienture		•••	•••	•••	10,00
	Total, 4515					18,52,76,51
	10110			•••	•••	10,52,70,51
	Total, (b)					18,52,76,51
		•••	•••	•••	•••	10,02,70,01

STATEMENT NO. 13 - DETAILED STATEMENT OF CAPITAL EXPENDITURE DURING AND TO END OF THE YEAR 2006-2007 (Figures in **bold** represent Charged expenditure)

Expenditure during the year

Expenditure

Name of expenditure

	Name of expenditure		Expenditure during	g the year		Expenditure
		Non-Plan	Plan	Centrally Sponsored Plan Schemes	Total	to the end of the year
	(1)	(2)	(3)	(4)	(5)	(6)
		(	In Thousands of Ruj	pees)		
C.	<b>Capital Account of Economic Services</b>	- (Contd.)				
<b>(d)</b>	Capital Account of Irrigation and Flood Co	ontrol- (Contd.)	)-			
4701	Capital Outlay on Major and Medium Irrigation	on-				
01	Major Irrigation (Commercial)-					
101	Sriram Sagar Project (Stage.I)					26,93,34,82
102	Tungabhadra Project (Low level canal)		3,39		3,39	69,63,04
103	Tungabhadra Project					
	(High level canal) Stage.I		3,70,73		3,70,73	52,55,71
104	Tungabhadra Project		5,93			
	(High level canal) Stage.II		1,36,24,29		1,36,30,22	4,48,65,57
105	Kadam Project (C.N.C.P.)					9,77,40
106	Vamsadhara Project (Stage.I)		18,03			
			4,93,68		5,11,71	1,15,18,88
107	Nizamsagar Project		1,17,35			
	Ç V		7,00		1,24,35	44,42,51
108	Rajolibanda Diversion Scheme		1,51,49		1,51,49	28,24,36
109	Kurnool Cuddapah Canal		95,05			
	•		22,67,34		23,62,39	9,20,05,75
110	Godavari Barrage		2,00,94		2,00,94	1,91,10,06
111	Prakasham Barrage Scheme		7,53,27		7,53,27	26,29,40
112	Somasila Project		33,97,54			
	•	•••	78,34,45	•••	1,12,31,99	6,07,18,25
113	Vamsadhara Project (Stage.II)					3,75,94
114	Godavari Delta System		1,70,07		1,70,07	83,79,98
115	Pennar River Canal System		27,90		27,90	30,88,78
116	Yeleru Reservoir Scheme		80,63	•••		
			4,77,08		5,57,71	3,25,36,46
117	Singur Project		14,38,27		14,38,27	1,95,71,50
118	Samarlakota Summer Storage					
	Reservoir for Nagarjuna Fertilisers					1,96,27
119	Modernisation and National Water					
	Management					73,78,21
120	Polavaram Project		1,36,86,84		1,36,86,84	8,11,71,38
121	Srisailam Right Branch Canal					12,88,10,43
122	Jurala Project		4,59,57			
	•		1,15,80,80		1,20,40,37	8,98,32,92
123	Telugu Ganga Project		22,07,72			
		•••	3,40,71,94	•••	3,62,79,66	25,99,45,31
125	Srisailam Left Bank Canal		4,78,08	•••		
		•••	2,92,11,61	•••	2,96,89,69	11,74,59,39
126	Ichampally Project	•••	•••	•••		6
127	Bheema Project	•••	•••	•••		2,14,47
128	Pulichinthala Project		1,19,00,48	•••	1,19,00,48	3,11,86,46
	<b>J</b>	•••	, . ,,		, . , ,	-, -,,-0

STATEMENT NO. 13 - DETAILED STATEMENT OF CAPITAL EXPENDITURE DURING AND TO END OF THE YEAR 2006-2007 (Figures in **bold** represent Charged expenditure)

	Name of expenditure		Expenditure during		Expenditure	
		Non-Plan	Plan	Centrally Sponsored Plan Schemes	Total	to the end of the year
	(1)	(2)	(3)	(4)	(5)	(6)
			(In Thousands of Ru	pees)		
C.	-	Services - (Contd.)				
(d)	Capital Account of Irrigation and Flo		l.)			
4701	Capital Outlay on Major and Medium					
01	Major Irrigation (Commercial) - (Conc	ld.)				11.04.22.20
129	Nagarjunasagar Project	••	•••	•••	•••	11,84,32,20
130	Sunkesula Barrage	•••		•••		61,32,64
131	Neerada Barrage (Stage-II)	•••	1,59,20,54	•••	1,59,20,54	3,59,07,94(0
132	Sriramsagar Project(Stage-II)		6,50,99			
			1,22,83,73		1,29,34,72	4,76,57,65
133	Galeru Nagari Sujala Sravanti Project		6,58,83,12		6,58,83,12	9,41,23,80
134	Alaganooru Balancing Reservoir					11,23,95
135	Pulivendla Canal Scheme	•••	3,69,19,01		3,69,19,01	4,76,08,55
136	Krishna Delta System		16,10,98		16,10,98	37,17,88
137	Handriniva Sujala Sravanthi		5,52,91,08		5,52,91,08	7,64,18,69
138	Valigonda Project		1,25,00			
			2,59,48,80		2,60,73,80	4,77,61,94
139	Changalnadu Lift Irrigation Scheme		2,90,05		2,90,05	72,03,41
140	Industrial Water Supply	•••				4,48
141	Tarakarama Krishnaveni lift					
	Irrigation Scheme		1,48,77		1,48,77	15,27,08
144	Nettampadu Lift Irrigation Scheme		2,95,92,49		2,95,92,49	4,40,86,78
145	Kalvakurthi Lift Irrigation Schemes		4,18,12,28		4,18,12,28	9,34,47,55
146	Thotapalli Reservoir		31,38,29		31,38,29	1,86,60,85
147	Gururaghavendra Swamy					
	Lift Irrigation Scheme		32,98,13		32,98,13	82,80,81
149	Nizam Sagar Lift Irrigation Scheme				•••	5,57,98
150	Gostanadi Drain cum Canal					3,36,72
151	Chittoor Water Supply Scheme					9,33,67
152	Godavari Water Utilisation Authority		13,99,88,64		13,99,88,64	32,30,10,12
154	Flood Flow Canal Project		4,76,20,03		4,76,20,03	13,73,24,74
156	Gundlakamma Reservoir Project		1,00,00		,,.,.	-,, ,-
	<b>.</b>		2,09,66,94		2,10,66,94	3,07,95,04
157	Polavaram Lift Irrigation Schemes		90,51,11		90,51,11	2,84,01,18
158	Tatipudi Lift Irrigation Scheme	•••	80,09,23		80,09,23	1,72,15,20
159	Bheema Lift Irrigation Scheme	•••	3,07,44,87		3,07,44,87	5,59,72,20
160	Ramathirtham Balancing Reservoir	•••	11,79,72		11,79,72	13,39,84
161	Venkatanagaram Pumping Scheme	•••	19,50,27		19,50,27	38,71,74
162	Tungabhadra Project	•••	17,50,27	•••	17,50,27	50,71,77
102	(High Level canal-Board Area)		10,95,10		10,95,10	26,98,82
163	Tungabhadra Project	•••	10,75,10	•••	10,73,10	20,70,02
103	(Low Level canal-Board Area)		20,65,58		20,65,58	29,00,97
800	Other expenditure	•••	1,95,23,26	•••	1,95,23,26	6,22,69,77
300	oner expenditure		1,73,43,40		1,73,43,40	0,22,03,11
	Total, 01		77,35,89			
			70,26,03,59		71,03,39,48	2,62,05,17,50

⁽G) Includes Rs66,68 thousand being expenditure incurred upto 31st October, 1956 in Ex-Hyderabad State.

STATEMENT NO. 13 - DETAILED STATEMENT OF CAPITAL EXPENDITURE DURING AND TO END OF THE YEAR 2006-2007 (Figures in **bold** represent Charged expenditure)

	Name of expenditure		Expenditure during	the year		Expenditure
		Non-Plan	Plan	Centrally Sponsored Plan Schemes	Total	to the end of the year
	(1)	(2)	(3)	(4)	(5)	(6)
		(I	n Thousands of Ruj	pees)		
C.	Capital Account of Economic Services - (					
<b>(d)</b>	Capital Account of Irrigation and Flood C		.)			
4701	Capital Outlay on Major and Medium Irrigat	ion - (Contd.)				
03	Medium Irrigation (Commercial) -					
001	Direction and Administration					14,99
101	Paleru Bitragunta Scheme					2,45,24
102	Upper Sagileru Project					2,17,78
103	Pakhal Lake		1,23		1,23	8,93,27
104	Pocharam Project		3,80,22		3,80,22	8,68,54
105	Siddalangadi Project					2,48
106	Ramappa Lake		84,98		84,98	1,06,47
107	Andhra Reservoir		11,19		11,19	39,55,16
108	Buggavanka Reservoir		6,04,55		6,04,55	43,95,06
109	Maddileru Project		22,99		22,99	54,22,02
112	Upper Koulasanala Project		8,50,78		8,50,78	52,52,67
114	Bhairavanitippa Project					5,13,35
115	Pulivendla Canal Scheme			•••		13,12,58
116	Guntur Channel Scheme					6,42,97
117	Vottigadda Project					2,46,56
118	Bahuda Reservoir					1,09,91
119	Varaha Reservoir					1,40,21
120	Thandava Reservoir (Gantavari					
	Kothagudem Project)		2,79,48		2,79,48	16,89,91
121	Swarna Project		39,99		39,99	10,23,44
122	Gajuladinne Project		99		99	11,88,40
123	Kanupur Canal System					21,96,74
124	Ukkachetty Vagu Project					2,64,06
125	Nallavagu Project		8,63		8,63	2,11,86
126	Kotipalli Vagu Project				•••	3,98,11
127	Koilsagar Project		56,45,49		56,45,49	82,72,73
128	Lankasagar Project					2,50,69
129	Pampa Reservoir					1,61,01
130	Musi Project		32,44		32,44	6,15,49
131	Aranyiar Project		17,65		17,65	6,16,29
132	Zurreru Project		14,48		14,48	64,23
133	Raiwada Project		14,30		14,30	16,73,09
134	Konam Project		93,32		93,32	7,11,02
135	Pedda Ankalam Project		4,84	•••	4,84	2,37,63
136	Janjavati Project		22,73,53	•••	22,73,53	90,48,52
137	Chayyeru Project		1,71		,,,,,,,	, ,,,,,,,
			7,06,90		7,08,61	72,74,63
138	Malluru Vagu Project					6,18,18
139	Vottivagu Project	•••	1,60,95		1,60,95	61,71,47
140	Boggulavagu Project					4,46,98
141	Vengalaraya Sagaram (Swarnamukhi		•••			., .0,50
171	Gomuki or Dandigam Project)		1,34,88		1,34,88	62,43,74
142	Mukkamamidi Project	•••	2,50	•••	2,50	2,07,81
143	Maddula Valasa Project	•••	54,12	•••	54,12	1,24,46,26
1-TJ		•••	5-7,12	•••	5-1,12	1,27,70,20

STATEMENT NO. 13 - DETAILED STATEMENT OF CAPITAL EXPENDITURE DURING AND TO END OF THE YEAR 2006-2007 (Figures in **bold** represent Charged expenditure)

Name of expenditure	Expenditure during the year				
	Non-Plan	Plan	Centrally	Total	to the end
			Sponsored Plan		of the year
			Schemes		
(1)	(2)	(3)	(4)	(5)	(6)
	(In	Thousands of F	Rupees)		

C. Capital Account of Economic Services - (Contd.) **(d)** Capital Account of Irrigation and Flood Control - (Contd.) 4701 Capital Outlay on Major and Medium Irrigation - (Contd.) 03 Medium Irrigation (Commercial) - (Contd.) 144 Krishna Puram Reservoir 2,90 2,90 5,28,03 145 Pedduru Project (Stage I) 3,65,66 3,65,66 46,52,87 ... ... 146 Yerrakalva Reservoir 50,75 4,06,41 4.57.16 1,00,70,12 147 Vengalaraya Lift Irrigation Scheme 5,49,18 (Kothapalli Irrigation Scheme) ... 148 Lower Sagileru Project 4,50 4,50 9,48,47 149 Pincha Project 1,24 1,24 1,39,81 150 Saralasagar Project 16,64 3,55 20,19 1,17,40 ... ... 151 Manniar Project 1,51,15 ... ... ... 152 Lakhnapur Project 97,40 153 Varadarajaswami gudi Project 35,03,99 ... 154 Wyra Project 25,97 25,97 1,42,51 ... 155 Ramadugu Project 1.06 1,98,58 1,99,64 4,26,88 Mallimadugu Project 156 1,28,05 ... ... ... 157 Salivagu Project 4,74,08 ... ... 158 Kalangi Reservoir 1,13,12 159 Jutpalli Project 26,84 ••• Laknapuram Project 3,90,98 3,90,98 4,14,11 ... ... Ghanapur System (Extension of Fathenagar Canal to Papannapet) 2,55 1,22,92 2,55 162 47 25,55 Sanigram Project 47 ... ... 163 Dindi Project 7,98 7,98 7,56,55 164 Channarayaswami gudi project 48.59 ... Ghanapur Lake 165 9,77 ••• 166 Cumbam Tank 10,96 10,96 1,52,30 ... ... Tammileru Reservoir Scheme 167 38 18,60 18,98 6,34,19 168 Upper Pennar Project 1,76,48 ... ••• ••• 169 Pennar Kumudavati Project 37,19 ... ... 14,59,56 14,59,56 170 Swarna Mukhi Project 36,22,04 ... 171 Gandipalem Project 7,03,01 172 Jalsoudha 3,48,48 ... ... ... ... Torrigadda Pumping Scheme 1,21. 1,21 10,99,48 174 Paidigama Project 9,47 9,47 1.84.97 175 Tatipudi Project 40,60 ... 176 Denkada Anicut Scheme 19,11 ... ... ... ... 177 Seethanagaram Anicut 3,54 ... ... ... 19.32 19,32 181 Nagavalli River System 1,17,07

...

...

1,13,70

182

Narayanapuram Anicut Scheme

STATEMENT NO. 13 - DETAILED STATEMENT OF CAPITAL EXPENDITURE DURING AND TO END OF THE YEAR 2006-2007 (Figures in **bold** represent Charged expenditure)

	Name of expenditure	I	Expenditure during	g the year		Expenditure
		Non-Plan	Plan	Centrally Sponsored Plan Schemes	Total	to the end of the year
	(1)	(2)	(3)	(4)	(5)	(6)
		(In	Thousands of Ru	pees)		
C.	Capital Account of Economic Services - (C					
<b>(d)</b>	Capital Account of Irrigation and Flood Co		)			
4701	Capital Outlay on Major and Medium Irrigation	on-(Contd.)				
03	Medium Irrigation (Commercial)-(Contd.)					
183	Nagavalli Right Side Channel		•••	•••	•••	1,81
184	Muniveru System		1,81,79	•••	1,81,79	4,23,85
186	Improvement to Khanapur Channel		•••	•••	•••	6,12
189	Reservoir near Veligallu		34,22,48	•••	34,22,48	1,53,78,80
191	Lower Upputuru Project		1,31,23	•••	1,31,23	1,55,23
192	Palem Vagu		14,76,21		14,76,21	28,67,26
193	Sadarmat L.F. Khanapur Canal		•••	•••	•••	2,49,51
194	Palair Project					3,81
195	Rallapadu System		1,28,65		1,28,65	34,63,71
196	Mopad Reservoir					2,00,47
197	Bollaram Mathadi					1,22,51
198	Asif Nahar Project		2,24,38		2,24,38	4,15,70
199	Vijayarai Anicut Scheme		4,34		4,34	2,41,81
200	Pedderu Project					6,34,43
201	Vottivagu Stage II					32,85,85
202	Tarakarama Thirthasagar Project		10,91,28		10,91,28	10,91,28
203	Peddagadda Reservoir		45,44,90		45,44,90	73,97,34
204	Suddavagu Project		12,87,71		12,87,71	1,11,94,04
205	Suranpalem Project		3,42,71		3,42,71	48,28,95
206	Subba Reddy Sagar Project					6,62,51
207	Gollavagu Project		36,16,32		36,16,32	50,81,04
208	Yerravagu Project		18,65		18,65	47,32,13
209	Kovvadakalava Project		3,15,57		3,15,57	60,27,02
210	L.T. Bayyaram Project		6,47		6,47	2,23,24
211	Mathadivagu Project		21,79,43		21,79,43	33,76,78
212	Bhupatipalem Reservoir		4,87,10		4,87,10	36,85,47
213	NTR Sagar Project					31,48
214	Sangambanda Project		10,64,84		10,64,84	66,22,77
215	Maddigadda Project		41,52		41,52	8,59,62
216	Taliperu Project		24,75		24,75	57,07,14
217	Sathnala Project					26,05,39
218	Gundlavagu Project		1,54,20		1,54,20	23,09,79
220	Peddavagu Project					13,75
221	Peddavagu Near Ada(Komram Bhim Project)		39,70,18		39,70.18	1,12,10,95
225	Peddavagu - Jagannadhapur		8,88,73		8,88,73	23,38,10
226	Kinnerasani Project		92,05		92,05	3,69,62
236	Ralivagu Project		31,13,12		31,13,12	40,95,45
237	Nilwai Project		34,66,82		34,66,82	47,48,35
	·					

STATEMENT NO. 13 - DETAILED STATEMENT OF CAPITAL EXPENDITURE DURING AND TO END OF THE YEAR 2006-2007 (Figures in **bold** represent Charged expenditure)

	Name of expenditure		Expenditure during	g the year		Expenditure
		Non-Plan	Plan	Centrally Sponsored Plan Schemes	Total	to the end of the year
	(1)	(2)	(3)	(4)	(5)	(6)
C.	Capital Account of Economic Services - (Co		n Thousands of Ru	pees)		
(d)	Capital Account of Irrigation and Flood Con		,			
4701	Capital Outlay on Major and Medium Irrigation		•)			
03	Medium Irrigation (Commercial) - (Concld.)	i-(Conta.)				
239	Modikuntavagu Project(Tribal Areas sub Plan)		21,27		21,27	7,91,27
240	Musurumelli Project		15,27,18		15,27,18	51,69,59
796	Tribal Areas Sub-Plan-	•••	13,27,16	•••	13,27,16	31,09,39
790 E.	Jalleru Project					7 20 91
	Peddavagu Project	•••	•••	•••	•••	7,29,81
F.	- ·	•••	•••	•••	•••	8,17,03
K.	Chalamalavagu near Irkapally	•••	•••	•••	•••	30,68,53
	Total, 796					46,15,37
800	Other Expenditure-					
(a)	General Establishment under C.E.					
(u)	Medium Irrigation		13,44,37		13,44,37	79,38,07
(b)	Irrigation works under Drought	•••	13,44,37	•••	13,44,37	77,30,07
(0)	Relief Programme					7,43,74
(c)	Other Schemes Costing less than Rs.1crore					8,52,11
(0)	——————————————————————————————————————					
	Total, 800	•••	13,44,37		13,44,37	95,33,92
	Total, 03		70,54			
	· 	•••	4,95,38,60		4,96,09,14	25,38,44,34
04	Medium Irrigation (Non-Commercial)-					
101	Kinnerasani Project					2,72,73
80	General-					_,, _,, _
001	Direction and Administration					4,15,91
003	Training					2,98
052	Machinery and Equipment					(-)20
190	Investments in Public Sector and					( )
	Other Undertakings -					
(a)	Investments in Andhra Pradesh State					
(4)	Construction Corporation Limited					5,05,00
(b)	Investments in Andhra Pradesh	•••	•••	•••	•••	3,03,00
(0)	Irrigation Development Corporation					1,10,00
(c)	Investments in A.P.W.R.D.C.	•••	•••			50,00
(0)	investments in 11.1. w.K.D.C.	•••	•••	•••	•••	50,00
	Total, 190	•••				6,65,00

STATEMENT NO. 13 - DETAILED STATEMENT OF CAPITAL EXPENDITURE DURING AND TO END OF THE YEAR 2006-2007 (Figures in **bold** represent Charged expenditure)

Non-Plan

Expenditure during the year

Centrally Sponsored Plan

Plan

Expenditure

to the end

of the year

2,30,62

1,43,50

49,76,15

13,46,72

Total

Name of expenditure

			•	Schemes		of the year
	(1)	(2)	(3)	(4)	(5)	(6)
		(	In Thousands of Rupee	s)		
C.	Capital Account of Economic Services - (Con	td.)				
( <b>d</b> )	Capital Account of Irrigation and Flood Contr		l.)			
4701	Capital Outlay on Major and Medium Irrigation-(					
80	General -					
799	Suspense		•••			(-)87
800	Other Schemes					30,87
	Total, 80					11,13,69
	Total, 4701		78,06,43	•••		
			75,21,42,19		75,99,48,62	2,87,57,48,26 (H)
4702	Capital Outlay on Minor Irrigation-					
101	Surface Water-					
(a)	Surface Water, Water Tanks					7,43,20,80
(b)	Lift Irrigation works		1,21,81,96		1,21,81,96	2,21,55,16
(c)	Minor Irrigation Schemes					5,97,42,75
(d)	Upgradation of standards of Administration					
	for construction and restoration of Minor		26,62	•••		
	Irrigation sources		2,35,29,40		2,35,56,02	3,77,82,65
(e)	Minor Works under RIDF		88,65,85		88,65,85	3,92,00,55
(f)	Deduct - Receipts & Recoveries					
	on Capital Account		(-)18		(-)18(*	(-)9,83
(g)	Other expenditure		5,14,52		5,14,52	9,55,71
	_		26,62			
	Total, 101		4,50,91,55		4,51,18,17	23,41,47,79
102	Ground Water-					
	Tube Wells					10,23,48
195	Investment in Co-operatives					18,62
789	Special Component Plan for Scheduled Castes-					
(a)	Construction and restoration of minor					
	irrigation sources.		13,46,72		13,46,72	46,02,03

...

...

13,46,72

(b) Investments in AP State Irrigation

(c) Other Schemes

Total, 789

**Development Corporation Limited** 

⁽H) Includes Rs15,53,37 thousand being the expenditure incurred upto 31st October, 1956 in Ex-Hyderabad State and Rs29,31,42 thousand being expenditure incurred upto 30th September, 1953 in Composite Madras State.

^(*) Reasons for minus figure have not been intimated by the Department.

STATEMENT NO. 13 - DETAILED STATEMENT OF CAPITAL EXPENDITURE DURING AND TO END OF THE YEAR 2006-2007 (Figures in **bold** represent Charged expenditure)

	Name of expenditure		Expenditure during	g the year		Expenditure
		Non-Plan	Plan	Centrally Sponsored Plan Schemes	Total	to the end of the year
	(1)	(2)	(3)	(4)	(5)	(6)
-		(	In Thousands of Ru	pees)		
C.	Capital Account of Economic Services - (C	Contd.)				
(d)	Capital Account of Irrigation and Flood Co		.)			
4702	Capital Outlay on Minor Irrigation-(Concld.)					
796	Tribal Areas Sub-Plan -					
(a)	Andhra Pradesh State Irrigation					
	Development Corporation		(-)6,96	•••	(-)6,96(*)	4,67,37
(b)	Construction and Restoration of Minor					
	Irrigation Schemes		13,76,71		13,76,71	59,63,24
(c)	Other Schemes		20,20		20,20	64,79,38
(d)	Deduct-Receipts and Recoveries					
	on Capital Account		(-)12,82		(-)12,82	(-)21,78
	Total, 796		13,77,13		13,77,13	1,28,88,21
	,		13,77,13	···	13,77,13	
800Oth	er Expenditure-					
(a)	Investment in State Irrigation					
	Development Corporation					1,56,08,72
(b)	Investment in Rural Irrigation Corporation					1,74,20
(c)	European Economic Aid					34,17,80
(d)	Indo Dutch Assistance to Construction					
	of Lift Irrigation Schemes					11,00,70
(e)	Lift Irrigation Schemes		•••	•••		42,91,28
(f)	Other Items		•••	•••		46,83,07
(g)	Deduct-Receipts and Recoveries					()10.44
	on Capital Account		•••		•••	(-)19,44
	Total, 800	•••				2,92,56,33
	,		26,62	•••		_,,,_,,,,,,,
	Total, 4702		4,78,15,40		4,78,42,02	28,23,10,58(I
4705	Capital Outlay on Command					
	Area Development-					
101	Nagarjunasagar Project Command Area		4,02			
			8,89		12,91	8,95,57
102	Sriram Sagar Project Command Area		6,94,13	3,24,78	10,18,91	1,06,65,34
103	Srisailam Project Command Area		1,52,46	1,52,14	3,04,60	36,70,81
104	Tungabhadra Project Command Area			•••		4,66,69
200	Other Schemes-					
	Walamtari Schemes			•••		47,90,36
796	Tribal Areas Sub-Plan			•••		5,78,14
800	Other expenditure					59,16
	Total, 4705		4,02			
			8,55,48	4,76,92	13,36,42	2,11,26,07

⁽I) Includes Rs84 thousand being the expenditure incurred upto 30th September, 1953 in composite Madras State.

^(*) Represents the amount classified under investment.

STATEMENT NO. 13 - DETAILED STATEMENT OF CAPITAL EXPENDITURE DURING AND TO END OF THE YEAR 2006-2007 (Figures in **bold** represent Charged expenditure)

	Name of expenditure		Expenditure			
		Non-Plan	Expenditure during Plan	Centrally Sponsored Plan Schemes	Total	to the end of the year
	(1)	(2)	(3)	(4)	(5)	(6)
		(	In Thousands of Ru	pees)		
C.	Capital Account of Economic Services - (	(Contd.)				
<b>(d)</b>	Capital Account of Irrigation and Flood C	Control - (Concl	<b>d.</b> )			
4711	Capital Outlay on Flood Control Projects- (C	Concld.)				
01	Flood Control-					
103	Civil Works		52,10,42		52,10,42	2,66,55,68
03	Drainage-					
001	Direction and Administration		(-)21,30		(-)21,30(*)	78,34,44
103	Civil Works-					
A.	Krishna Delta System		1,62			
			39,44,27	36,02	39,81,91	1,31,57,35
В.	Godavari Delta System		11	•••		
			29,24,29		29,24,40	1,24,12,87
C.	Pennar Delta System		1,52,80		1,52,80	12,13,68
D.	Other Drainage Schemes		•••		•••	12,36,49
E.	Nallamada Drain		3,94,83		3,94,83	24,32,66
F.	Deduct recoveries					(-)6,11
R.	Cyclone Reconstruction Projects					3,28,93,33
	Total, 103		1,73	•••		
			74,16,19	36,02	74,53,94	6,33,40,27
	Total, 03		1,73			
			73,94,89	36,02	74,32,64	7,11,74,71
	Total, 4711		1,73			
			1,26,05,31	36,02	1,26,43,06	9,78,30,39
	Total, (d)	•••	78,38,80	•••		
			81,34,18,38	5,12,94	82,17,70,12	3,27,70,15,30
(e)	Capital Account of Energy -					
4801	Capital Outlay on Power Projects-					
01	Hydel Generation-					
(a)	Machkund Hydro Electric Schemes					12,54,21
(b)	Machkund Hydro Thermal Area	•••	•••	•••	•••	41
	Tungabhadra Hydro Electric	•••	•••	•••	•••	41
(c)	(Head Works) Schemes					5 15 05
(L)		•••	•••	•••	•••	5,15,85
(d)	Tungabhadra Hydro Thermal Area					(-)2,97
(e)	Upper Sileru Hydro Electrical Schemes	•••	•••	•••	•••	(-)5,03
(f)	Srisailam Hydro Electric Scheme			•••		6,76,92,86
(g)	Tungabhadra Nellore Hydro					1.56.45
<i>a</i> >	Thermal Scheme		•••	•••	•••	1,56,47
(h)	Balimela Dam					21,00,00
(i)	Andhra Power House at Balimela					14
	Total, 01					7,17,11,94

^(*) Reasons for minus figure have not been intimated by the Department.

STATEMENT NO. 13 - DETAILED STATEMENT OF CAPITAL EXPENDITURE DURING AND TO END OF THE YEAR 2006-2007 (Figures in **bold** represent Charged expenditure)

	Name of expenditure	Е	xpenditure during	the vear		Expenditure
		Non-Plan	Plan	Centrally Sponsored Plan Schemes	Total	to the end of the year
	(1)	(2)	(3)	(4)	(5)	(6)
		(In	Thousands of Ru	pees)		
C.	Capital Account of Economic Services - (Co	ontd.)				
(e)	Capital Account of Energy - (Concld.)					
4801	Capital Outlay on Power Projects-(Concld.)					
05	Transmission and Distribution-					
190	Investments in Public Sector and					
	Other Undertakings-					
(a)	Investment in Power Development Projects			•••	•••	1,73,84,35
(b)	Assistance to AP Transmission Corporation		16,00,00	•••	16,00,00(*)	13,70,21,17
06	Rural Electrification-					
195	Investment in Co-operatives-					
	Investments in Rural Electrical					
	Co-operative Societies			•••	•••	1,56,60
80	General-					
101	Investments in State Electricity Board	•••	•••	•••	•••	7,79,29,33
190	Investments in Public Sector and					
	Other Undertakings-					
	Investments in A.P. Power Finance					
	Corporation		•••			27,00,00
	Total, 80					8,06,29,33
	Total, 4801		16,00,00		16,00,00	30,69,03,39 (J)
4810	Capital Outlay on					
4010	Non-conventional Sources of Energy					
101	Bio-Energy					59,13
101	- In Die Bleigy					
	Total, 4810					59,13
	Total (e)		16,00,00		16,00,00	30,69,62,52
<b>(f)</b>	Capital Account of Industry and Minerals -					
4851	Capital Outlay on Village and Small Industries	<b> -</b>				
101	Industrial Estates-					
(a)	Establishment of Industrial Estates					3,43,74
(b)	Investments in Andhra Pradesh Industrial					, - ,-
(-)	Infrastructure Corporation Limited					1,05,68
(c)	Other Schemes					40,39
` '						
	Total, 101					4,89,81

⁽J) Includes Rs16,99,85 thousand being the expenditure incurred upto 30th September, 1953 in composite Madras State and Rs8 65.58 thousand incurred upto 31st October, 1956 in Ex-Hyderabad State

Rs8,65,58 thousand incurred upto 31st October, 1956 in Ex-Hyderabad State.

(*) Represents the amount paid to Power Finance Corporation Limited, New Delhi towards commitment advance for temporary infusion as equity in the Special Purpose Vehicle for the 1600 MW allocated from the proposed 4000 MW Ultra Mega Project at Krishnapatnam, Nellore District.

STATEMENT NO. 13 - DETAILED STATEMENT OF CAPITAL EXPENDITURE DURING AND TO END OF THE YEAR 2006-2007 (Figures in **bold** represent Charged expenditure)

Non-Plan   Plan   Schemis   Schemes   Scheme		Name of expenditure	E:	xpenditure during	g the year		Expenditure to the end of the year
C.   Capital Account of Economic Services - (Contd.)   (f)   Capital Account of Industry and Minerals - (Contd.)   4851   Capital Gutlay on Village and Small Industries-(Contd.)   102   Small Scale Industries - (a) Investments in Andhra Pradesh Small Scale Industrial Development   Corporation Limited			Non-Plan	Plan	Sponsored Plan	Total	
C. Capital Account of Economic Services - (Contd.)  (f) Capital Account of Industry and Minerals - (Contd.)  4851 Capital Outlay on Village and Small Industries-(Contd.)  58mall Scale Industries -  (a) Investments in Andhra Pradesh  58mall Scale Industrial Development  Corporation Limited		(1)				(5)	(6)
(f)         Capital Account of Industry and Minerals -(Contd.)           4851         Capital Outlay on Village and Small Industries-(Contd.)           102         Small Scale Industries -           (a)         Investments in Andhra Pradesh           Small Scale Industrial Development            Corporation Limited            (b)         SSI Clusters under critical           infrastructure balancing scheme         1,00,00           (c)         Other Schemes           (d)         Deduct-Receipts and Recoveries           on Capital Account            Total, 102         1,00,00           103         Handloom Industries-           (a)         Investments in Andhra Pradesh Handlooom           Weavers' Central Co-operative Society            (b)         Primary Weavers' Co-operative Society            (c)         Andhra Pradesh State Textile Processing            Co-operative Society Limited, Hyderabad             (d)         Apex Weavers' Co-operative Societies             (e)         Construction of building for Indian             Institute of Handloom Technology at         Venkatagiri in Nellore District.	C.	Capital Account of Economic Services - (Control of Economic Se		Thousands of Ru	pees)		
Capital Outlay on Village and Small Industries-(Contd.)		= '					
102   Small Scale Industries -		=					
(a) Investments in Andhra Pradesh Small Scale Industrial Development Corporation Limited							
Corporation Limited	(a)	Investments in Andhra Pradesh					
(b) SSI Clusters under critical infrastructure balancing scheme		Small Scale Industrial Development					
(b) SSI Clusters under critical infrastructure balancing scheme		Corporation Limited					9,35,6
(c) Other Schemes	(b)						
(c) Other Schemes		infrastructure balancing scheme		1,00,00		1,00,00	11,43,7
Total, 102	(c)	_				•••	3,84,5
Total, 102	(d)	Deduct-Receipts and Recoveries					
103 Handloom Industries- (a) Investments in Andhra Pradesh Handlooom Weavers' Central Co-operative Society (b) Primary Weavers' Co-operative Society (c) Andhra Pradesh State Textile Processing Co-operative Society Limited, Hyderabad (d) Apex Weavers' Co-operative Societies (e) Construction of building for Indian Institute of Handloom Technology at Venkatagiri in Nellore District (f) Other Schemes (g) Deduct-Receipts and Recoveries on Capital Account Total, 103  104 Handicrafts Industries- (a) Investments in Handicrafts Development Corporation		-					(-)6,22
(a) Investments in Andhra Pradesh Handlooom Weavers' Central Co-operative Society  (b) Primary Weavers' Co-operative Society  (c) Andhra Pradesh State Textile Processing Co-operative Society Limited, Hyderabad  (d) Apex Weavers' Co-operative Societies  (e) Construction of building for Indian Institute of Handloom Technology at Venkatagiri in Nellore District.  (f) Other Schemes  (g) Deduct-Receipts and Recoveries on Capital Account  Total, 103   104 Handicrafts Industries-  (a) Investments in Handicrafts Development Corporation  Cother Schemes		Total, 102		1,00,00		1,00,00	24,57,63
Weavers' Central Co-operative Society	103	Handloom Industries-					
Weavers' Central Co-operative Society	(a)	Investments in Andhra Pradesh Handlooom					
(b) Primary Weavers' Co-operative Society							6,25,2
Co-operative Society Limited, Hyderabad	(b)	-					7,83,0
(d) Apex Weavers' Co-operative Societies	(c)	Andhra Pradesh State Textile Processing					
(e) Construction of building for Indian Institute of Handloom Technology at Venkatagiri in Nellore District  (f) Other Schemes  (g) Deduct-Receipts and Recoveries on Capital Account  Total, 103  104 Handicrafts Industries-  (a) Investments in Handicrafts Development Corporation		Co-operative Society Limited, Hyderabad					4,04,4
Institute of Handloom Technology at  Venkatagiri in Nellore District  (f) Other Schemes  (g) Deduct-Receipts and Recoveries  on Capital Account  Total, 103  104 Handicrafts Industries-  (a) Investments in Handicrafts Development  Corporation	(d)	Apex Weavers' Co-operative Societies					4,26,0
Venkatagiri in Nellore District	(e)	Construction of building for Indian					
(f) Other Schemes		Institute of Handloom Technology at					
(g) Deduct-Receipts and Recoveries on Capital Account		Venkatagiri in Nellore District.					1,34,9
on Capital Account	(f)	Other Schemes					3,92,5
Total, 103  104 Handicrafts Industries- (a) Investments in Handicrafts Development  Corporation	(g)	Deduct-Receipts and Recoveries					
104 Handicrafts Industries- (a) Investments in Handicrafts Development Corporation		on Capital Account				•••	(-)34,1
(a) Investments in Handicrafts Development  Corporation		Total, 103					27,32,0
(a) Investments in Handicrafts Development  Corporation	104	Handicrafts Industries-					
Corporation							
(h) Odern Celeman	()	-		***			1,46,0
	(b)	-					35,7
T . 1104	. ,						
Total,104		Total,104	···		•••		1,81,7

STATEMENT NO. 13 - DETAILED STATEMENT OF CAPITAL EXPENDITURE DURING AND TO END OF THE YEAR 2006-2007 (Figures in **bold** represent Charged expenditure)

	Name of expenditure		Expenditure during	g the year		Expenditure
		Non-Plan	Plan	Centrally Sponsored Plan Schemes	Total	to the end of the year
	(1)	(2)	(3)	(4)	(5)	(6)
С.	Capital Account of Economic Services - (C	ontd)	(In Thousands of Ru	pees)		
(f)	Capital Account of Industry and Minerals -					
4851	Capital Outlay on Village and Small Industries					
106	Coir Industries-Share Capital	(				
	contribution to Coir Service Corporation					11,96
107	Sericulture Industries-					,
(a)	Investment in Federation of Sericulture					
	and Silk Weavers Co-operative Society		4,95	•••	4,95	1,85,29
(b)	Construction of buildings under					
	National Sericulture Project			•••		12,79,83
(c)	Other schemes					74,72
(d)	Deduct-Receipts and Recoveries					
	on Capital Account					(-)37,95
	•					
	Total, 107	••	4,95		4,95	15,01,89
108	Powerloom Industries					19,85
109	Composite Village and Small					
	Industries Co-operatives					28,61
796	Tribal Areas Sub-Plan					93,90
800	Other Expenditure					60,00
902	Deduct-Amount met from Reserve					
	Funds/Deposit Account	•••				(-)5,00
	Total, 4851		. 1,04,95		1,04,95	75,72,46
4852	Capital Outlay on Iron and Steel Industries-					
02	Manufacture-					
190	Investments in Public Sector and					
	other Undertakings-					
	Investments in Tungabhadra					1 00 46
00	Steel Industries	•••	• • • • • • • • • • • • • • • • • • • •	•••	•••	1,00,46
80	General		<b>7</b> 0.00		<b>70.00</b>	<b>50.00</b>
800	Other Expenditure	•••	50,00	•••	50,00	50,00
	Total, 4852	•••	50,00		50,00	1,50,46
4853	Capital Outlay on Non-ferrous					
	Mining and Metallurgical Industries-					
01	Mineral Exploration and Development					
190	Investments in Public Sector and other Undertakings					
(a)	Investments in Andhra Pradesh State Mining					
(/	Corporation Limited, Hyderabad					6,29,44
(b)	Investments in Singareni Collieries,	•••	•••		•••	-, <del>-</del> -, · · ·
(0)	Kothagudem					8,85,07,72
	-					
	Total, 190	•••				8,91,37,16

STATEMENT NO. 13 - DETAILED STATEMENT OF CAPITAL EXPENDITURE DURING AND TO END OF THE YEAR 2006-2007 (Figures in **bold** represent Charged expenditure)

	Name of expenditure	Ex	Expenditure			
		Non-Plan	Plan	Centrally Sponsored Plan Schemes	Total	to the end of the year
	(1)	(2)	(3)	(4)	(5)	(6)
C.	Capital Assaunt of Essaunia Sawissa (Co		Thousands of Ru	pees)		
(f)	Capital Account of Economic Services - (Co Capital Account of Industry and Minerals -					
4853	Capital Outlay on Non-ferrous Mining and	· (Contu.)				
4033	Metallurgical Industries - (Concld.)					
60	Other Mining and Metallurgical Industries-					
190	Investments in Public Sector and other					
1,0	Undertakings					21
902	Deduct-Amount met from Reserve					
	Funds/Deposit Account					(-)10,00
	1					
	Total, 60					(-)9,79
	-					
	Total, 4853					8,91,27,37
4854	Capital Outlay on Cement and Non-metallic					
	Mineral Industries-					
01	Cement-					
800	Other Expenditure					21,84
	Total, 4854					21,84
4855	Capital Outlay on Fertilizer Industries-					
004	Research and Development					
190	Investments in Public Sector and other					
	Undertakings-					
(a)	Investments in Nagarjuna Fertilizers					
	Limited, Kakinada					19,06,00
(b)	Investments in Godavari Fertilizers and					
	Chemicals Limited, Kakinada		•••		•••	8,28,00
(c)	Other schemes	•••		•••	•••	11,62
	T-4-1 4055					27.45.62
	Total, 4855	•••	•••	•••	•••	27,45,62
4858	Capital Outlay on Engineering Industries-					
01	Electrical Engineering Industries-					
190	Investment in Public Sector					
170	and other Undertakings-					
(a)	Investments in Hyderabad Allwyn					
(u)	Metal Works Limited					20,89,84
(b)	Investments in Hyderabad Allwyn		•••		•••	_0,00,04
(0)	Auto Limited					1,76,90
(c)	Other schemes					1,38,88
(-)						-,,

STATEMENT NO. 13 - DETAILED STATEMENT OF CAPITAL EXPENDITURE DURING AND TO END OF THE YEAR 2006-2007 (Figures in **bold** represent Charged expenditure)

	Name of expenditure	Ex	penditure durin	Expenditure during the year				
		Non-Plan	Plan	Centrally Sponsored Plan Schemes	Total	to the end of the year		
	(1)	(2)	(3)	(4)	(5)	(6)		
			Thousands of Ru	ipees)				
C.	Capital Account of Economic Services - (C							
( <b>f</b> )	<b>Capital Account of Industry and Minerals</b>							
4858	Capital Outlay on Engineering Industries - (Co	oncld)						
60	Other Engineering Industries-							
190	Investments in Public Sector and							
	Other Undertakings-					6.01.05		
(a)	Investments in Republic Forge Company	•••	•••	•••	•••	6,91,37		
(b)	Investments in Andhra Pradesh					6.21.00		
( )	Scooters Ltd.	•••		•••	•••	6,31,00		
(c)	Other schemes each costing					47.17		
(4)	Rs.1 crore and less Deduct-Receipts and Recoveries		•••		•••	47,17		
(d)	-					( )17.14		
	on Capital Account		•••	•••	•••	(-)17,14		
	Total, 190			•••		13,52,40		
800	Other Expenditure					5,12		
	Total, 60		•••	•••	•••	13,57,52		
	Total, 4858				•••	37,63,14		
4859	Capital Outlay on Telecommunications							
	and Electronic Industries-							
02	Electronics-							
190	Investments in Public Sector & other							
	Undertakings-							
	Investments in Andhra Pradesh Electronic							
	Development Corporation Limited					12,90,00		
901	Deduct - Receipts and Recoveries							
	on Capital Account					(-)2,15		
	Total, 4859					12,87,85		
1860	Capital Outlay on Consumer Industries-							
01	Textiles-							
190	Investments in Public Sector and Other Undertakings-							
(a)	Investments in Andhra Pradesh Textiles							
` ′	Development Corporation, Hyderabad					10,40,54		
(b)	Other Schemes					21,69		
	Total,190					10,62,23		

STATEMENT NO. 13 - DETAILED STATEMENT OF CAPITAL EXPENDITURE DURING AND TO END OF THE YEAR 2006-2007 (Figures in **bold** represent Charged expenditure)

C. (f) 4860 01	(1)	Non-Plan	Plan	Centrally Sponsored Plan	Total	to the end
( <b>f</b> ) 4860 01	(1)			Schemes		of the year
( <b>f</b> ) 4860 01		(2)	(3)	(4)	(5)	(6)
( <b>f</b> ) 4860 01			Thousands of Ru	pees)		
4860	Capital Account of Economic Services - (Co					
01	Capital Account of Industry and Minerals					
	Capital Outlay on Consumer Industries - (Con	icld)				
	Textiles - (Concld)					
195	Investments in Co-operatives-					
	Co-operative Spinning and Weaving Mills			•••		53,36,46
800	Other Expenditure				•••	78,07
	Total, 01					64,76,76
02	T. d					
	Leather-					
190	Investments in Public Sector and					
	Other Undertakings-					
	Investments in Andhra Pradesh Leather		1 67 25		1 67 25	10.22.00
	Industries Development Corporation		1,67,25		1,67,25	18,22,80
04	Sugar-					
	Investments in Public Sector and					
1,0	Other Undertakings-					
(a)	Investments in Co-operative					
(4)	Sugar Factories					1,12,86,46
(b)	Investments in Nizam Sugars	•••	•••	•••	•••	1,12,00,40
(0)	Ltd., Hyderabad					30,49,59
	Eta., Hyderabad		•••	•••	•••	30,47,37
	Total, 190					1,43,36,05
195	Investments in Co-operatives-					
175	Co-operative Sugar Factories					38,29,58
	o operative sugar ractories					
	Total, 04					1,81,65,63
05	Paper and Newsprint-					
190	Investments in Public Sector and					
	Other Undertakings-					
	Investment in A.P. Paper Mills, Rajahmundry					1,56,85
60	Others-					
190	Investments in Public Sector and other					
190						
(-)	Undertakings-					1,04,99
	Investments in Bakelite Hylam Limited Other Schemes	•••	•••		•••	(-)1,00,54
(b)	Other Schemes	•••	•••	•••	•••	(-)1,00,34
	Total, 60					4,45
	Total, 4860		1,67,25	•••	1,67,25	2,66,26,49

STATEMENT NO. 13 - DETAILED STATEMENT OF CAPITAL EXPENDITURE DURING AND TO END OF THE YEAR 2006-2007 (Figures in **bold** represent Charged expenditure)

	Name of expenditure	1	Expenditure during	g the year		Expenditure	
		Non-Plan	Plan	Centrally Sponsored Plan Schemes	Total	to the end of the year	
	(1)	(2)	(3)	(4)	(5)	(6)	
		(Ir	Thousands of Ru	pees)			
C.	<b>Capital Account of Economic Services - (C</b>	ontd.)					
<b>(f)</b>	Capital Account of Industry and Minerals	- (Contd)					
1875	Capital Outlay on Other Industries-						
60	Other Industries-						
004	Research & Development - Establishment of Industries Development					2:	
190	Investments in Public Sector and other	•••	••••	•••	•••	۷.	
190	Undertakings -						
(a)	Establishment of Industrial Development						
(a)	Areas				•••	16,08,4	
(b)	Investments in Non-Resident Indian					10,00,1	
(-)	Industrial Investment Corporation Limited		•••			1,54,83	
(c)	Investments in Andhra Pradesh Industrial	•••	•••	•••	•••	1,5 1,6	
(0)	Infrastructure Corporation Limited					12,65,0	
(d)	Investments in Andhra Pradesh Industrial	•••	•••	•••	•••	12,03,0	
(u)	Development Corporation Limited					07 15 6	
(0)		•••	•••	•••	•••	97,15,6	
(e)	Investments in AP Financial Corporation Other schemes each costing	•••	•••	•••	•••	15,29,10	
(f)	<u> </u>					10.7	
	Rs. 1 crore and less		•••	•••	•••	19,70	
	Total, 190					1,42,92,86	
800	Other Expenditure -						
(a)	Establishment of Growth Centres	•••				24,59,74	
(b)	Industrial Infrastructure					,,.	
(0)	Development Scheme					1,22,28,49	
(c)	Implementation of AP Infrastructure	•••	•••	•••	•••	1,22,20,4	
(0)	Development of Enabling Act, 2001					9,90,0	
(d)	Special Economic Zones Park	•••	30,00,00	•••	30,00,00	1,90,00,00	
(e)	Infrastructure Corporation of	•••	30,00,00	•••	30,00,00	1,50,00,00	
(0)	Andhra Pradesh Limited					5,00,00	
(f)	Other schemes	•••	•••		•••	24,2	
` ′	Deduct - Receipts and Recoveries	•••	•••		•••	24,2	
(g)	on Capital Account					( )12 20 0	
	on Capital Account		•••	•••	•••	(-)12,39,0	
	Total 800		30,00,00		30,00,00	3,39,63,44	
	Total, 60		30,00,00		30,00,00	4,82,56,53	
	Total, 4875		30,00,00		30,00,00	4,82,56,5	

STATEMENT NO. 13 - DETAILED STATEMENT OF CAPITAL EXPENDITURE DURING AND TO END OF THE YEAR 2006-2007 (Figures in **bold** represent Charged expenditure)

	Name of expenditure	I	Expenditure during			Expenditure
		Non-Plan	Plan	Centrally Sponsored Plan Schemes	Total	to the end of the year
	(1)	(2)	(3)	(4)	(5)	(6)
			Thousands of Ru	pees)		
C.	Capital Account of Economic Services - (C					
<b>(f)</b>	<b>Capital Account of Industry and Minerals</b>	- (Concld.)				
1885	Other Capital Outlay on Industries					
	and Minerals -					
01	Investments in Industrial Financial					
	Institutions -					
190	Investments in Public Sector and					
	Other Undertakings -					
(a)	Investments in Andhra Pradesh State					
	Minorities Financial Corporation	•••		•••	•••	30,75,00
(b)	Investment in Andhra Pradesh State					
	Financial Corporation towards equity					
	capital to new ventures by unemployed					20.10.40
	educated	•••	•••	•••	•••	39,18,49
(c)	Other Schemes					(-)25,04
(d)	Investment in Andhra Pradesh					2 00 0
	Industrial Development Corporation					2,00,0
	Total, 190					71,68,4
	Total, 01					71,68,4
	Total, 4885					71,68,45
	Total, (f)		33,22,20		33,22,20	18,67,20,2
(-)	Control of The control					
(g)	Capital Account of Transport -					
051	Capital Outlay on Ports and Light Houses - Minor Ports -					
101	Minor Ports - Kakinada Port		2,20,15		2 20 15	2 20 79 6
	Machilipatnam Port	•••	, ,		2,20,15	3,29,78,66 5,54,0
102	•	***	•••			
200	Small Ports	50.42	51,85,35		 52 25 79	88,60
208	Gangavaram Port Krishnapatnam Port	50,43			52,35,78	1,35,81,6
209	-		33,07,00	•••	33,07,00	35,77,00
901	Deduct - Receipts and Recoveries on Capital Account					(-)1,8
	Total, 5051	50,43	87,12,50		87,62,93	5,07,78,0
053	Capital Outlay on Civil Aviation-					
60	Other Aeronautical Services-					
101	Communications					69,0
101	Communications			•••		U2,U
	Total, 5053					69,0

STATEMENT NO. 13 - DETAILED STATEMENT OF CAPITAL EXPENDITURE DURING AND TO END OF THE YEAR 2006-2007 (Figures in **bold** represent Charged expenditure)

Name of expenditure			Expenditure				
	·	Non-Plan	Expenditure during	Centrally Sponsored Plan Schemes	Total	to the end of the year	
	(1)	(2)	(3)	(4)	(5)	(6)	
-	G 11.14 . 45 . 1 G . 1		In Thousands of Ru	pees)			
<b>C.</b>	Capital Account of Economic Services - (	Contd.)					
(g)	Capital Account of Transport - (Contd)						
5054	Capital Outlay on Roads and Bridges- State Highways -						
101	Bridges					79,75,32	
337	Road Works -	•••	•••	•••	•••	19,13,32	
(a)	Improvement to Hyderabad -						
(a)	Karimnagar-Ramagundam Road						
	with the assistance of Asian						
	Development Bank					1,50,29,29	
(b)	Improvement to Kakinada-Rajanagaram	•••	•••	•••	•••	1,50,25,25	
(0)	Road with the assistance of Asian						
	Development Bank				•••	54,37,76	
(c)	Cyclone Reconstruction Projects		•••			55,87,94	
(d)	Highway Works		50,35		50,35	1,16,27,76	
(e)	Construction of				,	, -, -, -	
. ,	Puttaparthi Link Road					79	
(f)	Development of Hyderabad Airport		5,91	•••	5,91	55,62,21	
(g)	Development of Visakhapatnam Airport		1,30,00		1,30,00	26,30,00	
(h)	Establishment of Hyderabad						
	International Airport		2,45,61,84		2,45,61,84	4,60,82,10	
(i)	Development of Vijayawada Airport		4,73		4,73	4,73	
(j)	Road Safety Engineering Works		3,57,36		3,57,36	3,57,36	
	Total, 337		2,51,10,19		2,51,10,19	9,23,19,94	
800	Other Expenditure						
(a)	Major District Roads		8,85		8,85	8,85	
	Total, 03		8,85				
			2,51,10,19		2,51,19,04	10,03,04,11	
04	District and other Roads -						
796	Tribal Areas Sub-plan -						
790	Other Tribal Roads					22,96,31	
797	Transfer to Reserve Funds/Deposit	•••	•••	•••	•••	22,70,31	
171	Account- Subvention from Central						
	Road Fund					2,63,02,20	
800	Other Expenditure -	•••	•••	•••	•••	2,03,02,20	
(a)	Construction of a bridge across						
()	river Godavari in between						
	Ramagundam and Bellampalli					4,00,99	
(b)	Construction of bridge across						
	river Sabari on Maredumilli -						
	Chittoor Road					4,98,60	

STATEMENT NO. 13 - DETAILED STATEMENT OF CAPITAL EXPENDITURE DURING AND TO END OF THE YEAR 2006-2007 (Figures in **bold** represent Charged expenditure)

	Name of expenditure	I	Expenditure during	the year		Expenditure
	·	Non-Plan	Plan	Centrally Sponsored Plan Schemes	Total	to the end of the year
	(1)	(2)	(3)	(4)	(5)	(6)
( )	0.4.1	(Ir	Thousands of Rupe	ees)		
(c)	Outlay in connection with the					1.06.52
(1)	formation of Andhra Pradesh	•••			•••	1,86,53
(d)	Improvement to Vijayawada - Masula Road km. 12 to 25					1.04.00
	Iviasuia Roau Kiii. 12 to 23					1,04,90
C.	Capital Account of Economic Services - (Con	td.)				
(g)	Capital Account of Transport - (Contd)					
5054	Capital Outlay on Roads and Bridges - (Contd.)					
04	District and other Roads -(Contd.)					
800	Other Expenditure - (Contd.)					
(e)	Construction of Burgampad -					1.71.00
(6)	Eturunagaram road km. 6/0 to 40/0	•••	•••	•••	•••	1,51,20
(f)	Construction of approaches to					
	Railway-cum-Road bridge across					1 41 00
(2)	river Godavari at Rajahmundry Construction of bridge across				•••	1,41,09
(g)	Vridha Gautami in 12/7					1,95,47
(h)	Improvements to Amalapuram -	•••	•••	•••	•••	1,93,47
(11)	Bobbarlanka Road km.0/0 to 16/0					1,69,95
(i)	Improvements to Tiruvur -	•••	•••	•••	•••	1,07,73
(1)	Turkipadu Road km.0/0 to 30/996					1,47,21
(j)	Construction and improvement of	•••	•••	•••	•••	1,47,21
()	Roads in Sugar Cane area					5,28,15
(k)	Major District Roads	•••	13,97 (a)		•••	3,20,13
()	<b>y</b>		25,36,56		25,50,53	2,72,76,73
(1)	Other District Roads	•••	<b>65,55</b> (b)			_,, _,, ,,,
( )			21,50,50	•••	22,16,05	1,71,73,29
(m)	Fisheries Roads		•••		•••	2,27,29
(n)	Bridge works taken up from toll cess					17,13,44
(o)	Mineral Roads					10,70,67
(p)	Cyclone Reconstruction Projects					100,78,69
(q)	Roads Development Fund - State		24			
	Allocation works		65,85,85		65,86,09	4,72,19,96
(r)	Road Development Fund -					
	Reserve Works					15,72,11
(s)	Improvement of Roads and					
	Development of Rural Roads					
	(with World Bank Assistance)		2,15,52		2,,15,52	19,98,42,77
(t)	Improvement of Roads and					
	Development of Rural Roads					
	(Under RIDF-II)					1,23,82,46
(u)	Improvement of Roads and Develop-					
	ment of Rural Roads (Under RIDF-III)					56,73,64
(v)	Construction of Super Highway connect-					
	ing Hyderabad Airport to the intermediate					
	ring road situated at Kondapur Village.					9,51,69
(u)	Improvement of Roads and Development of Rural Roads (Under RIDF-II) Improvement of Roads and Development of Rural Roads (Under RIDF-III) Construction of Super Highway connecting Hyderabad Airport to the intermediate					

⁽a) Includes Rs1,10 thousand (Charged) met out of an advance from the Contingency Fund during the year 2005-06 and recouped to the Fund during 2006-07.

⁽b) Excludes Rs28,09 thousand (Charged) met out of an advance from the Contingency Fund during the year 2006-07 but not recouped to the Fund till the close of the year.

STATEMENT NO. 13 - DETAILED STATEMENT OF CAPITAL EXPENDITURE DURING AND TO END OF THE YEAR 2006-2007 (Figures in **bold** represent Charged expenditure)

Expenditure during the year

Expenditure

Name of expenditure

	_	Non-Plan	Plan	Centrally Sponsored Plan Schemes	Total	to the end of the year
	(1)	(2)	(3)	(4)	(5)	(6)
		(1	In Thousands of Ru	pees)		
C.	Capital Account of Economic Services - (Con	ntd.)				
( <b>g</b> )	Capital Account of Transport - (Contd)					
5054	Capital Outlay on Roads and Bridges - (Contd.)	)				
04	District and other Roads -(Contd.)					
800	Other Expenditure - (Contd.)					
(w)	Improvement of Roads and Develop-					
	ment of Rural Roads (Under RIDF-IV)					48,69,86
(x)	Road Development Works under A.P. E.R.P.		21,80,54		21,80,54	4,98,62,39
(y)	Improvement of Roads and Develop-					
	ment of Rural Roads (Under RIDF-V)					86,17,79
(z)	Improvement of Road and Development					
	of Rural Roads (Under RIDF-VI)					89,62,23
(aa)	Construction of bridge across Gautami					
	Branch of River Godavari between					
	Yanam-Yedurlanka		97		97	44,20,81
(ab)	Sadak Yojana (PM Sadak					
	Gramodyog Yojana)					1,88
(ac)	Improvement of Roads and Development					
	of Rural Roads under RIDF-VII					92,87,17
(ad)	B.O.T. Project for the work of formation of					
	Mini By-pass road to Eluru Town in W.G.Dist.					4,48,51
(ae)	Other Works					1,25,62,26
(af)	Construction and					
	Development of Road					
	Works under RIDF-II		2,35,89,56		2,35,89,56	8,42,73,86
(ag)	Road Works under APRDC		1,73,14,48		1,73,14,48	2,77,13,82
(ah)	A.P.State Road Project		77,24		77,24	77,24
(ai)	Development of Rural Roads		1,56,40		1,56,40	1,56,40
(aj)	Improvement of Roads and Development					
	of Rural Roads		50,89		50,89	50,89
	Total, 800		79,76			
			5,48,58,51	•••	5,49,38,27	53,90,11,94
902	Deduct- Amount met from					
	Central Road Funds	(-)65,85,85			(-)65,85,85	(-)4,74,04,08
	=					
	Total, 04		79,76			
		(-)65,85,85	5,48,58,51		4,83,52,42	52,02,06,37
80	General-					
001	Direction and Administration	12,00,77	9,63,52		21,64,29	1,78,80,53
190	Investments in Public Sector and					
	Other Undertakings-					
	Investments in AP Road Development					
	Corporation		•••			1,00,00
800	Other Expenditure					, , -
(a)	Roads of Inter State Importance		•••			7,81,44
(b)	Roads for Economic Improvement		•••	•••		20,31
(-/	<b>x</b>			· · ·		

STATEMENT NO. 13 - DETAILED STATEMENT OF CAPITAL EXPENDITURE DURING AND TO END OF THE YEAR 2006-2007 (Figures in **bold** represent Charged expenditure)

	Name of expenditure		Expenditure during	g the year		Expenditure
		Non-Plan	Plan	Centrally Sponsored Plan Schemes	Total	to the end of the year
	(1)	(2)	(3)	(4)	(5)	(6)
		(	In Thousands of Ru	pees)		
C. (g)	Capital Account of Economic Services - (C Capital Account of Transport - (Contd)	ontd.)				
5054	Capital Outlay on Roads and Bridges - (Conc.)	ld.)				
80	General -(Concld.)	,				
(c)	Railway Safety Works	45,74,19	(-)2,83		45,71,36	2,05,47,09
(d)	Machinery and Equipment	•••				13,10,64
(e)	Other Expenditure					1,83,07
	Total, 800	45,74,19	(-)2,83		45,71,36	2,28,42,55
902	Deduct-Amount met from Reserve					
	Funds/Deposit Account					(-)5,84,44
	Total, 80	57,74,96	9,60,69	•••	67,35,65	4,02,38,64
	Total, 5054	(-)8,10,89	<b>88,61</b> 8,,09,29,39		8,02,07,11	66,07,49,12 (K)
5055 050 190	Capital Outlay on Road Transport Lands and Buildings Investments in Public Sector and other Undertakings-					3,03
(a)	Investments in Andhra Pradesh					1 42 26 97
(b)	State Road Transport Corporation Investment in Light Rail Transit Project					1,43,26,87 7,42,74
	Total, 190				•••	1,50,69,61
195 800	Investment in Co-operatives - Other Expenditure-					83,94
000	Motor Transport Services					31,27,15
	Total, 5055					1,82,83,73 (L)

 ⁽K) Includes Rs3,12,11 thousand being the expenditure incurred upto 31st October, 1956 in Ex-Hyderabad State.
 (L) Includes Rs2,71,10 thousand being the expenditure incurred upto 31st October, 1956 in Ex-Hyderabad State.

#### STATEMENT NO. 13 - DETAILED STATEMENT OF CAPITAL EXPENDITURE DURING AND TO END OF THE YEAR 2006-2007 (Figures in **bold** represent Charged expenditure)

	Name of expenditure		Expenditure during	g the year		Expenditure	
		Non-Plan	Plan	Centrally Sponsored Plan Schemes	Total	to the end of the year	
	(1)	(2)	(3)	(4)	(5)	(6)	
•			n Thousands of Ruj	pees)			
<b>C.</b>	Capital Account of Economic Services - (Co	nta.)					
(g)	Capital Account of Transport - (Concld.)						
5056	Capital Outlay on Inland						
104	Water Transport-						
104	Navigation - Buckingham Canal					6,06,85	
(a) (b)	Godavari Delta System	•••	•••	•••	•••	1,67,88	
(c)	Other schemes	•••	•••	•••	•••	6,55	
(0)	Other schemes		•••		•••	0,5.	
	Total, 104					7,81,28	
	Total, 5056					7,81,28	
	Total, (g)		88,61				
	Total, (g)	(-)7,60,46	8,96,41,89	••• ···	8,89,70,04	73,06,61,19	
(j)	Capital Account of General Economic Service	·c-					
452	Capital Outlay on Tourism-	.5					
01	Tourist Infrastructure-						
102	Tourist Accommodation					45,1	
102	10 <b>41</b> 10011200					.5,1	
80	General-						
190	Investments in Public Sector and						
	Other Undertakings-						
	Investment in A.P. Travel and Tourism						
	Development Corporation Limited, Hyderabad					3,01,1	
800	Other Expenditure		•••		•••	24,7	
	Total, 80		•••		•••	3,25,8	
	_						
	Total, 5452					3,70,9	
453	Capital Outlay on Foreign Trade and						
	Export Promotion						
80	General-						
190	Investments in Public Sector and						
-	Other Under takings-						
	Investments in AP Industrial Infrastructure						
	Corporation Limited, Hyderabad	•••				13,00,0	
	_						

STATEMENT NO. 13 - DETAILED STATEMENT OF CAPITAL EXPENDITURE DURING AND TO END OF THE YEAR 2006-2007 (Figures in **bold** represent Charged expenditure)

	Name of expenditure	Е	xpenditure during	the year		Expenditure
		Non-Plan	Plan	Centrally Sponsored Plan Schemes	Total	to the end of the year
	(1)	(2)	(3)	(4)	(5)	(6)
C.	Capital Account of Economic Services - (C		Thousands of Ruj	pees)		
(j)	Capital Account of General Economic Serv					
5465	Investments in General Financial	(0011040)				
	and Trading Institutions-					
01	Investment in General Financial Institutions					
190	Investments in Public Sector and					
	Other Undertakings					
(a)	Grameena Banks					26,95,70
(b)	Investments in Agriculture Business					
	Finance(AP) Limited					2,00,00
	T 104					*****
	Total, 01	•••	•••		•••	28,95,70
02	Investment in Trading Institutions-					
190	Investments in Public Sector					
1,0	and other Undertakings-					
	Investments in Andhra Pradesh					
	State Trading Corporation					85,01
	Total, 5465		•••			29,80,71
5475	Capital Outlay on other General					
	Economic Services-					
101	Land Ceilings (Other than					
	Agricultural land)	(-)1,45			(-)1,45(*)	11,56
102	Civil Supplies					6,21,35
190	Investments in Public Sector					
	and other Undertakings-					
	Other Schemes					29,94
195	Investments in Co-operatives-					
	Investments in Consumer					
	Co-operatives					7,81,89
202	Compensation to land holders					
	on abolition of Zamindari System	12			12	14,53,33
789	Special component plan for					
	Scheduled Castes-					
(a)	Decentralised Planning					48,89,41
(b)	Assembly Constituency Development		05.01.15		25.04.15	05044=
	Programme	•••	35,84,15	•••	35,84,15	35,84,15

 $^{(\}mbox{*})$  Reasons for minus figure have not been intimated by the Department.

STATEMENT NO. 13 - DETAILED STATEMENT OF CAPITAL EXPENDITURE DURING AND TO END OF THE YEAR 2006-2007

(Figures in **bold** represent Charged expenditure)

	Name of expenditure		Expenditure during	g the year		Expenditure
		Non-Plan	Plan	Centrally Sponsored Plan Schemes	Total	to the end of the year
	(1)	(2)	(3)	(4)	(5)	(6)
		(	In Thousands of Ruj	pees)		
C.	Capital Account of Economic Services -	(Concld.)				
<b>(j)</b>	Capital Account of General Economic So	ervices - (Concld	l <b>.</b> )			
5475	Capital Outlay on other General					
	Economic Services-(Concld.)					
796	Tribal Areas Sub-plan -					
(a)	Decentralised Planning	•••				23,61,03
(b)	Assembly Constituency Development					
	Programme	•••	14,60,25		14,60,25	14,60,25
800	Other Expenditure	•••	1,70,80,50		1,70,80,50	4,46,68,80
901	Deduct - Receipts and Recoveries					
	on Capital Account	•••				(-)7
902	Deduct-Amount met from Reserve					
	Funds/Deposit Account					(-)99,46
	Total, 5475	(-)1,33	2,21,24,90		2,21,23,57	5,97,62,18 (M)
	Total, (j)	(-)1,33	2,21,24,90		2,21,23,57	6,44,13,86
	Total C. Capital Account		80,29,92	•••		
	of Economic Services	(-)7,98,53	93,03,20,29	20,43,67	93,95,95,35	4,81,32,88,38
	Total Expenditure		80,41,48	•••		
	(Capital Account)	(-)4,88,85	98,02,44,63	26,02,35	99,03,99,61	5,42,64,32,29 (N)(C

⁽M) Includes Rs3,89,65 thousand being the expenditure incurred upto 30th September, 1953 in composite Madras State.

⁽N) Includes Rs32,21,28,53 thousand being "Grants-in-aid" to local bodies incorrectly classified under Capital Section during the years 2000-01 to 2005-06 and Rs9,22,86,10 thousand being contribution/transfers to Reserve Fund/Deposits during the years 2002-03 to 2004-05 incorrectly classified under Capital Section.

⁽O) Investments of Government in the Shares/Debentures of Statutory Corporations, Government Companies etc., shown in St.No.14 (Rs 57,76,17,02 thousand) differs from the figure of Rs57,70,08,61 thousand included in the St.No.13 as Rs6,08,41 thousand was invested out of Earmarked Funds.

Sl No.	Name of the Concern	Year/s of Invest- ments	Types of shares pur- chased	No.of Shares and percentage of Govt. investment to the total paid up Capital	Face Value of each share	invested upto end of 2006-07	Amount of dividend declared/ interest received and credi- ted to Govt. during the year	Remarks
(1)	(2)	(3)	(4)	(5)	(6)	(7)	(8)	(9)
I - 1.	STATUTORY CORPO Andhra Pradesh State Financial Corpora-	PRATIONS To end of 2004-05	Equity	55,51,087 68.40%	100	(In Thousand 58,46,96 ₍	(a,b,c)	Share particulars for Rs2,95,87 thousand
2.	tion, Hyderabad.  Andhra Pradesh State Road Transport Corporation, Hyderabad.	To end of 2004-05	Equity	69.66%		143,26,87		are awaited.
3.	Andhra Pradesh State Warehousing Corporation, Hyderabad.	To end of 1993-94	Equity	3,80,703 50%	100	3,83,00	1,52,28	Share particulars for Rs2,30 thousand are awaited.
4.	Andhra Pradesh State Electricity Board, Hyderabad.	To end of 2004-05				7,79,29,33		Share particulars not available.
		Total - Stat	tutory Co	orporations		9,84,86,16	1,52,28	
II	GOVERNMENT COM	PANIES						
1.	Andhra Pradesh State Police Housing Corporation Ltd., Hyderabad.	To end of 1978-79	Equity	18,074 100%	1,000	1,80,74		The Corporation is running on no Profit & no Loss basis.
2	Transmission Corporation of Andhra Pradesh Limited (APTRANSCO, 1998)	To end of 2004-05 2006-07	Equity	9,87,49,350	100	15,28,05,52 16,00,00( 15,44,05,52		Share particulars are awaited.

Includes Rs50,00 thousand invested out of Earmarked Funds.

Includes Rs54,50 thousand released for the expenditure under crash programme for the Educated Unemployed to be implemented through the agency of the Andhra Pradesh State Financial Corporation, Hyderabad.

Includes Rs40,00 thousand for providing self employment to the candidates to operate 600 passenger buses under the operation control of Andhra Pradesh State Road Transport Corporation, Hyderabad.

Please refer to footnote (*) given in Statement No.13 at page 182.

Sl No.	Name of the Concern	Year/s of Invest- ments	Types of shares pur- chased	No.of Shares and percentage of Govt. investment to the total	Face Value of each share	Amount invested upto end of 2006-07	Amount of dividend declared/ interest received and credi- ted to Govt.	Remarks
				paid up Capital			during the year	
<b>(1)</b>	(2)	(3)	(4)	(5)	(6)	(7)	(8)	(9)
						(In Thousar	ids of Rupees)	
II.G	overnment Companies-(Co	ontd.)						
3.	Singareni Collieries Company Ltd., Kothagudem, A.P.	To end of 2000-01	Bonus Equity	6,13,032 88,55,99,147	10 10	61,30 885,41,41		Some shares were purchased at rates varying from
				51%	_	886,02,71(d)		Rs8.40 to Rs17.50
4.	Nizam's Sugars Ltd., Hyderabad.	To end of 1998-99	Preferer Bonus Equity	90,840 1,24,351 1,25,89,200	25 25 25 	22,71 31,09 31,47,30 32,01,10(e)	)	Shares purchased at the rates varying fromOsmania Sicca Rs28(Rs24) and Rs36 (Rs30.86).
5.	Andhra Pradesh State Industrial Development Corporation Ltd., Hyderabad.	To end of 2005-06	Equity	9,51,889 100%	1,000	99,15,63		Share particulars for Rs3,96,74 thousand are awaited.
6.	Praga Tools Limited, Hyderabad.	To end of 1959-60	Equity	1,35,412 3.87%	35	47,40(f)		
7.	Andhra Pradesh Small Scale Industrial Development Corpora- tion Ltd., Hyderabad.	To end of 2004-05	Equity	6,81,452 100%	100	9,35,59(g)		Share particulars for Rs2,54,14 thousand are awaited.
8.	Andhra Pradesh Mineral Development Corporation Limited., Hyderabad.	To end of 1990-91	Equity	62,973 100%	1,000	6,29,73	1,00,90	Dividend pertains to 2004-05.
9.	Tungabhadra Steel Products Ltd., Tungabhadra Dam, Karnataka	To end of 1993-94	Equity	10,046 14%	1,000	1,00,46		

⁽d) Includes Rs95,00 thousand invested out of Earmarked Funds.

⁽e) Includes Rs1,51,50 thousand invested out of Earmarked Funds.

⁽f) Includes Rs29,65 thousand invested out of Earmarked Funds.

⁽g) Excludes Rs3 thousand which was not in the nature of Investment and includes Rs6 thousand representing Registration charges.

Sl No.	Name of the Concern	Year/s of Invest- ments	chased	No.of Shares and percentage of Govt. investment to the total paid up Capital	Face Value of each share	Amount invested upto end of 2006-07	Amount of dividend declared/ interest received and credited to Govt. during the year	Remarks
(1)	(2)	(3)	(4)	(5)	(6)	(7)	(8)	(9)
	Fovernment Companies-(Co Andhra Pradesh State Agro Industries Deve-	ontd.) To end of 1993-94	Equity	5,92,780 87.48%	100	(In Thousand 5,92,78	nds of Rupees) $B(*) \qquad$	
11	lopment Corporation Ltd., Hyderabad.		<b>.</b>			2.064)		<b></b>
11.	Hyderabad Pictures Ltd., Hyderabad.	To end of 1975-76	Equity	F (	Osmania Sicca Rs.10 (Indian Govt.Currence Rs.8.75)			Under Liquidation since April,1960.
12.	Banana and Fruit Development Corporation Ltd., Madras.	To end of 1964-65	Equity	1,275	100	1,27		Dividend not declared since 1964-65.
13.	Republic Forge Company Ltd., Hyderabad.	To end of 1993-94	Preference Equity	te 10,706 6,40,555	100 100	10,71 6,80,66 6,91,37	<u>.</u>	Share particulars for Rs40,10 thousand are awaited.
14.	Andhra Pradesh State Trading Corporation Limited, Hyderabad.	To end of 1991-92	Equity	8,600 98.84%	1,000	86,34		Share particulars for Rs34 thousand are awaited.
15.	Fertilizers and Chemicals Travancore Limited, Alwaye.	To end of 1960-61	Equity	1,47,600	10	14,76	i	Dividend not declared since 1964-65.
16.	Andhra Pradesh State Construction Corpo- ration Ltd.,Hyderabad.	To end of 1977-78	Equity	60,000	1,000	6,00,00		The activities of the Corporation ceased w.e.f. 1st July, 1983.
17.	Leather Industries Development Corpo- ration of A.P. Ltd., Hyderabad.	To end of 2005-06 2006-07	Equity	3,90,000	100	16,55,55 1,67,25 18,22,80	į	Share particulars for Rs14,32,80 thousand are awaited.

^(*) Includes Rs1.00 thousand invested for the welfare of SCs & STs and BCs for Employment.

⁽h) Represents the amount invested out of Earmarked Funds.

Sl No.	Name of the Concern	Year/s of Invest- ments	Types of shares pur- chased	No.of Shares and percentage of Govt. investment to the total paid up Capital	Face Value of each share	invested upto end of 2006-07	Amount of dividend declared/ interest received and credi- ted to Govt. during the year	Remarks
(1)	(2)	(3)	(4)	(5)	(6)	(7)	(8)	(9)
	overnment Companies-(Co	ontd.) To end of	Equity	1,63,275	1,000	27,41,16	ds of Rupees)	Share particulars for
	Infrastructure Corporation Limited, Hyderabad.	2002-03		100%				Rs11,08,41thousand are awaited.
19.	Andhra Pradesh State Civil Supplies Corpo- ration Limited, Hyderabad.	To end of 1981-82	Equity	30,000	1,000	3,00,00		
20.	Andhra Pradesh Fisheries Corporation Limited, Hyderabad.	To end of 1995-96	Equity	3,82,740 100%	100	5,76,92		Share particulars for Rs1,94,18 thousand are awaited.
21.	Andhra Pradesh State Irrigation Development Corporation Ltd., Hyderabad.	To end of 2005-06 2006-07	Equity	1,50,96,666 87.39%	100	1,69,38,71 (-)6,96 1,69,31,75	(#)	Share particulars for Rs18,35,08 thousand are awaited.
22.	Andhra Pradesh State Seeds Development Corporation Ltd., Hyderabad.	To end of 1997-98	11% Preference cum Equity	32,142 ce 38.99%	100	91,62	29,03	Share particulars for Rs59,48 thousand are awaited.
23.	Andhra Pradesh State Film Television and Theatre Development Corporation Ltd., Hyderabad.	To end of 1995-96	Equity	6,22,050 100%	100	6,45,27		Share particulars for Rs23,22 thousand are awaited.
24.	Andhra Pradesh State Textile Development Corporation Ltd., Hyderabad.	To end of 1988-89	Equity	3,79,884	100	4,27,34		Share particulars for Rs47,46 thousand are awaited.

^(#) Reasons for minus figures not intimated by the Institution.

Sl No.	Name of the Concern	Year/s of Invest- ments	Types of shares pur- chased	No.of Shares and percentage of Govt. investment to the total paid up Capital	Face Value of each share	Amount invested upto end of 2006-07	Amount of dividend declared/ interest received and credited to Govt. during the year	Remarks
(1)	(2)	(3)	(4)	(5)	(6)	(7)	(8)	(9)
II. 25.	Government Companies-( Andhra Pradesh Forest Development Corporation Ltd., Hyderabad.	Contd.) To end of 2000-01	Equity	20,20,950 97.59%	100	(In Thousar 20,20,95	nds of Rupees) 	
26.	Harijan Development Corporation Ltd., Hyderabad.	To end of 1975-76	(X)	(X)	(X)	17,06		(X) Information awaited from the Government.
27.	Hyderabad Allwyn Metal Works Ltd., Hyderabad.	To end of 1990-91	Equity	20,117 162,64,519	4 10	82 20,94,63 20,95,45	_	Share particulars for Rs4,68,19 thousand are awaited.
28.	Andhra Pradesh Travel and Tourism Develop- ment Corporation Ltd., Hyderabad.	To end of 1987-88	Equity	1,35,570 100%	100	3,01,13		Share particulars for Rs1,65,56 thousand are awaited.
29.	Andhra Pradesh State Meat and Poultry Deve- lopment Corporation Ltd., Hyderabad.	To end of 2004-05	Equity	13,02,430 92.10%	100	28,04,65(n)		Share particulars for Rs15,02,22 thousand are awaited.
30.	Andhra Pradesh Heavy Machinery and Enginee- ring Ltd.,Vijayawada.	To end of 1980-81	Equity	1,49,010 2.56%	10	23,50(x)		(x) Includes Rs6,00 thousand invested for the welfare of SCs, STs and BCs for providing self employment. Share particulars for Rs.2,60 thousand are awaited.

⁽m) Includes Rs5,58 thousand invested out of Earmarked Funds. The difference in total investment is under reconciliation.

⁽n) Includes Rs34,86 thousand representing the value of assets transferred to the corporation and treated as share capital contribution of the govt.

Sl No.	Name of the Concern	Year/s of Invest- ments	Types of shares	No.of Shares and	Face Value of each	Amount invested upto end of	Amount of dividend declared/ interest	Remarks
		ments	pur- chased	percentage of Govt. investment to the total paid up Capital	share	2006-07	received and credi- ted to Govt. during the year	
(1)	(2)	(3)	(4)	(5)	(6)	(7)	(8)	(9)
						(In Thousan	ds of Rupees)	
П.G	overnment Companies-(Co	ontd.)						
	A.P. Scooters Ltd., Hyderabad.	To end of 1992-93	Equity	32,00,000	10	6,31,00		Share particulars for Rs3,11,00 thousand are awaited.
32.	Andhra Pradesh State Housing Corporation Ltd., Hyderabad.	To end of 1988-89	Equity	5,000 100%	1000	50,00		
33.	Andhra Pradesh State Non-Resident Indian Investment Corporation Ltd., Hyderabad.	To end of 1993-94	Equity	1,55,830 99%	100	1,55,83		(x) Includes Rs1,00 thousand invested for the Welfare of STs, SCs and BCs for providing special employment.
34.	Andhra Pradesh Handicrafts Development Corporation Ltd., Hyderabad.	To end of 1994-95	Equity	14,603 75.04%	1000	1,46,03	18,79	Dividend for 2004-05.
35.	Hyderabad Chemicals and Fertilizers Ltd., Hyderabad.	To end of 1981-82	(x)	(x)	(x)	11,62		(x) Information awaited from the Government Under Liquidation.
36.	Andhra Pradesh State Electronics Development Corporation Ltd., Hyderabad.	To end of 2004-05	Equity	1,22,35,000	10	12,90,00		Corporation is under Liquidation. Share particulars are awaited.

Sl No.	Name of the Concern	Year/s of Invest- ments	Types of shares pur- chased	No.of Shares and percentage of Govt. investment to the total paid up Capital	Face Value of each share	Amount invested upto end of 2006-07	Amount of dividend declared/ interest received and credited to Govt. during the year	Remarks
(1)	(2)	(3)	(4)	(5)	(6)	(7)	(8)	(9)
	overnment Companies(Con Andhra Pradesh State Minorities Finance Corporation Ltd., Hyderabad.	To end of 2005-06 2006-07	Equity	31,00,000	100	1,24,30,00 14,10,00 1,38,40,00	)	Share particulars for Rs1,07,40,00 thousand are awaited.
38.	Andhra Pradesh Beverages Corporation Ltd., Hyderabad.	To end of 1994-95	Equity	2,550	1000	8,33,96		Share particulars for Rs8,08,46 thousand are awaited.
39.	Andhra Pradesh Technology Services Ltd., Hyderabad.	To end of 2000-01	Ordinary	2,00,000 100%	10	30,07		Share particulars for Rs10,07 thousand are awaited.
40.	Andhra Pradesh Non- Conventional Energy Development Corpora- tion Ltd., Hyderabad.	To end of 1998-99	Equity	3,827 96.09%	500	59,13		Share particulars for Rs40,00 thousand are awaited.
41.	Investments in Hyderabad Light Rail Transit Project, Hyderabad.	To end of 1995-96			<b></b>	7,42,74	·	Share particulars are awaited.
42.	Investments in Allwyn Auto Ltd., Hyderabad.	To end of 1994-95				1,76,90		Share particulars are awaited.
43.	Investments in Allwyn Watch Ltd.,Hyderabad.	To end of 1994-95				15,00		Share particulars are awaited.
44.	Investments in A.P. Water Resources Development Corporation	1997-98 1				50,00		Share particulars are awaited.

Sl No.	Name of the Concern	Year/s of Invest- ments	Types of shares pur- chased	No.of Shares and percentage of Govt. investment to the total	Face Value of each share	Amount invested upto end of 2006-07	Amount of dividend declared/ interest received and credi- ted to Govt.	Remarks
				paid up			during the	
				Capital			year	
<b>(1)</b>	(2)	(3)	(4)	(5)	(6)	(7)	(8)	(9)
πс	overnment Companies(Con	neld )				(In Thousan	nds of Rupees)	
	Investments in A.P. Road Development Corporation	1997-98				1,00,00		Share particulars are awaited.
46.	Investments in Agricultural Business Finance A.P.Ltd.,	1997-98				2,00,00		Share particulars are awaited.
47.	Hyderabad Metropolitan Water Supply & Sewerage Board	To end of 2004-05				4,89,62,64		Share particulars are awaited.
48.	AP Power Finance Corporation					27,00,00		Share particulars are awaited.
49.	Infrastructure Corporation Ltd. of Andhra Pradesh	n 2005-06				5,00,00		Share particulars are awaited.
	TOTAL-GOVERNMENT	COMPAN	IES			36,13,01,98	45,76,72	
<b>/TTT</b>					_			
1.	Azam Jahi Mills Ltd., Hyderabad.	To end of 1976-77	Equity Bonus	27,741 3,690 42%	100 100	36,31	(q)	Share particulars for Rs4,87 thousand are awaited.
2.	Vazir Sultan Tobacco Company Ltd., Hyderabad.	To end of 1978-79	Equity Bonus	33,120 1,43,579 8.83%	10 10	14,31 14,36 28,67		Share particulars for Rs11,00 thousand are awaited.
3.	Hyderabad Construction Company Ltd., Hyderabad.	To end of 1944-45		(	Osmania Si Rs.100/-(In Govt.Currer Rs.85.71)	ndian		Dividend not declared since 1958 as the Comp- any has been
		To end of 1978-79	Equity	360		31 17,45		running on loss.

⁽q) Includes Rs22,33 thousand invested out of Earmarked Funds. Shares were purchased at rates varying from Indian Government Currency from Rs60.50 to Rs85.71(Osmania Sicca Rs100).

⁽r) Includes Rs17,83 thousand invested out of Earmarked Funds.

⁽s) Includes Rs17,38 thousand invested out of Earmarked Funds.

Sl No.	Name of the Concern	Year/s of Invest-	Types of shares	No.of Shares and	Face Value of	Amount invested upto end	Amount of dividend declared/	Remarks
		ments	chased	percentage of Govt. investment to the total paid up	each share	of 2006-07	interest received and credi- ted to Govt. during the	
				Capital			year	
(1)	(2)	(3)	(4)	(5)	(6)	(7)	(8)	(9)
(III)	) Joint Stock Companies-					(In Thousar	nds of Rupees)	
4.	Sirpur Paper Mills Ltd., Sirpur Kagaznagar	To end of 1967-68	Preference Equity	e 2,125 5,14,947	100 10	2,12 82,74 84,86		Share particulars for Rs31.24 thousand awaited.
5.	Andhra Pradesh Paper Mills Ltd., Hyderabad.	To end of 1982-83	Equity Bonus	1,19,788 30,000 26.62%	100 100	1,19,85 30,00 1,49,85		Share particulars for Rs6 thousand are awaited.
6.	Investa Industrial Corporation Limited, Bombay.	1941-42	Preference Equity	te 1,440 1,440	50 100	72 1,44 2,16		
7.	Associated Cement Company Ltd.,	To end of 1967-68	Equity Bonus	15,574 3,807	100	31,35	<b></b>	Shares were Purchased at rates
	Bombay.	1982-83	Bonus	7,037	100	7,04 38,39		varying from Rs105 to 230.
8.	National Ecko Radio and Engineering Company Ltd., Secunderabad.	 Y	Equity	1,535	100	1,54	· (x,*)	(*)Difference of Rs4 is due to division of share amount among the Successor States in the population ratio consequent on reorganisation of States.
9.	Tata Chemicals Ltd., Bombay.	1939-40	Preference	ee 3,744	100	3,74	· (x) .	
10.	Hindustan Development Corporation Ltd., Calcutta.	1944-45	Equity	43,200	10	4,32	. (x) .	

⁽t) Represents the amount met out of Earmarked Funds.

⁽u) Investments figure of Rs1,19,85 thousand did not include Rs7,00 thousand representing the cost of modernising and balancing equipment, the allocation of which is still awaiting Government's decision.

⁽v) Includes Rs1,80 thousand invested out of Earmarked Funds.

⁽w) Includes Rs31,35 thousand invested out of Earmarked Funds.

⁽x) Represents amount invested out of Earmarked Funds.

S1	Name of the	Year/s	Types	No.of	Face	Amount	Amount of	Remarks
No.	Concern	of	of	Shares	Value	invested	dividend	Kemarks
110.	Concern	Invest-	shares	and	of	upto end	declared/	
		ments		percentage	each	of	interest	
		ments	chased	of Govt.	share	2006-07	received	
				nvestment		2000-07	and credi-	
				to the total			ted to Govt.	
			,	paid up			during the	
				Capital			_	
1)	(2)	(3)	(4)	(5)	(6)	(7)	year (8)	(9)
<b>1</b> )	(2)	(5)	(4)	(5)	(0)	` '	ds of Rupees)	(2)
						(In Inousun	as of Rapees)	
Π.	Joint Stock Companies -	(Contd.)						
	Orient Airways Ltd.,	Prior to	Preferenc	e 2,880	100	2,88(x)		Under Liquidation
	Karachi, Pakistan.	1959-60		2.5%				since 1960.
2.	Frontier Sugar Mills	1940-41	Equity	5,760	10	58		
	and Distilleries Ltd.,		Preference	e 576	100	57		
	Mardan, Pakistan.					1,15(x)		
	The Fine Hosiery Mills		Equity	14,000	Osmania	3,00(x)	•••	Information
	Ltd., Hyderabad.			46.7%	Sicca			awaited from
				]	Rs.25/-(Indian			the Government.
				(	Govt.Currency			Under Liquidation
					Rs21.43)			since 1960.
								-
	Bakelite Hylam Ltd.,	To end of			Osmania Sicca	3,33(x)		Due to issue of
	Secunderabad.	1961-62	Bonus		Rs.50/-(Indian	13,33		shares at
					Govt.Currency			enhanced rate of
		1050 50			Rs42.86)	2.15		Rs50 in respect
		1978-79	Bonus	31,663	10	3,17		of 31,663 bonus
			Bonus	31,663	40	12,67		shares.
		1982-83	Bonus	1,51,650	50	75,82		
						1,08,32		
_	Instruction on the Common	T 1 -f	E	4 920	100	5.62		Cama Emita
	Investment in Corpor-	To end of		4,839	100	5,62	•••	Some Equity
	ation of India, Bombay.	1967-68	Bonus	484	1000	10.67		Shares were pur-
			Preferenc		1000	12,67		chased at rates
			Debenture	es 144	1000	1,44		varying from
						19,73(x)		Rs100 to 125.
6	The Taj Glass Works		Equity	1,00,000	Osmania	8,57(x)		Dissolved.
	Ltd., Hyderabad.	••	Equity	23.43%	Sicca	0,57(A)	•••	Dissolved.
	Lia., Hyderabad.				Rs.10/- (Indiat	1		
				1	Govt.Currency			
					Rs8.57)			
					100.57)			
7.	The Sirsilk Ltd.,	To end of	Preferenc	e 62,487	100	62,49		•••
	Sirpur Kagaznagar.	1954-55		, - 9 *		~-, .>		***
	1	1956-57	Equity	1,80,000	10	18,00		
			1 .7	, .,	-	80,49(y)		

⁽x) Represents amount invested out of Earmarked Funds.

⁽y) Includes Rs18,00 thousand invested out of Earmarked Funds.

Sl No.	Name of the Concern	Year/s of	Types of	No.of Shares	Face Value	Amount	Amount of dividend	Remarks
		Invest-	shares	and	of each	upto end of	declared/ interest	
		ments	pur- chased	percentage of Govt.	share	2006-07	received	
				investment	Silaic	2000-07	and credi-	
				to the total			ted to Govt.	
				paid up			during the	
				Capital			year	
(1)	(2)	(3)	(4)	(5)	(6)	(7)	(8)	(9)
						(In Thousar	nds of Rupees)	
III.	Joint Stock Companies -	(Contd.)						
18.	Tata Engineering and	To end of	Preference	e 1,152	100	1,15(A)		(A) Includes Bank
	Locomotive Company	1967-68	Equity	43,059	100	41,83(A)		Commission Charges
	Ltd., Bombay.		_	2,074		1,43		for obtaining
		1978-79	Bonus	6,151	100	6,15		Bank Drafts.
				40%		50,56	(#)(\$) .	
19.	Radio and Electricals	Prior to	Equity	10,800	5	54	·	Dividend not
	Ltd., Madras.	1959-60	1 0	3%				declared
								since 1963-64
20.	Ramaraju Surgical	Prior to	Equity	127	100	13		<b></b>
	Mills Ltd., Rajapalem.	1959-60						
21	Tata Iron and Steel	Prior to	Preference	ce 346	100	53(x)		Share particulars
21.	Company Ltd.,	1943-44	Ticiciciic	2 340	100	33(X)	•••	for Rs18 thousand are
	Bombay.							awaited
22.	Opeta Tea and Rubber	Prior to	Equity	1,728	10	26(x)		Share particulars
	Company Ltd., Bombay.	1959-60						for Rs9 thousand are awaited.
	Bollioay.							
23.	Tata Hydro Electric	To end of	Equity	63	(a)	7(x)		(a) Information awaited
	Power Supply company	1967-68				1		from Government. 58
	Ltd., Bombay.					8	i	shares were purchased at Rs125 each.
								at KS125 each. Further difference of
								Rs50 is due to
								11550 15 440 10

allocation of balance on reorganisation of

States.

^(#) Includes Rs17,96 thousand invested out of Earmarked Funds.

^(\$) Includes Rs1,15 thousand being the investment made in Investa Machinery, Tools and Engineering Company Limited, merged with investment in Tata Engineering and Locomotive Company Limited.

⁽x) Represents amount invested out of Earmarked Funds.

Sl No.	Name of the Concern	Year/s of Invest- ments	chased	No.of Shares and percentage of Govt. investment to the total paid up Capital (5)	(6)	Amount invested upto end of 2006-07	Amount of dividend declared/ interest received and credited to Govt. during the year (8)	Remarks (9)
						(In Thousar	nds of Rupees)	
III.	<b>Joint Stock Companies</b>	- (Contd.)						
24.	Maresheva Kalutara Rubber Company Ltd., Columbo.	(x)	Equity	920	10	21	(#)	(x)Information awaited from the Govt. Reasons for purchase price being higher than the face value are awaited from the Dept.
25.	The Bio-Chemicals and Synthetic Products Ltd., Hyderabad.	To end of 1977-78 1978-79	Redeema cum Preference	ble 400	Osmania Sicca Rs.10/-(Indian Govt.currency Rs.8.57) 1000	4,00	)	
26.	The Debanoir Ltd., Hyderabad.	(x)	Equity		Osmania Sicca Rs.25/-(Indian Govt.Currency Rs.21.43)		··· ··· ···	(x) Information awaited from the Govt. Company under liquidation.
27.	The Deccan Porcelin and Enamel Works Limited, Hyderabad.	To end of 1942-43	Equity	,	Osmania Sicca Rs.50/-(Indian Govt.Currency Rs.42.86)		3(#)	
28	The Hyderabad Asbestos Cement Limited, Hyderabad.	To end of 1966-67 1978-79 1982-83	Equity Bonus Bonus	19,097 1,33,679 38,194 76,388 5.39%	2.50 2.50 10.00 10.00	48 7,16 	<u> </u>	

^(#) Represents the amont invested out of the Earmarked Funds.

Sl No.	Name of the Concern	Year/s of Invest- ments	Types of shares pur- chased	No.of Shares and percentage of Govt. investment to the total paid up	Face Value of each share	Amount invested upto end of 2006-07	Amount of dividend declared/ interest received and credi- ted to Govt. during the	Remarks
(1)	(2)	(3)	(4)	Capital (5)	(6)	(7)	year (8)	(9)
	Joint Stock Companies -		(4)	(3)			nds of Rupees)	
29.	The Hyderabad Tin Products Limited, Secunderabad.	To end of 1974-75 1980-81	Equity Equity	5,000 5,000	10.00 (x) 2.71(x)	21 14 	1	(x) Share particulars are awaited.
30.	The National Machinery Manufacturing Limited, Bombay.	(*)	Equity	144	100	14	··(#)	(*) Information awaited from the Govt. under liquidation.
31.	Mercantile Bank Limited, Hyderabad.	To end of 1947-48	Equity		Osmania sicca Rs.100/-(Indian Govt.currency Rs.85.71)		7(#)	
32.	The Hyderabad Chemicals and Pharmaceuticals Limited, Hyderabad.	1942-43	Equity	(	Osmania sicca Rs.25/-(Indian Govt.currency Rs.21.43)		1(#)	Dividend not declared since March,1964, as the company is run- ning on loss.
33.	Samachar Bharathi, New Delhi.	1981-82	(**)	(**)	(**)	2,00		(**)Information awaited from the Government.
34.	National Radio and Electronics Limited, Bombay.	1984-85	Bonds	1,074	300	3,22		
	Nagarjuna Fertilizers and Chemicals Limited, Hyderabad.	To end of 1994-95		83,16,905 22.08%	10	19,06,00		Share particulars for Rs10,74,31 thousand are awaited

^(#) Represents the amount invested out of the Earmarked Funds.

Sl No.	Name of the Concern	Year/s of Invest- ments	Types of shares pur- chased	No.of Shares and percentage of Govt. investment to the total paid up Capital	Face Value of each share	Amount invested upto end of 2006-07	Amount of dividend declared/ interest received and credi- ted to Govt. during the year	Remarks
<u>(1)</u>	(2)	(3)	(4)	(5)	(6)	(7)	(8)	(9)
ш.	Joint Stock Companies - ( Godavari Fertilizers and Chemicals Ltd. Secunderabad.	To end of 1986-87		82,80,000 26% Companies	10	8,28,00 34,06,70		Government disinvested entire equity holding. Information awaited from Government.
				•				
( <b>IV</b> ) 1.	Co-operative Banks and Credit Co-operatives- Large Size Co-operatives- Co-operative Banks and Co-operative Credit Institutions:-							
i)	Co-operative Central Bank Ltd.,Hyderabad	To end of 2004-05 2005-06	A class	2,55,400	50 to 100	2,19,25,88 (-)2,44 2,19,23,44	(#)	
ii)	Andhra Pradesh State Co-operative Bank Ltd. Hyderabad.	To end of 1965-66	A class	68,000	100	68,00	92	
iii)	Co-operative Agricultural Development Bank Ltd.	To end of 1971-72	A class	9,950	1000	1,10,97		Share particulars for Rs11,47 thousand are awaited.
iv)	Credit Societies and Rural Banks.	To end of 1978-79	Equity			1,03,90		
v)	Finance Development Corporation Ltd., Visakhapatnam.	To end of 1972-73				10,75		
vi)	Andhra Pradesh State Co-operative Rural Irrigation Corpo- ration Ltd., Hyderabad.	To end of 1999-2000	Equity	8,799	1000	1,89,40		Share Particulars for Rs1,01,41 thousand are awaited.

^(*) Information regarding types of shares, no. of shares and face value of each share is awaited from the Director of Co-operation and Registrar of Co-operative Societies, Hyderabad in many cases.

^(#) Reasons for minus figures not intimated by the Institution.

Sl	Name of the	Year/s	Types	No.of	Face	Amount	Amount of	Remarks
No.		of	of	Shares	Value	invested	dividend	
		Invest-	shares	and	of	upto end	declared/	
		ments	pur-	percentage	each	of	interest	
			chased	of Govt.	share	2006-07	received	
				investment			and credi-	
				to the total			ted to Govt.	
				paid up			during the	
				Capital			year	
(1)	(2)	(3)	(4)	(5)	(6)	(7)	(8)	(9)
(TT )	\					(In Thousan	nds of Rupees)	
(IV	)Co-operative Banks and S		Contd.)					
2	Credit Co-operatives- (Co					C4.00		
2.	A.P. Co-operative Central				•••	64,00		•••
	Agricultural Development Bank Ltd. Hyderabad.	1 1984-83						
	Dalik Liu. Hyuerabau.							
3.	Contribution to share	To end of				28,84,94	L	
٥.	Capital for co-operative	2005-06	•••	•••	•••	20,04,74	•	•••
	Credit Institutions	2003 00						
	Crount Institutions	Total - Cro	edit Co-op	eratives		2,53,55,40	6,32	
	Housing Co-operatives-							
4.	Andhra Pradesh State	To end of	•••		•••	1,26,59		•••
	Scheduled Castes and	1995-96						
	Scheduled Tribes Co-ope	-						
	rative Housing Federa-							
	tion Ltd., Hyderabad.							
5	A.D.Co. amanativa	To and of	A alaga		100	50.60		
5.	A.P. Co-operative Housing Societies Fede-	To end of 2001-02	A class	•••	100	59,60		***
	ration Ltd., Hyderabad.	2001-02						
	(APEX Co-op. Society)							
	(AFEA Co-op. Society)							
		Total - Ho	แร่เทฮ Cก-	operatives		1,86,19	)	
		10m1-110	asing Co-	operation			-	
	Labour Co-operatives -							
6.	Labour Co-operatives	To end of				85,35		
	-	2000-01						
		-					-	
		Total-Lab	our Co-op	eratives		85,35		
							-	

Sl	Name of the	Year/s	Types	No.of	Face		Amount of	Remarks
No	Concern	of	of	Shares	Value	invested	dividend	
		Invest-	shares	and	of	upto end	declared/	
		ments	pur-	percentage	each	of	interest	
			chased	of Govt.	share	2006-07	received	
				investment			and credi-	
				to the total			ted to Govt.	
				paid up			during the	
				Capital			year	
(1)	(2)	(3)	(4)	(5)	(6)	(7)	(8)	(9)
(IV	()Co-operative Banks and	Societies-(C	contd.)			(In Thousan	ds of Rupees)	
	Farming Co-operatives -							
7.	Co-operative Farming	To end of						•••
	Societies.	1999-2000				3,75,14		
		Total-Far	ming Co-	operatives		3,75,14	•••	
	Warehousing and Marl	keting Co-o	peratives	-				
8.	Co-operative Market-	To end of	-					Share particulars
	ing and other	2005-06	Ordinary	5,400	1,000	50,14,05		are awaited for
	Societies.	2006-07	,	-,	,	(-)3,00	(#) 50	Rs49,86,43 thousand.
						50,11,05		, ,
9.	Andhra Pradesh State	To end of				8,06		
	Co-operative Market-	1973-74			•••	0,00		
	ing Federation.							
10.	Contribution to Co-	To end of	•••	•••	•••	20,00		•••
	operative Marketing	1973-74						
	Federation for cotton							
	purchase operations.							
11	Andhra Pradesh Fishe-	To end of				1,00		
11.	ries Marketing Co-ope-	1974-75	•••	•••	•••	1,00	•••	•••
	rative Society Ltd.,	1771 73						
	Srikakulam.							
12.	All India Handloom	1955-56	"C" clas	s 15	1000	150	(*)	
	Fabrics Marketing Co-							
	operative Society Ltd.							
13.	Co-operative Societies	1973-74	•••			1,54,25		
	for distribution of					, , -		
	Chemical Fertilizers.							
14.	Share Capital contri-	To end of		•		1,49,15		
- "	bution to A.P. Tobacco	1995-96		•••	•••	-, . , , 13	•••	
	Growers Association	2,,0,,0						
	Total - Warehousing and	Marketing	Co-onersi	ives	•••	53,43,66	50	
	mi circuming and		o operat		•••	22,12,00		

^(*) Includes Rs5 thousand invested out of Earmarked Funds.

^(#) Reasons for rminus figures not intimated by the Institution.

Sl No.	Name of the Concern	Year/s of Invest- ments	Types of shares pur- chased	No.of Shares and percentage of Govt. investment to the total paid up Capital	Face Value of each share	Amount invested upto end of 2006-07	Amount of dividend declared/ interest received and credited to Govt. during the year	Remarks
(1)	(2)	(3)	(4)	(5)	(6)	(7)	(8)	(9)
	Co-operative Banks and S Processing Co-operatives Co-operative proces- sing Societies.		Contd.) 			(In Thousar 2,43,12	nds of Rupees)	
16.	Andhra Pradesh State Federation of Co-opera- tive Rice Mills.	1986-87				85,00		
		Total - Pro	cessing (	Co-operatives		3,28,12	•	
	Dairy Co-operatives-							
17.	Marginal Farmers Agricultural labourers and Milk producers Co-operative Dairy Development Ltd., Visakhapatnam.	To end of 1976-77				20,39		
18.	Nalgonda Co-operative Milk Supply Union.	To end of 1977-78				1,90		
19.	Andhra Pradesh Dairy Development Co-operative Federation Ltd., Hyderabad.	To end of 2003-04 2006-07		10,97,516 18,000	100 1,000	49,73,37 1,35,00 51,08,37		Includes Rs57.50 lakh relating to Feeder Balancing Dairy at Sangam and Share Capital Advance for Rs9,23,05 thousand for which no shares are required to be issued. Share particulars for Rs28,50,31 thousand are awaited.
		Total - Dai	iry Co-op	eratives		51,30,66	•••	

SI No	Name of the . Concern	Year/s of Invest- ments	Types of shares pur- chased	No.of Shares and percentage of Govt. investment to the total paid up Capital	Face Value of each share	Amount invested upto end of 2006-07	Amount of dividend declared/ interest received and credi- ted to Govt. during the year	Remarks
(1)	(2)	(3)	(4)	(5)	(6)	(7)	(8)	(9)
	Co-operative Banks and Fishermens' Co-operative Share Capital Contri- bution to Fishermen Co-operative Societies.		ontd.) 			8,12,15	nds of Rupees) 	
		Total - Fisl	hermens'	Co-operatives	s	8,12,15	•••	
	Co-operative Sugar Mi	lls -					-	
21.	Co-operative Sugar Factories.	To end of 2003-04				1,51,16,04		
		Total - Co	-operativ	e Sugar Mills		1,51,16,04	•••	
22.	Co-operative Spinning Co-operative Spinning and Weaving Mills.	<b>Mills -</b> To end of 1999-2000		8,663	1,100	60,19,43		Share particulars of Rs59,24,14 thousand are awaited
		Total-Co-o	perative	Spinning Mill	s	60,19,43	•••	
	Industrial Co-operatives	-						
23.	Weavers Co-operative Societies affected by Cyclones.	To end of 1977-78				80,00		
24.	Federation of - Industrial Co-operatives Ltd.	To end of 1975-76	Equity	]	Osmania Sicc Rs.500/-(Indi Govt. currence s.428.57)	an		Running on Loss

Sl No.		Year/s of Invest- ments	Types of shares pur- chased	No.of Shares and percentage of Govt. investment to the total paid up Capital	Face Value of each share	Amount invested upto end of 2006-07	Amount of dividend declared/ interest received and credited to Govt. during the year	Remarks
(IV)	(2) Co-operative Banks and	(3) Societies-(C	(4) Contd.)	(5)	(6)	(T) (In Thousan	(8) ads of Rupees)	(9)
25.	Industrial Co-operatives Hyderabad Handloom Weavers Central Co- operative Association	- ( <b>Contd.</b> ) To end of 1968-69	Equity	941	1,000	9,41		
26	Andhra Pradesh State Handloom Weavers Co-operative Societies Ltd., Vijayawada.	To end of 1969-70	A class			16,59	43	
27.	Andhra Pradesh State Handloom Weavers Co-operative Societies Ltd., Hyderabad.	To end of 1990-91	A class	63,000	100	6,53,93		Share particulars of Rs5,90,93 thousand are awaited.
28.	Primary Weavers Cooperative Societies.	To end of 1999-2000				7,83,06	17	
29.	Investments in A.P. State Federation of Govt. Manufacturers Societies.	To end of 1991-92				8,00		
30.	Federation of Seri- culturists and Silk Weavers Co-operative Societies.	To end of 2005-06 2006-07	Ordinary	5,000	100	1,91,31 4,95 1,96,26		Share particulars for Rs1,91,26 thousand are awaited.
31.	Puttur Educated Un- employed Warping and Sizing Co-operative Societies Ltd,.Puttur.	1978-79				75	<b></b>	
32.	Industrial Co-operatives for Weaker Sections.	To end of 1988-89				15,93		

Sl No.	Name of the Concern	Year/s of Invest- ments	Types of shares pur- chased	No.of Shares and percentage of Govt. investment to the total paid up Capital	Face Value of each share	Amount invested upto end of 2006-07	Amount of dividend declared/ interest received and credited to Govt. during the year	Remarks
(1)	(2)	(3)	(4)	(5)	(6)	(7)	(8)	(9)
	Co-operative Banks and Industrial Co-operatives Investments in Primary Agricultural Co-operative Societies					(In Thousan	nds of Rupees) 	
34.	Primary Wool and Silk Weavers Co-operative Societies.	To end of 1996-97				73,96		
35.	Investments in Power- loom Co-operative Societies.	To end of 1993-94				5,00		
36.	Andhra Pradesh Textile Processing Co-operative Society Ltd., Hyderabad.	To end of 1985-86				97,90		
37.	Andhra Pradesh State Wool Industrial Co- operative Society Ltd., Hyderabad.	To end of 1987-88				79,45		
38.	"APEX" Weavers Co-operative Societies	To end of 1985-86		•••		4,26,09		
39.	Wool Apex-Society.	To end of 1961-62	Equity	28	1,000	28		
40.	Share Capital Contribution for the establishment of Heat Setting Plants.	To end of 1980-81	A Class	60,000	100	60,00		
41.	Andhra Pradesh Tex- tile Complex, Co-ope- rative Societies Ltd., Hyderabad.	To end of 1989-90				50,25		

Sl No.	Name of the Concern	Year/s of	Types of	No.of Shares	Face Value	Amount	Amount of dividend	Remarks
		Invest-	shares	and	of each	upto end of	declared/ interest	
		ments	pur- chased	percentage of Govt.	share	2006-07	received	
			chasea	investment	Share	2000 07	and credi-	
				to the total			ted to Govt.	
				paid up			during the	
				Capital			year	
<b>(1)</b>	(2)	(3)	(4)	(5)	(6)	(7)	(8)	(9)
<b>(IV</b> )	Co-operative Banks and S Industrial Co-operative					(In Thousar	nds of Rupees)	
42.	Share Capital Contribution to Industrial Co-operatives.	To end of 2001-02				86,86		
43.	Andhra Pradesh Zari Thread Manufacturing Society, Nellore.	1983-84				4,00		
44.	Coir Co-operative Societies.	To end of 1999-2000			•••	16,10	5	
		Total - Ind	ustrial C	o-operatives	-	27,71,20	60	
	Consumer Co-operative	es-						
45.	Consumer Co-operatives.	To end of 2005-06				7,26,52		Share particulars are awaited.
		Total - Con	nsumer (	Co-operatives	-	7,26,52		
	Other Co-operatives-				_		_	
46.	Repatriates Co-operative Finance and Development Bank Ltd., Chennai.	To end of 1975-76	Equity			14,00	3,49	
47.	Co-operative Printing Press.	To end of 1972-73				2,88		
48.	Lift Irrigation Co- operative Societies.	To end of 1971-72				3,42		

Sl No.	Name of the Concern	Year/s of Invest- ments	Types of shares pur- chased	No.of Shares and percentage of Govt. investment to the total paid up Capital	Face Value of each share	invested di upto end de of in 2006-07 re an ted	nount of ividend eclared/nterest eceived d credito Govt. ring the year	Remarks
(1)	(2)	(3)	(4)	(5)	(6)	<b>(7</b> )	(8)	(9)
	Octo-operative Banks and Other Co-operatives-(Co					(In Thousands of 1,52,95	of Rupees) 	
50.	Andhra Pradesh Women Co-operative Finance Corporation Ltd., Hyderabad.	To end of 1998-99	A class			19,40,81		
51.	Employment Production Oriented Co-operatives.	To end of 1987-88				1,80,29(x)		(x)Includes investment of Rs1,34,65 thousand for Welfare of SCs, STs and BC for providing special employment.
52.	Transport Co-operatives.	To end of 1992-93				98,28		
53.	Co-operative Societies for weaker sections.	To end of 2003-04				1,95,84		
54.	Hyderabad State Co-operative Bank Ltd., Hyderabad.	1957-58	Equity	5,000	100	5,00(#)		
55.	A.P. Scheduled Castes Co-operative Finance Corporation Ltd., Hyderabad.	To end of 2005-06 2006-07	B class	55,12,590 51%	100	2,23,39,00 (x) 8,25,00(\$) 2,31,64,00		(x)Includes investment of Rs18,00 thousand for welfare of SCs for for providing special employment.Share particulars for Rs1,76,51,41 thousand are awaited.

^(#) Represents the amount invested out of Earmarked Funds.

^(\$) Excludes Rs(-)9 thousand for which details are awaited.

Sl	Name of the	Year/s	Types	No.of	Face	Amount	Amount of	Remarks
No.	Concern	of	of	Shares	Value	invested	dividend	
		Invest-	shares	and	of	upto end	declared/	
		ments	pur-	percentage	each	of	interest	
			chased	of Govt.	share	2006-07	received	
				investment			and credi-	
				to the total			ted to Govt.	
				paid up			during the	
				Capital			year	
(1)	(2)	(3)	(4)	(5)	(6)	(7)	(8)	(9)
						(In Thousan	nds of Rupees)	

#### (IV) Co-operative Banks and Societies- (Contd.) Other Co-operatives-(Contd.)

	other co operatives (con	(Lace)					
56.	Investments for assistance to Integrated Co-operative Development Project.	To end of 2005-06 2006-07				41,39,48 14,47,59 55,87,07	 Share particulars for Rs55,87,07 thousand are awaited.
57.	Andhra Pradesh Girijan Co-operative Corporation Ltd., Visakhapatnam.	To end of 1998-99	A class	2,44,683 95%	100	3,56,93	 Share particulars for Rs1,12,25 thousand are awaited.
58.	Andhra Pradesh State Scheduled Tribes Co-operative Finance Corpn. Ltd., Hyderabad.	To end of 1987-88	B class	10,000	100	27,50(x)	 (x) Includes investment of Rs2,00 thousand for the welfare of STs for providing special employment. Share particulars for Rs17,50 thousand are awaited.
59.	Grameena Banks.	To end of 2002-03	Equity	33,750	100	26,95,70	 Share particulars for Rs26,61,95 thousand are awaited.
60.	Andhra Pradesh Vikalangula Co-operative Finance Corporation Ltd., Hyderabad.	To end of 2005-06 2006-07				6,83,22 34,00 7,17,22	 Share particulars for Rs7,17,22 thousand are awaited.

		SO	CIETIES	ETC. TO TE	HE END O	OF 2006-2007		
S1	Name of the	Year/s	Types	No.of	Face	Amount	Amount of	Remarks
No.	Concern	of	of	Shares	Value	invested	dividend	
		Invest-	shares	and	of	upto end	declared/	
		ments	pur-	percentage	each	of	interest	
			chased	of Govt.	share	2006-07	received	
				investment			and credi-	
				to the total			ted to Govt.	
				paid up			during the	
				Capital			year	
(1)	(2)	(3)	(4)	(5)	(6)	(7)	(8)	(9)
						(In Thousan	nds of Rupees)	
	Co-operative Banks and Other Co-operatives-(Co	•	Contd.)					
	Andhra Pradesh Backward Classes	To end of 2005-06	A class	1,27,19,009	100	1,24,40,58	S(x)	(x) Includes investments of
C	Co-operative Finance Corporation Ltd., Hyderabad.	2006-07	A class			3,64,00 1,28,04,58	_	Rs3,00 thousand for the welfare of BCs for providing special employment.

	Co-operative Finance Corporation Ltd., Hyderabad.	2006-07	A class			3,64,00 1,28,04,58	Rs3,00 thousand for the welfare of BCs for providing special employment. Share particulars for Rs8,13,35 thousand are awaited.
62.	Andhra Pradesh Wash- ermens' Co-operative Societies Federation Ltd., Hyderabad.	To end of 2005-06 2006-07		10,000	100	6,98,73 25,00 7,23,73	 Share particulars for Rs7,13,73 thousand are awaited.
63.	Scheduled Caste Members in other weaker sections Co-operatives.	To end of 1984-85				65,00	 
64.	Other Co-operative Societies.	To end of 2004-05				5,80,42 (x)	 (x) Share Capital contribution given for primary Co-op. Marketing Societies, Co-op. Industrial Societies, Taxi Drivers Co-operatives etc.
65.	Share Capital Contribution to Rural Electri-	To end of 2001-02				1,76,38	 

cal Co-operative Societies.

Sl No.	Name of the Concern	Year/s of Invest- ments	Types of shares pur- chased	No.of Shares and percentage of Govt. investment to the total paid up Capital	Face Value of each share	Amount invested upto end of 2006-07	Amount of dividend declared/ interest received and credi- ted to Govt. during the year	Remarks
(1)	(2)	(3)	(4)	(5)	(6)	(7)	(8)	(9)
	Co-operative Banks and S Other Co-operatives-(Cor Investments in Horti- culture Development Agency.					(In Thousar	nds of Rupees) 	
67.	Fruits/Vegetables Growers Co-operative Society.	To end of 1990-91				7,53		
68.	Share Capital contribution to Sahakara Vignana Samithi.	To end of 2002-03		 73.45%		49,20		
69.	Share Capital Contribution to Andhra Pradesh Nayee Brahmins Co-operative Societies Federation Limited, Hyderabad.	To end of 2005-06 2006-07				3,14,50 25,00 3,39,50		Share particulars for Rs3,39,50 are awaited.
70.	Investments in Andhra Pradesh Toddy Tappers Co-operative Finance Corporation Ltd.	To end of 1998-99		6000	1000	3,10,00		Share particulars for Rs2,50,00 thousand are awaited.
		Total - Oth	ner Co-op	eratives		5,02,98,97	3,49	
	Tribal Area-Sub Plan-							
71.	Scheduled Tribes Farming Co-operative Societies.	To end of 1998-99				1,34,17		
72.	Scheduled Tribes in Labour contract and Forest Co-operative Societies.	To end of 1998-99				74,80		

	(2) perative Banks and s lArea - Sub Plan- (C		of shares pur- chased	Shares and percentage of Govt. investment to the total paid up Capital (5)	Value of each share		dividend declared/ interest received and credi- ted to Govt. during the year	
(IV) Co-o _l	perative Banks and	(3)	pur- chased	percentage of Govt. investment to the total paid up Capital	each share	of 2006-07	interest received and credi- ted to Govt. during the year	
(IV) Co-o _l	perative Banks and	(3) Societies- (C	chased	of Govt. investment to the total paid up Capital	share	2006-07	received and credi- ted to Govt. during the year	
(IV) Co-o _l	perative Banks and	Societies- (C		investment to the total paid up Capital			and credi- ted to Govt. during the year	
(IV) Co-o _l	perative Banks and	Societies- (C	(4)	to the total paid up Capital	(6)		ted to Govt. during the year	
(IV) Co-o _l	perative Banks and	Societies- (C	(4)	paid up Capital	(6)		during the year	
IV) Co-o _l	perative Banks and	Societies- (C	(4)	Capital	(6)		year	
(IV) Co-o _l	perative Banks and	Societies- (C	(4)		(6)		•	
(IV) Co-o _l	perative Banks and	Societies- (C	(4)	(5)			(0)	(0)
					(0)	(7)	(8)	(9)
			oneld)			(In Thousan	ds of Rupees)	
		Concld.)	onciu.)					
73 Sched	luled Tribes in	To end of				42,11		
	weaker sections.	1994-95	•••	•••	•••	12,11		
	n Co-operative	To end of				7,00		
	e Development oration.	1985-86						
75. State	contribution to	To end of	Ordinary	60,000	10	16,15,21		
	perative Credit ations.	1997-98						
Total	- Tribal Area - Sub l	Plan				18,73,29	•••	
Total	Total - Other Co-operatives and Tribal Area Sub Plan					5,21,72,26	3,49	
Total	- IV Co-operative B	Sanks and S	ocieties			11,44,22,18	10,91	
GRA	ND TOTAL					57,76,17,02	47,39,91	

Sl.No	Nature of concerns	<b>Total investments</b>	Total dividends	Remarks
		(In	Thousands of Rupees)	
i)	Statutory Corporations	9,84,86,16	1,52,28	
ii)	Government Companies	36,13,01,98	45,76,72	
iii)	Joint Stock Companies	34,06,70		
iv)	Co-op. Banks and Societies	11,44,22,18	10,91	
	Grand Total	57,76,17,02(\$)	47,40,13(K)	
	'CONSOLIDATED FUND'	57,70,08,61		
	Investments of Government in Statutory C Co-operative Societies etc. from	•	•	
	'EARMARKED FUNDS'	6,08,41		
			<u> </u>	
	TOTAL	57,76,17,02		
<b>(K)</b>	Comprises:- (i) Dividends on Investments credited to MH 0050-Dividends and Profits and included in the preceding details.	47,39,91		
	(ii)Dividends received and credited to MH 0050-Dividends and Profits but excluded in the preceding details for			
	want of details.	22		
	TOTAL	47,40,13		

**Note:** Further details of investments of Rs1,13 thousand made by the Government as follows have not been included in the statement for want of full details, such as name of the concerns, types of shares etc.

		(In Thousands of Rupees)
Upto	1962-63	58
	1963-64	23
	1964-65	31
	1965-66	1
	TOTAL	1,13

# S T A T E M E N T NO. 15 - STATEMENT SHOWING CAPITAL AND OTHER EXPENDITURE (OTHER THAN ON REVENUE ACCOUNT) TO END OF 2006-07 AND THE PRINCIPAL SOURCES FROM WHICH THE FUNDS WERE PROVIDED FOR THAT EXPENDITURE

Heads	On 1st April 2006	During the year 2006-07	On 31st March 2007
(1)	(2)	(3)	(4)

(in crores of rupees)

#### Capital and Other Expenditure-

#### Capital Expenditure-

Public Works	4,51.97	24.69	4,76.66
Other General Services	8,32.17	3,19.53	11,51.70
Education, Sports, Art & Culture	2,27.19	77.88	3,05.07
Health and Family Welfare	3,07.15	6.77	3,13.92
Water Supply, Sanitation, Housing			
and Urban Development	22,07.82	3.00	22,10.82
Information and Broadcasting	6.47		6.47
Welfare of Scheduled Castes, Scheduled			
Tribes and Other Backward Classes	12,10.52	75.51	12,86.03
Social Welfare and Nutrition	2,27.59	0.49	2,28.08
Other Social Services	1,52.51	0.17	1,52.68
Agriculture and Allied Activities	6,04.29	18.10	6,22.39
Rural Development	18,52.77		18,52.77
Irrigation and Flood Control	2,45,52.45	82,17.70	3,27,70.15
Energy	30,53.63	16.00	30,69.63
Industry and Minerals	18,33.98	33.22	18,67.20
Transport	64,16.92	8,89.97(A,B)	73,06.89
General Economic Services	4,22.90	2,21.24	6,44.14
Total - Capital Expenditure	4,43,60.33	99,04.27	5,42,64.60

⁽A) Excludes Rs0.01 crore met out of an advance from the Contingency Fund during the year 2005-06 and recouped to the Fund during the year 2006-07.

⁽B) Includes Rs0.28 crore being the advance met out from the Contingency Fund during the year 2006-07 and remained unrecouped till the close of the year.

S T A T E M E N T NO. 15 - STATEMENT SHOWING CAPITAL AND OTHER EXPENDITURE (OTHER THAN ON REVENUE ACCOUNT) TO END OF 2006-07 AND THE PRINCIPAL SOURCES FROM WHICH THE FUNDS WERE PROVIDED FOR THAT EXPENDITURE

Heads	On 1st April 2006	During the year 2006-07	On 31st March 2007
(1)	(2)	(3)	(4)
		(in crores of rupees	)
Loans and Advances -			
Miscellaneous General Services	3.82	(-)2.66	1.16
Education, Sports, Art & Culture	2,05.09	(*)	2,05.09
Health and Family Welfare	2,55.80	62.44	3,18.24
Water Supply, Sanitation, Housing			
and Urban Development	31,19.01	2,57.93	33,76.94
Information and Broadcasting	5.80		5.80
Welfare of Scheduled Castes, Scheduled			
Tribes and other Backward classes	8,26.24	13.10	8,39.34
Social Welfare and Nutrition	82.68	0.10	82.78
Other Social Services	1.27	(#)	1.27
Agriculture and Allied Activities	7,46.74	18.47	7,65.21
Rural Development	0.03	•••	0.03
Irrigation and Flood Control	1,63.35		1,63.35
Energy	36,99.67	16.38	37,16.05
Industry and Minerals	6,84.24	24.72	7,08.96
Transport	1,95.93	39.96	2,35.89
Other Scientific Research	0.24		0.24
General Economic Services	22.49	(-)0.01	22.48
Loans to Government Servants etc.	2,00.33	4.92	2,05.25
Miscellaneous Loans	0.06		0.06
<b>Total - Loans and Advances</b>	1,02,12.79	4,35.35	1,06,48.14
Transfer to Contingency Fund	49.60		49.60
Total - Capital and other Expenditure	5,46,22.72	1,03,39.62	6,49,62.34

^(*) Rs(-)2 thousand only. (#) Rs(-)6 thousand only.

#### S T A T E M E N T NO. 15 - STATEMENT SHOWING CAPITAL AND OTHER EXPENDITURE (OTHER THAN ON REVENUE ACCOUNT) TO END OF 2006-07 AND THE PRINCIPAL SOURCES FROM WHICH THE FUNDS WERE PROVIDED FOR THAT EXPENDITURE

Heads	On 1st April 2006	During the year 2006-07	On 31st March 2007
(1)	(2)	(3)	(4)
		(in crores of rupees)	)
Deduct -			
i. Contribution from Contingency Fund	0.01	0.27	0.28
ii. Contribution from Miscellaneous			
Capital Receipts	0.35	18,89.32(*)	18,89.67
iii. Contribution from Development Funds, Reserve Funds etc.			
Reserve I unus etc.		•••	•••
Net-Capital and other Expenditure	5,46,22.36	84,50.03	6,30,72.39
PRINCIPAL SOURCES OF FUNDS -  Revenue Surplus - Debt - Internal Debt of the State Government Loans and Advances from the Central Government Small Savings, Provident Funds, etc.	2,89,13.70 1,60,44.75 2,54,49.07	11,73.12 (-)8,75.62(Y) 47,16.38	3,00,86.82 1,51,69.13 3,01,65.45
Total - Debt	7,04,07.52	50,13.88	7,54,21.40
Other Receipts -			
Contingency Fund	49.12	0.52	49.64
Reserve Funds	19,24.73	3,72.19	22,96.92
Net Balances under Deposits	86,39.46	20,40.13	1,06,79.59
Civil Advances	(-)14.40	1.21	(-)13.19
Suspense less Cash Balance	2.21.70	( ) 2 52 25	60.25
Investment Account	3,21.70	(-)2,52.35	69.35
Remittances	8,97.96	(-)33.81	8,64.15
<b>Total - Other Receipts</b>	1,18,18.57	21,27.89	1,39,46.46

Represents sale proceeds of Land and Property, incorrectly classified under Capital Receipts instead of under Revenue Receipts. Also refer Para 6 of "Introductory" at Page 4. Please refer footnote(b) at Page 242 of Statement No.17. (*)

⁽Y)

# S T A T E M E N T NO. 15 - STATEMENT SHOWING CAPITAL AND OTHER EXPENDITURE (OTHER THAN ON REVENUE ACCOUNT) TO END OF 2006-07 AND THE PRINCIPAL SOURCES FROM WHICH THE FUNDS WERE PROVIDED FOR THAT EXPENDITURE

Heads	On 1st April 2006	During the year 2006-07	On 31st March 2007	
(1)	(2)	(3)	(4)	
		(in crores of rupee	es)	
Deduct - i. Cash Balance	(-)88.90	(-)1,91.94	(-)2,80.84	
ii. Investments	34,94.15	16,90.75	51,84.90	
Total	7,88,20.84	56,42.96	8,44,63.80	
<b>Deduct</b> : Revenue Deficit/(Add: Rev	enue Surplus)	28,07.07		
Add: Amount closed to Government Account		(*)		
Net provision of funds		84,50.03		


The difference between the net capital and other expenditure to end of 2006-07 and the total of the principal sources of funds to end of 2006-07 is explained below.

Progressive Net Capital and Other Expenditure	6,30,72.39
Progressive Principal Sources of funds	8,44,63.80
Difference	(-)2,13,91.41

The difference of rupees (-)2,13,91.41 crore is explained below:

Cumulative effect of proforma corrections		
etc., as per the Finance Accounts 1973-74	18.41	
Net Revenue Surplus/Deficit from 1975-76 to 2006-07	(-)2,14,18.15	
Amount closed to Government Account from 1976-77 to 2006-07	14.67	
Amount excluded from the opening balances of 1976-77 to 2006-07	(-)13.73	
Proforma corrections added to the opening		
balances under Loans and Advances to end of 2006-07	27.40	
Proforma corrections to opening balances		
under Capital Expenditure to end of 2006-07	(-)19.59	
Net Result of allocation of balances effected to end of 2006-07		
under the provisions of State Reorganisation Act,1956	(-)0.42	
Total	(-)2,13,91.41	

^(*) Rs27 thousand only.



#### STATEMENT NO.16 - DETAILED STATEMENT OF RECEIPTS, DISBURSEMENTS AND BALANCES UNDER HEADS OF ACCOUNT RELATING TO DEBT, CONTINGENCY FUND AND PUBLIC ACCOUNTS

Head	of Account	(	Opening Balance	Receipts	Disbursements		<b>Closing Balance</b>
	(1)		(2)	(3)	(4)		(5)
	PART - I CONSOLIDATED I	TIND	1	(In Thousa	nds of Rupees)		
	TAKI-TCONSOLIDATED I	CIND					
Recei	pt Heads(Revenue Account)			4,42,45,47,40(A,X			
	pt Heads(Capital Account)		•••	18,89,32,13(A,*)	(A,Z)		
Expe	nditure Heads(Revenue Account)				4,14,38,39,83		
Expe	nditure Heads(Capital Account)				99,03,99,61	(A)	
E.	Public Debt - (@)						
6003	Internal Debt of the						
	State Government	CR	2,89,13,69,74	42,35,64,70	30,62,52,57	CR	3,00,86,81,87
6004	Loans and Advances from		, , , ,	, , ,			, , , ,
	the Central Government	CR	1,60,44,75,22	3,14,57,01	(Y) 11,90,19,05	CR	1,51,69,13,18
	Total, E. Public Debt	CR	4,49,58,44,96	45,50,21,71	42,52,71,62	CR	4,52,55,95,05
F.	Loans and Advances - (**)						
6075	Loans for Miscellaneous						
	General Services	DR	3,81,35	2,65,53		DR	1,15,82
6202	Loans for Education, Sports,						
	Art and Culture	DR	2,05,08,82	2		DR	2,05,08,80
6210	Loans for Medical and						
	Public Health	DR	2,13,03,29		62,43,91	DR	2,75,47,20
6211	Loans for Family Welfare	DR	42,76,97			DR	42,76,97
6215	Loans for Water Supply and						
	Sanitation	DR	3,05,39,18		25,00,00	DR	3,30,39,18
6216	Loans for Housing	DR	27,39,35,51	3,15,67,11	5,47,47,20	DR	29,71,15,60
6217	Loans for Urban Development	DR	74,26,84	4,82	1,17,53	DR	75,,39,55
6220	Loans for Information and						
	Publicity	DR	5,80,40			DR	5,80,40
6225	Loans for Welfare of Scheduled	ł					
	Castes, Scheduled Tribes and						
	other Backward Classes	DR	8,26,24,27		13,10,00	DR	8,39,34,27
6235	Loans for Social Security						
	and Welfare	DR	55,46,92	13	10,00	DR	55,56,79
6245	Loans for Relief on Account						
	of Natural Calamities	DR	27,20,70			DR	27,20,70
6250	Loans for Other Social						
	Services	DR	1,26,39	6		DR	1,26,33
6401	Loans for Crop Husbandry	DR	3,18,62,55	83,41		DR	3,17,79,14
6402	Loans for Soil and Water						
	Conservation	DR	2,14,33	21,09		DR	1,93,24

⁽A) These transactions are closed to "Government Account".

⁽X) Please refer footnote(\$) at Page 74 of Statement No.11.

^(*) Represents sale proceeds of Land and Property, incorrectly classified under Capital Receipts instead of under Revenue Receipts. Also refer Para 6 of "Introductory" at Page 4.

⁽Z) Please refer footnote(*) at Page 99 of Statement No.12.

^(@) For detailed account please see Statement No.17.

⁽Y) Please refer footnote(b) at Page 242 of Statement No.17.

^(**) For detailed account please see Statement No.18.

STATEMENT NO.16 - DETAILED STATEMENT OF RECEIPTS, DISBURSEMENTS AND BALANCES UNDER HEADS OF ACCOUNT RELATING TO DEBT, CONTINGENCY FUND AND PUBLIC ACCOUNTS

Head	of Account	(	<b>Opening Balance</b>	Receipts	Disbursements	C	losing Balance
	(1)		(2)	(3)	(4)		(5)
				(In Thou	sands of Rupees)		
	PART-I CONSOLIDATED F	UND -	(Contd.)				
F.	Loans and Advances - (Contd						
6403	Loans for Animal Husbandry	DR	3,84,75	1	•••	DR	3,84,74
6404	Loans for Dairy Development	DR	25,91,02		7,97,49	DR	33,88,51
6405	Loans for Fisheries	DR	25,82,64	27,07		DR	25,55,57
6406	Loans for Forestry and						
	Wild Life	DR	21,86			DR	21,86
6407	Loans for Plantations	DR	6,37			DR	6,37
6408	Loans for Food Storage and						
	Warehousing	DR	11,05,38	1,35		DR	11,04,03
6425	Loans for Co-operation	DR	2,80,51,25	1,20,28	33,14,93	DR	3,12,45,90
6435	Loans for Other Agricultural						
	Programmes	DR	78,53,86	44,30,66	24,18,45	DR	58,41,65
6515	Loans for Other Rural						
	Development Programmes	DR	3,05			DR	3,05
6701	Loans for Major and Medium						
	Irrigation	DR	21,14,37			DR	21,14,37
6702	Loans for Minor Irrigation	DR	1,41,59,77			DR	1,41,59,77
6705	Loans for Command Area						
	Development	DR	61,31			DR	61,31
6801	Loans for Power Projects	DR	36,99,67,35	3,12,86	19,50,57	DR	37,16,05,06
6851	Loans for Village and Small						
	Industries	DR	27,84,79	1,00	41,17,00	DR	69,00,79
6853	Loans for Non-Ferrous Mining						
	and Metallurgical Industries	DR	2			DR	2
6855	Loans for Fertiliser Industries	DR	5,40,05			DR	5,40,05
6858	Loans for Engineering						
	Industries	DR	1,46,33,78		50,00	DR	1,46,83,78
6859	Loans for Telecommunication						
	and Electronic Industries	DR	2,50			DR	2,50
6860	Loans for Consumer Industries	DR	2,17,21,30	4,05	10,25,00	DR	2,27,42,25
6875	Loans for Other Industries	DR	2,52,74,87	33,76,01	7,02,51	DR	2,26,01,37
6885	Other Loans for Industries and						
	Minerals	DR	34,66,67	40,87		DR	34,25,80
7052	Loans for Shipping	DR	31,84			DR	31,84
	Loans for Civil Aviation	DR	89,58,11	•••	17,69,41	DR	1,07,27,52
	Loans for Road Transport	DR	1,06,03,17		22,26,72	DR	1,28,29,89
	Loans for Other Scientific						
	Research	DR	23,41			DR	23,41
7465	Loans for General Financial						
	and Trading Institutions	DR	35,09			DR	35,09

STATEMENT NO.16 - DETAILED STATEMENT OF RECEIPTS, DISBURSEMENTS AND BALANCES UNDER HEADS OF ACCOUNT RELATING TO DEBT, CONTINGENCY FUND AND PUBLIC ACCOUNTS

Head	of Account	(	Opening Balance	Receipts	Disbursements	(	Closing Balance
	(1)		(2)	(3)	(4)		(5)
	PART-I CONSOLIDATED Loans and Advances - (Conc Loans for Other General		(Contd.)	(In Thousa	nds of Rupees)		
1413	Economic Services	DR	22,14,15	72		DR	22,13,43
7610	Loans to Government	DK	22,14,13	12	•••	DK	22,13,43
7010	Servants etc.	DR	2,00,33,26	68,76,66	73,68,76	DR	2,05,25,36
7615	Miscellaneous Loans	DR	6,32			DR	6,32
Total,	F. Loans and Advances	DR	1,02,12,79,83	4,71,33,71	9,06,69,48	DR	1,06,48,15,60
Total,	CONSOLIDATED FUND	CR	3,47,45,65,13	50,21,55,42 4,61,34,79,53(A)	51,59,41,10 5,13,42,39,44(A	CR	3,46,07,79,45
	Part II - CONTINGENCY	Y FUND	_				
8000	Contingency Fund -						
	Appropriation from the						
	Consolidated Fund	CR	50,00,00			CR	50,00,00
2039	State Excise	DR	6,02	6,02			
2055	Police	DR	13,23	11,69	1,20	DR	2,74
2202	General Education	DR	49	49			
2220	Information & Publicity	DR			1.71	DR	1.71
2225	Welfare of SCs, STs and Othe	r					
	Backward Classes	DR	62,58	62,58			
2515	Other Rural Development						
	Programmes	DR	•••		3,20	DR	3,20
2852	Industries	DR	17	17			
2875	Other Industries	DR	3,73	3,73			
3054	Roads and Bridges	DR	36	(-)1,23	(-)1,59		
5054	Capital Outlay on Roads and						
	Bridges	DR	1,10	1,10	28,08	DR	28,08
Total,	8000 Contingency Fund	CR	49,12,32	84,55	32,60	CR	49,64,27

⁽A) These transactions are closed to "Government Account".

.

#### STATEMENT NO.16 - DETAILED STATEMENT OF RECEIPTS, DISBURSEMENTS AND BALANCES UNDER HEADS OF ACCOUNT RELATING TO DEBT, CONTINGENCY FUND AND PUBLIC ACCOUNTS

Head of Account		Opening Balance	Receipts	Disbursements	Closing Balance		
(1)		(2)	(3)	(4)		(5)	
PART III - PUBLIC ACCOUT.  Small Savings, Provident Funds etc. (@) -  (a) National Small Savings Fund			(In Thous	sands of Rupees)			
8007 Investments of National Small Savings Fund	CR	2,00,14,78,42 (#)	41,43,77,00	1,46,41,05	CR	2,40,12,14,37	
Total, (a) Small Savings	CR	2,00,14,78,42 (#)	41,43,77,00	1,46,41,05	CR	2,40,12,14,37	
(b) State Provident Funds - 8009 State Provident Funds	CR	39,41,22,42	14,41,38,33	9,17,66,63	CR	44,64,94,12	
Total, (b) Provident Funds CR		39,41,22,42	14,41,38,33	9,17,66,63	CR	44,64,94,12	
(c) Other Accounts -							
8011 Insurance and Pension Funds	CR	14,93,06,25 (\$)	3,49,04,90	1,53,74,56	CR	16,88,36,59 (	
Total, (c) Other Accounts	CR	14,93,06,25 (\$)	3,49,04,90	1,53,74,56	CR	16,88,36,59	
Total, I. Small Savings, Provident Funds etc.	CR	2,54,49,07,09	59,34,20,23	12,17,82,24	CR	3,01,65,45,08	
<ul> <li>J. Reserve Funds-</li> <li>(a) Reserve Funds bearing Inter</li> <li>8115 Depreciation/Renewal Reserve Funds -</li> <li>103 Depreciation Reserve Funds-Government commercial</li> </ul>							
departments and undertakings	CR	19,15,75			CR	19,15,75	
Total, 8115 Depreciation/Renewal Reserve Funds	CR	19,15,75			CR	19,15,75	
8121 General and Other Reserve Fu 115 Natural Calamities Unspent							
Marginal Money Fund 117 Employees Welfare Fund (AP)	CR CR	(-)51 (y) 16,97,68	 1,43,92	3	CR CR	(-)51(y 18,41,57	
Total, 8121 General and Other Reserve Funds	CR	16,97,17	1,43,92	3	CR	18,41,06	
Total, (a) Reserve Funds bearing Interest	CR	36,12,92	1,43.92	3	CR	37,56,81	

^(@) For detailed account please see Statement no.17.

^(#) Opening Balance differs from previous year's closing balance by Rs.1000 (increased).

^(\$) Opening Balance differs from previous year's closing balance by Rs.1000 (decreased).

⁽a) This includes Rs21,71,93 thousand relating to AP State Govt. Employees Contributory Pension Scheme (both employees & Govt. Contribution).

⁽y) Minus balances are due to misclassification which are under investigation.

 ${\bf STATEMENT\ NO.16\ -\ DETAILED\ STATEMENT\ OF\ RECEIPTS,\ DISBURSEMENTS\ AND\ BALANCES\ UNDER}$ HEADS OF ACCOUNT RELATING TO DEBT, CONTINGENCY FUND AND PUBLIC ACCOUNTS

Head of Account		Opening Balance	Receipts	Disbursements		<b>Closing Balance</b>
(1)		(2)	(3)	(4)		(5)
			(In Thou	sands of Rupees)		
PART III - PUBLIC ACCOU	NT - (C	Contd.)				
J. Reserve Funds-(Contd.)	•	,				
(b) Reserve Funds not bearing						
Interest-						
8222 Sinking Funds-						
01 Appropriation for reduction or avoidance of Debt-						
101 Sinking Funds	CR	11,54,08,64	3,05,04,74	2,39,21	CR	14,56,74,17
02 Sinking Fund-Investment Acco	unt					
101 Sinking Fund-Investment						
Account	DR	10,77,01,14	7,97	3,01,27,31	DR	13,78,20,48
Total, 8222 Sinking Funds	CR	77,07,50	3,05,12,71	3,03,66,52	CR	78,53,69
8226 Depreciation/Renewal Reserve						
Fund-						
101 Depreciation Reserve Funds of	•					
Government Commercial						
Departments/Undertakings	CR	17,73,35	31,64		CR	18,04,99
102 Depreciation Reserve Funds of						
Non-Commercial Departments	CR	34,07			CR	34,07
Total,8226 Depreciation Renewa	ı					
Reserve Fund	CR	18,07,42	31,64	•••	CR	18,39,06
8229 Development and Welfare Fund	ds-					
101 Development Funds for						
Educational purposes	CR	64,17			CR	64,17
103 Development Funds for						
Agricultural purposes	CR	3,88,77			CR	3,88,77
106 Industrial Development Funds		4,91,85	1,11,70	78,16	CR	5,25,39 (t
110 Electricity Development Funds		5,86,40	52,46		CR	6,38,86
200 Other Development and Welfar						
Fund	CR	2,66,57,16	17,91		CR	2,66,75,07 (
Total,8229 Development and						
Welfare Funds	CR	2,81,88,35	1,82,07	78,16	CR	2,82.92,26

 $[\]begin{array}{ll} \text{(b)} & Includes \ Rs6, 78, 10, 591 \ (debit) \ under \ Investment \ Account.} \\ \text{(c)} & Includes \ Rs7, 08, 88, 106 \ (debit) \ under \ Investment \ Account.} \end{array}$ 

STATEMENT NO.16 - DETAILED STATEMENT OF RECEIPTS, DISBURSEMENTS AND BALANCES UNDER HEADS OF ACCOUNT RELATING TO DEBT, CONTINGENCY FUND AND PUBLIC ACCOUNTS

Head of Account			Opening Balance	Receipts	Disbursements		Closing Balance	
	(1)		(2)	(3)	(4)		(5)	
				(In Thouse	unds of Rupees)			
	PART III - PUBLIC ACCOU	NT - (C	Contd.)					
J.	Reserve Funds- (Concld.)		(022000)					
	Reserve Funds not bearing							
()	Interest- (Concld.)							
8235	General and Other Reserve Fun	nds -						
	General Reserve Funds of							
	Government Commercial							
	Departments/Undertakings	CR	1,77			CR	1,77	
102	Zamindari Abolition Fund	CR	2,57			CR	2,57	
	Religious and Charitable		7				<b>y</b>	
	Endowment Funds	CR	51,87,48	32,41,21	17,78,29	CR	66,50,40	
107	Ethyl Alcohol Storage	011	21,07,10	52, 11,21	17,70,22	011	00,20,10	
107	Facilities Fund	CR	5,24			CR	5,24	
111	Calamity Relief Fund	CIC		6,28,85,71	6,28,85,71(d		3,24	
	Guarantee Redemption Fund		•••	0,20,03,71	0,20,03,71(0	•)		
11/	Main account	CR	3,31,62,75	52,84,38 (e)	70,94	CR	3,83,76,19	
120	Guarantee Redemption Fund	CIC	3,31,02,73	32,04,30 (c)	70,54	CK	3,03,70,17	
120	Investment account	DR	3,31,62,75	43	52,13,87	DR	3,83,76,19	
200	Other Funds	CR	37,18,56	67	76	CR	37,18,47 (1	
	, 8235 General and Other	<u></u>	37,10,30		70	CK	37,10,47 (1	
Iotai	Reserve Funds	CR	90 15 62	7 14 12 40	6 00 40 57	CR	1 02 79 45	
Total			89,15,62	7,14,12,40	6,99,49,57	CK	1,03,78,45	
Total	, (b) Reserve Funds not bearing	_	4 (( 10 00	10 21 20 02	10.02.04.25	CD	4.92.62.46	
	Interest	CR	4,66,18,89	10,21,38,82	10,03,94,25	CR	4,83,63,46	
Total	, J. Reserve Funds	CR	5,02,31,81	10,22,82,74	10,03,94,28	CR	5,21,20,27	
K.	Deposits and Advances -							
(a)	Deposits bearing Interest -							
	Deposits of Local Funds -							
	Deposits of other Autonomous							
	Bodies	CR	13,15,93,96	4,53,04,18	2,77,70,33	CR	14,91,27,81	
Total	, 8338 Deposits of Local Funds	s CR	13,15,93,96	4,53,04,18	2,77,70,33	CR	14,91,27,81	
8342	Other Deposits -							
101	National Defence Fund	CR	17,74(#)	$(-)3,42(\mathbf{x})$		CR	14,32	
	Deposits of Government		,,	( )=, := \			- 1,	
	Companies, Corporations etc.	CR	13,32,20,98	15,39,51,15	4,10,94,18	CR	24,60,77,95	
120	Miscellaneous Deposits	CR	8,89,75,03(\$)	$(-)2,00,03,11(\mathbf{x})$	1,68,97	CR	6,88,02,95	
Total	, 8342 Other Deposits	CR	22,22,13,75	13,39,44,62	4,12,63,15	CR	31,48,95,22	
m 4 1	, (a) Deposits bearing Interest	CR	35,38,07,71	17,92,48,80	6,90,33,48	CR	46,40,23,03	

⁽d) Includes both receipt and expenditure of similar amount of Rs100 crore under National Calamity Contingency Fund.

⁽e) Includes Rs25,84,38,772 half yearly interest received and reinvested.

⁽f) Includes Rs(-)11,32,861 (debit) under Investment Account.

⁽x) Minus Credit is due to rectification of misclassification of earlier years.

^(#) Opening balance differs from previous year's closing balance by Rs.1000 (increased).

^(\$) Opening balance differs from previous year's closing balance by Rs.1000 (decreased).

STATEMENT NO.16 - DETAILED STATEMENT OF RECEIPTS, DISBURSEMENTS AND BALANCES UNDER HEADS OF ACCOUNT RELATING TO DEBT, CONTINGENCY FUND AND PUBLIC ACCOUNTS

Head	of Account	(	Opening Balance	Receipts	Disbursements	C	losing Balance
	(1)		(2)	(3)	(4)		(5)
				(In Thousa	nds of Rupees)		
PART	TIII - PUBLIC ACCOUNT - (C	Contd.)	)				
K.							
<b>(b)</b>	<b>Deposits not bearing Interest</b>						
8443	=						
101	Revenue Deposits	CR	1,17,39,35	1,15,76,81	1,12,58,62	CR	1,20,57,54
102	_	CR	(-)8,78(y)	17,41		CR	8,63.
103	Security Deposits	CR	2,82,43	22,99	12,22	CR	2,93.20
104	Civil Courts Deposits	CR	2,89,83,38	8,71,56,58	7,98,98,23	CR	3,62,41,73
105	Criminal Courts Deposits	CR	62,93	59,13	84,47	CR	37,59
106	Personal Deposits	CR	1,87,74,49	6,62,98,14	5,66,35,10	CR	2,84,37,53
107	Trust Interest Funds	CR	73,86,30	46,41,77	50,06,95	CR	70,21,12
108	Public Works Deposits	CR	11,62,50,63	20,68,61,32	14,38,95,49	CR	17,92,16,46
109	Forest Deposits	CR	63,32,55	42,62,80	39,12,50	CR	66,82,85
110	Deposits of Police Funds	CR	1,33,67,05	(-)80,17,89 (x)		CR	53,49,16
111	Other Departmental Deposits	CR	15,76	(-)1,80(x)		CR	13,96
112	•	011	10,70	( )1,00(-)		011	15,70
	in India	CR	10		•••	CR	10
113		CIC	10	•••		CIT	10
113	abroad	CR	1,04,89			CR	1,04,89
115	Deposits received by	CIC	1,04,07	•••	•••	CIC	1,04,07
113	Government Commercial						
	Undertakings	CR	14,02			CR	14,02
116	Deposits under various	CK	14,02	•••		CIC	14,02
110	Central and State Acts	CR	15,93,07	30,51,64	31,68,85	CR	14,75,86
117	Deposits for work done for	CK	13,93,07	30,31,04	31,00,03	CK	14,75,60
11/	Public bodies or private						
	individuals	CR	1 55 21 90	70 70 06	1 16 94 04	CR	1 17 26 62
110		CK	1,55,31,80	78,78,86	1,16,84,04	CK	1,17,26,62
118	Deposits of fees received						
	by Government Servants for	CD	20.51			CD	20.51
120	work done for Private bodies	CR	38,51		•••	CR	38,51
120	Deposits of Autonomous						
	District and Regional Funds						
	(Assam, Meghalaya and	~~	4.00.04.00	()4.02.02.00 ()		an.	4.00
	Mizoram)	CR	1,02,06,08	(-)1,02,05,00 (x)		CR	1,08
121	Deposits in connection with						
	Elections	CR	11,22	15,50	(-)27,80(x)	CR	54,52
123	Deposits of Educational	CD	( ) 45 00 04(y)	2 20 00 04	2.16.01.05	CD	( ) 22 00 15 (
124	Institutions Unalsimed Denosits in the	CR	(-)45,08,24(y)	2,39,90.04	2,16,81,95	CR	(-)22,00,15
124	Unclaimed Deposits in the General Provident Fund	CR	7,60			CR	7,60
125	Unclaimed Savings Bank	CK	7,00	•••		CK	7,00
123	Deposits	CR	28		•••	CR	28
800	Other Deposits	CR	9,00,42,99	76,67,46,71	80,54,84,21	CR	5,13,05,49
Total	8442 Civil Donosita	CP	21 62 20 41	1 16 42 55 01	1 14 26 04 92	CP	22 70 00 50
rotal	, 8443 Civil Deposits	CR	31,62,28,41	1,16,43,55,01	1,14,26,94,83	CR	33,78,88,59

(**x**)

⁽x) Minus credit/debit is due to rectification of misclassification of earlier years.

⁽y) Minus balances are due to misclassification in the initial accounts which are under investigation.

STATEMENT NO.16 - DETAILED STATEMENT OF RECEIPTS, DISBURSEMENTS AND BALANCES UNDER HEADS OF ACCOUNT RELATING TO DEBT, CONTINGENCY FUND AND PUBLIC ACCOUNTS

Head of Account		Opening Balance	Receipts	Disbursements		Closing Balance
(1)		(2)	(3)	(4)		(5)
			(In Thoi	isands of Rupees)		
PART III - PUBLIC ACCOU		Contd.)				
K. Deposits and Advances - (Co						
(b) Deposits not bearing Interest	- (Co	ncld.)				
8448 Deposit of Local Funds -						
101 District Funds	CR	2,41,64 (#)	32	•••	CR	
102 Municipal Funds	CR	31,48,91	7,55.21,41	8,10,23,93	CR	(-)23,53,61 ^(y)
103 Contonment Funds	CR	(-)38 (y)	•••	•••	CR	(-)38 (y
104 Funds of Insurance						
Association of India	CR	91,23	8,55,46	30,67	CR	9,16,02
107 State Electricity Boards						
Working Funds	CR	1,58			CR	1,58
108 State Housing Boards Funds	CR	1,17,77			CR	1,17,77
109 Panchayat Bodies Funds	CR	6,29,10,73	17,51,73,78	16,88,83,13	CR	6,92,01,38
110 Education Funds	CR	38,88,28 (\$)	10,27,58,64	9,11,11,64	CR	1,55,35,28
111 Medical and Charitable Funds	CR	3,62,78 (\$)	2,37,79	2.11,77	CR	3,88,80
120 Other Funds	CR	7,31,17,07 (#)	25,36,64,06	25,06,03,44	CR	7,61,77,69
Total, 8448 Deposit of Local Funds	CR	14,38,79,61	60,82,11,46	59,18,64,58	CR	16,02,26,49
8449 Other Deposits -						
103 Subventions from Central						
Road Fund	CR	52,24,00	93,40,99	65,85,85	CR	79,79,14
120 Miscellaneous Deposits	CR	4,48,06,71	30,57,72,94	25,27,38,19	CR	9,78,41,46
Total, 8449 Other Deposits	CR	5,00,30,71	31,51,13,93	25,93,24,04	CR	10,58,20,60
Total, (b) Deposits not bearing						
Interest	CR	51,01,38,73	2,08,76,80,40	1,99,38,83,45	CR	60,39,35,68
(c) Advances -						
8550 Civil Advances -						
101 Forest Advances	DR	(-)43,22 (y)	1,53,91,37	1,52,71,23	DR	(-)1,63,36 (y
102 Revenue Advances	DR	1,65,50	2		DR	1,65,48
103 Other Departmental Advances	DR	10,89,58	42		DR	10,89,16
104 Other Advances	DR	2,28,19	89		DR	2,27,30
Total, 8550 Civil Advances	DR	14,40,05	1,53,92,70	1,52,71,23	DR	13,18,58
Total, (c) Advances	DR	14,40,05	1,53,92,70	1,52,71,23	DR	13,18,58
Total, K. Deposits and Advances	CR	86,25,06,39	2,28,23,21,90	2,07,81,88,16	CR	1,06,66,40,13

^(\$) Opening balance differs from previous year's closing balance by Rs1,000 (decreased) due to rounding.

 $^{(\#) \}quad \text{Opening balance differs from previous year's closing balance by $Rs1,000$ (increased) due to rounding.}$ 

⁽y) Minus balances are due to misclassification in the initial accounts which are under investigation.

STATEMENT NO.16 - DETAILED STATEMENT OF RECEIPTS, DISBURSEMENTS AND BALANCES UNDER HEADS OF ACCOUNT RELATING TO DEBT, CONTINGENCY FUND AND PUBLIC ACCOUNTS

Head	d of Account		<b>Opening Balance</b>	Receipts	Disbursements		<b>Closing Balance</b>
	(1)		(2)	(3)	(4)		(5)
PART	TIII - PUBLIC ACCOUNT - (	Conto	1)	(In Thouse	ands of Rupees)		
	Suspense and Miscellaneou		••)				
	=	~					
	Suspense Accounts -						
	Pay and Accounts Office						
	Suspense	DR	64,07,39	(-)5,49,93 (x)	31,25,26	DR	1,00,82,58
102	Suspense Account (Civil)	DR	14,59,36	1,07,15,21	1,14,95,03	DR	22,39,18
107	Cash Settlement Suspense						
	Account	DR	64,33,40			DR	64,33,40
109	Reserve Bank Suspense-						
	Headquarters	CR	43,74	(-)3,89(x)	52,67	DR	12,82
110	Reserve Bank Suspense-						
	Central Accounts Office	DR	22,07,99	(-)38,50,22(x)	1,35,52,64	DR	1,96,10,85
112	Tax Deducted at source						
	(TDS) Suspense	CR	40,23,03	(-)5,18,34 (x)		CR	35,04,69
	Provident Fund Suspense	CR	19,41	16	39	CR	19,18
114	External Assistance Suspense	CR	34			CR	34
115	Suspense Account for						
	purchases etc., abroad	CR	40,15			CR	40,15
117	Transactions on behalf of						
	the Reserve Bank	DR	11,84		22	DR	12,06
121	Additional Dearness Allowance	e					
	Deposit Suspense Account(Ne	w)DR	. 96			DR	96
123	A.I.S.Officers' Group Insurance	ee					
	Scheme	CR	13,21	8,77	1,63	CR	20,35
124	Payments on behalf of Central						
	Claims Organisation-Pension						
	and Provident Fund	CR	54			CR	54
134	Cash Settlement between						
	A.G. Jammu&Kashmir and						
	Other State A.G.s.				(-)5(x)	CR	5
Total,	8658 Suspense Accounts	DR	1,23,80,52	58,01,76	2,82,27,79	DR	3,48,06,55
Total,	(b) Suspense	DR	1,23,80,52	58,01,76	2,82,27,79	DR	3,48,06,55
(c)	Other Accounts -						
8670	Cheques and Bills -						
101	Pre-audit cheques	CR	4,24,63,33	87,89,23,82	88,16,59,27	CR	3,97,27,88
103	Departmental Cheques	CR	34,90,07	7,46,39,55	7,47,73,59	CR	33,56,03
Total,	8670 Cheques and Bills	CR	4,59,53,40	95,35,63,37	95,64,32,86	CR	4,30,83,91

⁽x) Minus credits/debits are due to rectification of misclassification of earlier years.

.

STATEMENT NO.16 - DETAILED STATEMENT OF RECEIPTS, DISBURSEMENTS AND BALANCES UNDER HEADS OF ACCOUNT RELATING TO DEBT, CONTINGENCY FUND AND PUBLIC ACCOUNTS

Head of Account	0	pening Balance	Receipts	Disbursements	C	losing Balance
(1)		(2)	(3)	(4)	(5)	
			(In Thousa	nds of Rupees)		
PART III - PUBLIC ACCOUNT - (						
L. Suspense and Miscellaneous	- (Conc	cld.)				
(c) Other Accounts - (Concld)						
8671 Departmental Balances -	D.D.	00.52	1.45.60	1 20 71	<b>D D</b>	01.64
101 Civil	DR	99,53	1,47,60	1,39,71	DR	91,64
Total, 8671 Departmental Balances	DR	99,53	1,47,60	1,39,71	DR	91,64
8672 Permanent Cash Imprest -						
101 Civil	DR	1,35,67 (#)	2	21	DR	1,35,86
<b>Total, 8672 Permanent Cash</b>						
Imprest	DR	1,35,67 (#)	2	21	DR	1,35,86
8673 Cash Balance Investment Acco	unt -					
101 Cash Balance Investment						
Account	DR	20,71,74,83	3,64,59,96,24	3,77,97,40,56	DR	34,09,19,15
Total, 8673 Cash Balance						
Investment Account	DR	20,71,74,83	3,64,59,96,24	3,77,97,40,56	DR	34,09,19,15
8674 Security Deposits made						
by Government -						
101 Security Deposits made		44.44.40				40.00.00
by Government	DR	11,46,69	56,41	•	DR	10,90,28
Total, 8674 Security Deposits made		11.46.60	FC 41		DD	10.00.20
by Government	DR DR	11,46,69	56,41 4,59,97,63,64	4 72 (2 12 24	DR	10,90,28
Total, (c) Other Accounts (d) Accounts with Governments	DK	16,26,03,32(#)	4,59,97,05,04	4,73,63,13,34	DR	29,91,53,02
of Foreigh Countries-						
8679 Accounts with Governments						
of Other Countries-						
103 Burma	DR	19,91(\$)	•••	3,40	DR	23,31
105Pakistan	DR	80	•••		DR	80
Total, 8679 Accounts with			•••	•••		
Governments of other Countries	DR	20,71(\$)	•••	3,40	DR	24,11
Total, (d) Accounts withGovernmen				-, -		
of Foreign Countries	DR	20,71(\$)	•••	3,40	DR	24,11
(e) Miscellaneous				,		
8680 Miscellaneous Government Ac	counts					
102 Writes - off from Heads of Acc	ount					
closing to balance			27 (A)			
Total, 8680 Miscellaneous Govt Acc	count	•••	27 (A)	•••		••••
Total (e) Miscellaneous	_	•••	27 (A)	•••		•••
Total, L. Suspense and						
Miscellaneous	DR	17,50,04,55	4,60,55,65,40	4,76,45,44,53	DR	33,39,83,68
			<b>27</b> (A)			

^(#) Differs from previous year's closing balance by Rs1,000 (increased) due to rounding

239

^(\$) Differs from previous year's closing balance by Rs1,000 (decreased) due to rounding

⁽A) These transactions are closed to "Govt. Account"

STATEMENT NO.16 - DETAILED STATEMENT OF RECEIPTS, DISBURSEMENTS AND BALANCES UNDER HEADS OF ACCOUNT RELATING TO DEBT, CONTINGENCY FUND AND PUBLIC ACCOUNTS

Head	of Account	(	Opening Balance	Receipts	Disbursements		<b>Closing Balance</b>
	(1)		(2)	(3)	(4)		(5)
				(In Thousa	nds of Rupees)		
PART	TIII - PUBLIC ACCOUNT - (	Contd.	)				
	Remittances-		,				
(a)	Money orders and other ren	nittance	es -				
8782	Cash Remittances and adjustm	ents bet	ween				
	officers rendering accounts to	the san	ne				
	AccountsOfficer -						
101	Cash Remittances between						
	Treasuries and Currency chest	s CR	3	88,15,42	88,15,45		
102	Public Works Remittances	CR	9,99,77,67	1,13,15,63,88	1,13,83,02,57	CR	9,32,38,98
103	Forest Remittances	DR	91,89,46	2,82,70,64	2,47,82,43	DR	
104	Remittances of Government		, ,	, , ,			, ,
	Commercial Undertakings	CR	7,08			CR	7,08
105	Reserve Bank of India		.,				.,
	Remittances	DR	24,82	(-)87,59(x)	1,30,15	DR	2,42,56
108	Other Departmental Remittand		15			CR	
110	Miscellaneous Remittances	DR	3,18			DR	
			<u> </u>				
Total	, 8782 Cash Remittances and						
	adjustments etc.	CR	9,07,67,47	1,16,85,62,35	1,17,20,30,60	CR	8,72,99,22
Total	, (a) Money orders and						
2000	other remittances	CR	9,07,67,47	1,16,85,62,35	1,17,20,30,60	CR	8,72,99,22
<b>(b)</b>	Inter-Government Adjust	ment					
	Accounts-						
8786	Adjusting Account between						
101	Central and State Government	S-					
101	Adjusting Account between						
	Central and State	CR	4 17 62			CR	4 17 62
102	Governments Other items	DR	4,17,63 16,94			DR	
	, 8786 Adjusting		10,74	•••		DK	10,74
10001	Accounts etc.	CR	4,00,69	•••	•••	CR	4,00,69
8793	Inter-State Suspense Account						
101	-	DR	4,50 (\$)	51	8	DR	4,07
	Assam	DR	14,36	(-)16(x)	(-)12,15(x		
	Bihar	DR	2,10	(-)15(x)	1,89	DR	
104		DR	1,41,34	(-)1,36(x)	22,79	DR	
105	Haryana	CR	7,51		(-)32(2		
106	Himachal Pradesh	DR	8,57		5	DR	8,62
107	Jammu & Kashmir	DR	3,58	(-)51(x)	(-)1,52	x) DR	2,57
108	Karnataka	DR	8,57,93	(-)42,50 (x)	(-)2,54,22(2)	x) DR	6,46,21
109	Kerala	DR	1,61	(-)9(x)	21	DR	
110	Madhya Pradesh	DR	6,91	$(-)6^{(x)}$	8	DR	
111	Maharashtra	DR	3,13,20	(-)11(x)	56	DR	
112	Manipur	DR	12	•••	4	DR	
113	Meghalaya	CR	5		6	DR	
114	Mizoram	DR	11,43	•••	14	DR	11,57

⁽x) Minus debits/credits are due to rectification of misclassification of earlier years.

^(\$) Differs from previous year's closing balance by 1000 (decreased) due to rounding.

STATEMENT NO.16 - DETAILED STATEMENT OF RECEIPTS, DISBURSEMENTS AND BALANCES UNDER HEADS OF ACCOUNT RELATING TO DEBT, CONTINGENCY FUND AND PUBLIC ACCOUNTS

Head of Account		Opening Balance	Receipts	Disbursements	Closing Balance
(1)		(2)	(3)	(4)	(5)
			(In Thous	ands of Rupees)	
PART III - PUBLIC ACCO	UNT - (	Concld.)			
M. Remittances - (Concld.)					
(b) Inter-Government Adjustme					
8793 Inter - State Suspense Acco					
115 Nagaland	DR	1,53		83 DR	,
116 Orissa	CR	44	1,41	47.85 DR	,
117 Punjab	DR DR	85 90		15 DR 15 DR	,
118 Rajasthan 120 Tamil Nadu	DR	9,07	 94	8,16 DR	,
120 Tahii Nadu 121 Tripura	CR	49	(-)1 (x)	0,10 DR 1 CR	47
122 Uttar Pradesh	DR	1,02(#)	(-)45 (x)	(-)2,26(x) CR	79.
123 West Bengal	DR	1,29	(-)4(x)	1,18 DR	
124 Chattisgarh	DR	79(#)		(-)20(x)DR	
125 Uttranchal	CR	13	(-)56(x)	86 DR	, -
126 Jharkand	CR	29(#)	56	(-)24(x) CR	1,09
Total, 8793 Inter-State					
Suspense Account	DR	13,72,19	(-)42,58(x)	(-)1,29,51 (x) DR	12,85,26
Total, (b) Inter-Government Adjustment Account	DR	9,71,50	(-)42,58(x)	(-)1,29,51 (x) DR	8,84,57
v					
Total, M. Remittances	CR	8,97,95,97	1,16,85,19,77	1,17,19,01,09 CR	8,64,14,65
Total, PART III-PUBLIC ACCOUN	T CR	3,37,24,36,71	8,75,21,10,04 27(A)	8,23,68,10,30 CR	3,88,77,36,45
Total Receipts and Disbursements	s	•••	13,86,78,29,81	13,88,70,23,44	•••
N. Cash Balance -					
8999 Cash Balance -					
Opening Balance -					
101 Cash in Treasuries			4	•••	
102 Deposits with Reserve Bank			(-)94,43,58		
103 Deposits with Other Banks			1,34,39		
104 Remittance in Transit - Local			4,18,99		
To: Remittance in Transit Boom	_		1,10,22	•••	•••
Total	_	•••	(-)88,90,16	•••	•••
Closing Balance -	_				
101 Cash in Treasuries					
				(-)2,87,60,58 (@)	
		•••	•••	1,34,39	•••
102 Deposits with Reserve Bank					
<ul><li>102 Deposits with Reserve Bank</li><li>103 Deposits with Other Banks</li><li>104 Remittance in Transit - Local</li></ul>	_			5,42,40	
<ul><li>102 Deposits with Reserve Bank</li><li>103 Deposits with Other Banks</li></ul>	-	 			

⁽x) Minus credits/debits are due to rectification of misclassification of earlier years.

^(#) Differs from previous year's closing balance by Rs.1000 (increased) due to rounding.

⁽A) These transactions are closed to Govt. Account.

^(@) Please see explanation (*) at page 55 of Statement No.7

 ${\bf STATEMENT\ NO.17-DETAILED\ STATEMENT\ OF\ DEBT\ AND\ OTHER\ INTEREST\ BEARING\ OBLIGATIONS\ OF\ GOVERNMENT}$ 

Descri	ption of Debt	When raised	Balance as on 1st April,2006	Additions during the year	Discharges during the year	Balance as on 31st March, 2007
	(1)	(2)	(3)	(4)	(5)	(6)
				(In Tho	usands of Rupees)	
E.	PUBLIC DEBT-			(In Thou	isunus of Rupees)	
6003	Internal Debt of the					
0003	State Government					
101	Market Loans (*)		2,13,48,05,07	2725 96 29	5296510	235,44,26,35
101	Loans from Life Insurance	•••	2,13,46,03,07	2725,86,38	3290310	255,44,20,55
103			24 14 05 22		217 00 00	2006 24 24
104	Corporation of India	•••	24,14,05,22		317,80,98	2096,24,24
104	Loans from General Insurance		1 40 70 07		0.50.01	120.22.06
105	Corporation of India	•••	1,48,72,87		9,50,01	139,22,86
105	Loans from the National Bank for		4 4 4 4 0 70	<b>=</b> 00.0 <b>2</b> .44	4= 00 = 4	******
	Agriculture and Rural Development	•••	16,16,19,59	788,92,44	47,82,74	23572929
106	Compensation and Other Bonds	•••	13,43	121,80,49	121,80,58	13,34
108	Loans from National Co-operative					
	Development Corporation		9,17,98	111,21,17	23,50,78	96,88,37
109	Loans from Other Institutions (*)		33,77,35,58	487,84,22	2012,42,38	1852,77,42
110	Ways and Means Advances from the					
	Reserve Bank of India	•••			•••	•••
	Total, 6003	•••	2,89,13,69,74	4235,64,70	3062,52,57	300,86,81,87
6004	Loans and Advances from the Central Government-					
01	Non-Plan Loans-					
102	Share of Small Savings Collections		2,42,40,31	_	_	242,40,31
115	Loans for Modernisation of Police	•••	2,42,40,31			242,40,31
113	Force		1,07,96,81		654,82	101,41,99
201	House Building Advances	•••	4,41,74	_	78,90	3,62,84
277	Loans for Education-	•••	4,41,74	-	70,50	3,02,64
211	General Education Scholarships		1 75 50			1 75 50
900	•	•••	1,75,52	•••	•••	1,75,52
800	Other Loans	•••	3,91			3,91
	Total, 01	•••	3,56,58,29	-	733,72	349,24,57
02	Loans for State/Union Territory					
	Plan Schemes-					
101	Block Loans		1,51,09,59,79	309,48,70(a)	11,74,64,01(b)	14244,44,48
102	Loans as Advance Plan assistance for		1,01,00,000,00	205, 10,70(4)	11,7 1,0 1,01(0)	1.2,,
102	relief on account of Natural Calamities			_	_	_
104	1984-89 State Plan loans consolidated	•••	•••			
107	in terms of recommendations of 9th					
	Finance Commission		30,25	_	-	30,25
	T-4-1 02		-	200 40 50	11 74 44 01	
	Total, 02	•••	1,51,09,90,04	309,48,70	<b>11,74,64,0</b> 1	14244,74,73

^(*) Details of individual loans are given in Annexure to this statement.

⁽a) Total Block Loans received in this year is agreed with the progresive amount given in the last sanction order of the Minitsry of Finance, Department of Expenditure (Lr.No.53(2)PF.1/2006-298 dated 31-03-2007).

⁽b) Includes Debt Relief of Rs.7,06,09,23 thousand given by Ministry of Finance, Department of Expenditure on repayment of Consolidated loan.

STATEMENT NO.17 - DETAILED STATEMENT OF DEBT AND OTHER INTEREST BEARING OBLIGATIONS OF GOVERNMENT

Descri	ption of Debt	When raised	Balance as on 1st April,2006	Additions during the year	Discharges during the year	Balance as on 31st March, 2007
	(1)	(2)	(3)	(4)	(5)	(6)
				(In Thous	sands of Rupees)	
E. 6004	Public Debt - (Concld.) Loans and Advances from the Central Government- (Concld.)					
03	Loans for Central Plan Schemes-					
288	Social Security and Welfare	•••	1,25,20			1,25,20
307	Soil and Water Conservation	•••	53,23	-	4,78	48,45
308	Command Area Development	•••	23,23,56	-	267,31	2056,25
328	Mining and Metallurgical Industries		3,52,66	-	-	352,66
	Total, 03	•••	28,54,65	-	272,09	25,82,56
04	Loans for Centrally Sponsored Plan Schemes-					
284	Urban Development		14,06,33	_	110,51	1295,82
288	Social Security and Welfare		2,66	_	2,66	-
298	Co-operation		2,23,24	_	45,54	177,70
305	Crop Husbandry		41,45,33	508,31	138,80	4514,84
307	Soil and Water Conservation		26,43,63	-	231,73	2411,90
308	Command Area Development		(-)61,69	_	(-)61,69 (x	
321	Village and Small Industries		2,05,83	-	60,36	145,47
334	Power Projects		51,78	-	9,16	42,62
337	Roads and Bridges		80,31	-	12,06	68,25
	Total, 04	•••	86,97,42	508,31	549,13	8656,60
07	Pre 1984-85 Loans-					
101	Rehabilitation of Displaced persons,					
	Repatriates etc.		1,29,00	-	10	128,90
102	National Loan Scholarship Scheme		7,02,76			7,02,76
105	Small Savings Loans		14,96,21	-	-	14,96,21
107	Pre 1979-80 consolidated loans reconsolidated into 25 year and 30					
	year loans		2,37,98,59	-	_	2,37,98,59
108	1979-84 Consolidated Loans		2,00,43,67	_	_	2,00,43,67
109	Rehabilitation of Goldsmiths		1,04,59		•••	1,04,59
	Total, 07		4,62,74,82	-	10	4,62,74,72
	Total, 6004		1,60,44,75,22	3,14,57,01	<b>11,90,19,05</b> (Y	151,69,13,18
	TOTAL, E. PUBLIC DEBT	•••	4,49,58,44,96	45,50,21,71	42,52,71,62	452,55,95,05

⁽x) The minus debit is due to rectification of misclassification of earlier years

⁽Y) Please refer footnote(b) at Page 242.

STATEMENT NO.17 - DETAILED STATEMENT OF DEBT AND OTHER INTEREST BEARING OBLIGATIONS OF GOVERNMENT

Descri	iption of Debt	When raised	Balance as on 1st April,2006		Discharges during the year	Balance as on 31st March, 2007		
	(1)	(2)	(3)	(4)	(5)	(6)		
(a) 8007	SMALL SAVINGS, PROVIDENT FUNDS, ETC National Small Savings Fund- Investments of National Small Savin		ı	(In Thouse	nousands of Rupees)			
103	Investment in special State Governmer Securities	nt 	2,00,14,78,42#	4143,77,00 (c)	146,41,05	24012,14,37		
	Total, 8007		2,00,14,78,42	4143,77,00	146,41,05	24012,14,37		
	Total, (a) Small Savings	•••	2,00,14,78,42	41,43,77,00	1,46,41,05	2,40,12,14,37		
(b) <b>8009</b> 01 101	State Provident Funds- State Provident Funds- Civil- General Provident Fund		39,01,66,97	14,34,98.77	9,14,53,10	44,22,12,64		
102 103	Contributory Provident Fund ICS Provident Fund		72,35 68	9,91 19	13,70	68,56 87		
104	All India Services Provident Fund		31,53,13	6,29,68	2,99,83	34,82,98		
	Total, 01	•••	39,33,93,13	14,41,38,55	9,17,66,63	44,57,65,05		
60 103	Other Provident Funds Other Miscellaneous Provident Funds		7,29,29	(-)22 (x)	-	729,07		
	Total, 60	•••	7,29,29	(-)22	-	729,07		
	<b>Total, 8009 State Provident Funds</b>	•••	39,41,22,42	14,41,38,33	9,17,66,63	44,64,94,12		
	Total, (b) Provident Funds	•••	39,41,22,42	14,41,38,33	9,17,66,63	44,64,94,12		
(c) <b>8011</b> 101	Other Accounts- Insurance and Pension Funds- Postal Insurance and Life							
102	Annuity Fund Family Pension Funds	•••	(-)81(#) 28,21	70,27	(-)29(x)	69,75 28,21		
103	Central Government Employees'	•••	20,21	_	_	20,21		
104	Group Insurance Scheme Union Territory Employees'		14	3	-	17		
105	Group Insurance Scheme		7	4	-	11		
105	State Government Insurance Funds Other Insurance and Pension Funds	•••	11,80,84,92	2,61,86,96	84,26,08	13,58,45,80 (-)70,29,60(y)(d		
106 107	Andhra Pradesh State Government	•••	(-)73,09,36 (y)	20,38,61	17,58,85	(-)/0,29,60 (3)(d		
	Employees' Group Insurance Scheme		3,85,03,08	66,08,99	51,89,92	3,99,22,15		
	Total, 8011	•••	14,93,06,25 (\$)	3,49,04,90	1,53,74,56	16,88,36,59		
	Total, (c) Other Accounts TOTAL, I. SMALL SAVINGS,	•••	14,93,06,25 (\$)	3,49,04,90	1,53,74,56	16,88,36,59		
	PROVIDENT FUNDS, ETC.	•••	2,54,49,07,09	59,34,20,23	12,17,82,24	3,01,65,45,08		
	GRAND TOTAL	•••	7,04,07,52,05	1,04,84,41,94	54,70,53,86	7,54,21,40,13		

⁽c) Total investments received in this year are agreed with the progressive amount given in the last sanction order No:21(states) of 2006-07 dated 01-03-2007 of the Ministry of Finance, Department of Economic Affairs.

 $⁽x) \quad \text{ The minus credit/debit is due to rectification of misclassification of earlier years.} \\$ 

⁽y) Minus balance is due to misclassification in the initial accounts which is under investigation.

^(#) Opening balance Differs from previous year's closing balance by Rs.1000(increased).

⁽d) This includes Rs21,71,93 thousand relating to AP State Govt. Employees Contributory Pension Scheme (both employees & Govt. Contribution).

#### STATEMENT NO.17 - DETAILED STATEMENT OF DEBT AND OTHER INTEREST BEARING OBLIGATIONS OF GOVERNMENT (Annexure to Statement No. 17)

Description of Debt		When raised	Balance as on 1st April,2006	Additions during the year	Discharges during the year	Balance as on 31st March, 2007
	(1)	(2)	(3)	(4)	(5)	(6)
				(In Thousa	nds of Rupees)	
E.	PUBLIC DEBT-					
6003	Internal Debt of the State Government	nent-				
101	Market Loans-					
(01)	Market Loans bearing Interest-					
i)	11.5% Andhra Pradesh State					
	Development Loan,2008	1988-89	2,26,03,92			2,26,03,92
ii)	11.5% Andhra Pradesh State					
	Development Loan,2009	1989-90	2,45,36,10			2,45,36,10
iii)	11.5% Andhra Pradesh State					
	Development Loan,2010	1990-91	2,39,91,00			2,39,91,00
iv)	11.5% Andhra Pradesh State					
	Development Loan,2011	1991-92	1,27,20,31			1,27,20,31
v)	12% Andhra Pradesh State					
	Development Loan,2011	1991-92	2,12,31,05			2,12,31,05
vi)	13% Andhra Pradesh State					
	Development Loan,2007	1992-93	3,62,52,30			3,62,52,30
vii)	Debt raised by Ex-Nizam's State					
	for Ex-Nizam's Railway Company		3,33			3,33
viii)	13.85% Andhra Pradesh State					
	Development Loan, 2006	1996-97	4,81,53,00		4,81,52,40	(e)
ix)	13.75% Andhra Pradesh State					
	Development Loan, 2007	1996-97	48,15,46		48,01,31	(e)
x)	13.05% Andhra Pradesh State					
	Development Loan, 2007	1997-98	5,80,00,00			5,80,00,00
xi)	12.30% Andhra Pradesh State					
	Development Loan, 2007	1997-98	65,14,95			65,14,95
xii)	12.15% Andhra Pradesh State					
	Development Loan, 2008	1998-99	3,81,12,00			3,81,12,00
xiii)	12.50% Andhra Pradesh State					
	Development Loan, 2008	1998-99	7,75,72,06			7,75,72,06
xiv)	12.50% Andhra Pradesh State					
	Development Loan, 2009	1998-99	4,00,00,00			4,00,00,00
xv)	12.25% Andhra Pradesh State					
	Development Loan, 2009	1999-2000	7,00,67,05			7,00,67,05
xvi)	11.85% Andhra Pradesh State					
	Development Loan, 2009	1999-2000	2,51,49,00			2,51,49,00
xvii)	11.77% Andhra Pradesh State					
	Development Loan, 2009	1999-2000	4,00,00,00			4,00,00,00
	,		, , ,			, , ,

The unclaimed balances of Rs.60,000 relating to 13.85% Andhra Pradesh State Development Loan, 2006 and Rs.14,15,000 relating to 13.75% Andhra Pradesh Development Loan 2007are transferred proforma from "Market Loans bearing interest" to (e) "Market Loans not bearing interest".

#### ${\bf STATEMENT\,NO.17\,-\,DETAILED\,STATEMENT\,OF\,DEBT\,AND\,OTHER\,INTEREST\,BEARING\,OBLIGATIONS\,OF}$ GOVERNMENT (Annexure to Statement No. 17)

Descri	ption of Debt	When raised	Balance as on 1st April,2006	Additions during the year	Discharges during the year	Balance as on 31st March, 2007
	(1)	(2)	(3)	(4)	(5)	(6)
				(In Thousa	nds of Rupees)	
6003	Internal Debt of the State Government	nent-				
101	Market Loans-					
(01)	Market Loans bearing Interest-					
xviii)	11% Andhra Pradesh State					
	Development Loan, 2010	1999-2000	5,00,00,84	•••		5,00,00,84
xix)	10.52% Andhra Pradesh State					
	Development Loan 2010	2000-2001	5,14,13,15	•••		5,14,13,15
xx)	11.80% Andhra Pradesh State					
	Development Loan 2010	2000-2001	4,00,00,00			4,00,00,00
xxi)	12.00% Andhra Pradesh State					
	Development Loan 2010	2000-2001	2,85,07,23			2,85,07,23
xxii)	10.50% Andhra Pradesh State					
	Development Loan 2011	2000-2001	2,00,02,11			2,00,02,11
xxiii)	10.35% Andhra Pradesh State					
	Development Loan 2011	2001-2002	6,84,45,65		•••	6,84,45,65
xxiv)	9.53% Andhra Pradesh State					
	Development Loan 2011	2001-2002	4,75,00,00		•••	4,75,00,00
xxv)	9.45% Andhra Pradesh State					
	Development Loan 2011	2001-2002	1,98,73,52		•••	1,98,73,52
xxvi)	8.37% Andhra Pradesh State					
	Development Loan 2011	2001-2002	3,50,00,00		•••	3,50,00,00
xxvii)	8.30% Andhra Pradesh State					
	Development Loan 2012	2001-2002	1,92,53,51		•••	1,92,53,51
xxviii)	8% Andhra Pradesh State					
	Development Loan 2012	2001-2002	1,54,00,01		•••	1,54,00,01
xxix)	7.80% Andhra Pradesh State					
	Development Loan 2012	2002-2003	3,86,70,50		•••	3,86,70,50
xxx)	7.90% Andhra Pradesh State					
	Development Loan 2012	2002-2003	2,50,00,00			2,50,00,00
xxxi)	7.80% Andhra Pradesh State					
	Development Loan 2012(II series)	2002-2003	4,42,81,91			4,42,81,91
xxxii)	6.67% Andhra Pradesh State					
	Development Loan 2012	2002-2003	2,94,65,00			2,94,65,00
XXXIV)	6.60% Andhra Pradesh State					0.00.07.00
	Development Loan 2013	2002-2003	8,08,85,00			8,08,85,00
xxxv)	6.95% Andhra Pradesh State		0.77.00.74			0.77.00.74
	Development Loan 2013	2002-2003	8,75,99,52	•••	•••	8,75,99,52
xxxv)	6.75% Andhra Pradesh State	2002 2002	2.42.10.02			2 42 10 22
• `	Development Loan 2013	2002-2003	3,42,19,03		•••	3,42,19,03
XXXV1)	6.40% Andhra Pradesh State	2002 2004	0.07.00.55			0.27.00.55
••	Development Loan 2013	2003-2004	8,27,99,55			8,27,99,55
XXXVII)	6.35% Andhra Pradesh State	2002.04	4.04.26.42			1010610
	Development Loan 2013	2003-04	4,04,26,42			4,04,26,42
XXXIIII)	6.20% Andhra Pradesh State	2002.04	4 (2 12 7)			4 (0 10 7)
	Development Loan 2013	2003-04	4,62,13,76	•••	•••	4,62,13,76

STATEMENT NO.17 - DETAILED STATEMENT OF DEBT AND OTHER INTEREST BEARING OBLIGATIONS OF GOVERNMENT
(Annexure to Statement No. 17)

Descri	ption of Debt	When raised	Balance as on 1st April,2006	Additions during the year	Discharges during the year	Balance as on 31st March, 2007
	(1)	(2)	(3)	(4)	(5)	(6)
				(In Thousa	ands of Rupees)	
6003	Internal Debt of the State Government	ent-				
101	Market Loans-					
(01)	Market Loans bearing Interest-					
xxxix)	6.03% Andhra Pradesh State					
	Development Loan 2013	2003-04	5,00,00,00			5,00,00,00
XL)	6.20% Andhra Pradesh State					
	Development Loan 2015	2003-04	4,62,25,33			4,62,25,33
XLi)	5.85% Andhra Pradesh State					
	Development Loan 2015	2003-04	2,63,82,99			2,63,82,99
XLii)	5.90% Andhra Pradesh State					
	Development Loan 2017	2003-04	3,05,97,50			3,05,97,50
xLiii)	6.35% Andhra Pradesh State					
	Development Loan 2013(II series)	2004-05	5,31,52,60			5,31,52,60
XLiv)	5.60% Andhra Pradesh State					
	Development Loan 2014	2004-05	7,32,44,60			7,32,44,60
xLv)	5.70% Andhra Pradesh State					
	Development Loan 2014	2004-05	5,90,61,80			5,90,61,80
xLvi)	7.32% Andhra Pradesh State					
,	Development Loan 2014	2004-05	3,21,14,90			3,21,14,90
XLvii)	7.36% Andhra Pradesh State		2,22,23,2			2,=2,21,5
/	Development Loan 2014	2004-05	7,34,86,80			7,34,86,80
XI.viii)	7.02% Andhra Pradesh State	200.00	7,5 1,00,00		•••	7,5 1,00,00
112(111)	Development Loan 2015	2004-05	3,54,33,60			3,54,33,60
XLix)	7.17% Andhra Pradesh State	2001 03	3,3 1,33,00	•••	•••	3,5 1,55,00
ALLIA)	Development Loan 2017	2004-05	46,86,20			46,86,20
L)	7.77% Andhra Pradesh State	200-1-03	40,00,20	•••	•••	40,00,20
L)	Development Loan 2015	2005-06	7,82,74,70			7,82,74,70
Li)	7.39% Andhra Pradesh State	2003-00	7,02,74,70		•••	7,02,74,70
LI)	Development Loan 2015	2005-06	4,82,10,00			4,82,10,00
Lii)	7.34% Andhra Pradesh State	2003-00	4,02,10,00	•••	•••	4,02,10,00
LII)	Development Loan 2015	2005-06	3 75 00 00			3,75,00,00
Liii)	7.32% Andhra Pradesh State	2003-00	3,75,00,00	•••	•••	3,73,00,00
LIII)	Development Loan 2016	2005-06	3,16,52,50			3,16,52,50
I iv)	7.89% Andhra Pradesh State	2003-00	3,10,32,30	•••	•••	3,10,32,30
Liv)	Development Loan 2016	2006.07		5,00,00,00		5 00 00 00
I)	8.65% Andhra Pradesh Govt.	2006-07	•••	3,00,00,00	••••	5,00,00,00
Lv)	Stock 2016	2006.07		7 42 15 50		7.42.15.50
T:'\		2006-07	•••	7,42,15,50		7,42,15,50
Lvi)	7.74% Andhra Pradesh State	2006.07		4 00 00 00		4 00 00 00
т	Development Loan 2016	2006-07	••••	4,00,00,00	••••	4,00,00,00
Lvii)	7.93% Andhra Pradesh State	2006.07		4.00.70.00		4.00.70.00
Lviii)	Development Loan 2016	2006-07	••••	4,08,78,00		4,08,78,00
	7.99% Andhra Pradesh State	2004.05		2 00 00 00		2 00 00 00
т• \	Development Loan 2017	2006-07	•••	3,00,00,00	•••	3,00,00,00
Lix)	8.17% Andhra Pradesh State	20010=		0.5500.55		
	Development Loan 2017	2006-07		3,75,00,00		3,75,00,00
Total, (1) Market Loans bearing Interest			2,13,47,01,76	27,25,93,50	5,29,53,71	<b>2,35,43,26,80</b> (f)

⁽f) Please see footnote (e) at Page No 245.

STATEMENT NO.17 - DETAILED STATEMENT OF DEBT AND OTHER INTEREST BEARING OBLIGATIONS OF GOVERNMENT

Descri	iption of Debt	When raised	Balance as on 1st April,2006	Additions during the year	Discharges during the year	Balance as on 31st March, 2007
	(1)	(2)	(3)	(4)	(5)	(6)
				(In Thousar	nds of Rupees)	
6003	Internal Debt of the State Government	nent-				
101	Market Loans-					
(02)	Market loans not bearing interest-					
i)	6% Andhra Pradesh State					
	Development Loan,1986	1976-77	7,12	(-)7.12 (g)		
ii)	6% Andhra Pradesh State					
	Development Loan,1987	1977-78	3,70			3,70
iii)	6.25% Andhra Pradesh State					
	Development Loan,1988	1978-79	1,72			1,72
iv)	6.5% Andhra Pradesh State					
	Development Loan,1989	1979-80	38	•••	•••	38
v)	6.75% Andhra Pradesh State					
	Development Loan, 1992	1980-81	5,97	•••	•••	5,97
vi)	7% Andhra Pradesh State		,			,
	Development Loan,1993	1981-82	13,95	•••	•••	13,95
vii)	8.25% Andhra Pradesh State		,			,
	Development Loan, 1995	1983-84	3,35	•••	•••	3,35
viii)	7.5% Andhra Pradesh State		-,			2,22
	Development Loan, 1997	1982-83	14,15	•••		14,15
ix)	9.75% Andhra Pradesh State		- 1,		•••	- 1,
2.1)	Development Loan, 1998	1985-86	3,82	•••	4	3,78
x)	9% Andhra Pradesh State	1702 00	3,02	•••	•	3,70
11)	Development Loan, 1999	1984-85	3,05	•••		3,05
xi)	11% Andhra Pradesh State	1701 03	3,03	•••	•••	3,03
AI)	Development Loan, 2001	1986-87	4,31			4,31
xii)	11% Andhra Pradesh State	1700 07	7,51	•••		7,31
ЛП)	Development Loan, 2002	1987-88	1,74			1,74
xiii)	12.5% Andhra Pradesh State	1707-00	1,74	•••		1,77
ліі)	Development Loan, 2004	1994-95	8,00		50	7,50
viv)	14% Andhra Pradesh State	1774-73	0,00	•••	30	7,50
xiv)	Development Loan, 2005	1994-95	32,05		10,85	21.20
vv)	13.85% Andhra Pradesh State	1994-93	32,03	•••	10,63	21.20
xv)	Development Loan 2006	1996-97				60 (h
:)	13.75% Andhra Pradesh State	1990-97	•••	••••	••••	00 (1
xvi)	Development Loan 2007	1996-97				14,15 (h
Total,	(2) Market loans not bearing int	erest	1,03,31	(-)7,12	11,39	99,55 (i
Total,	101	-	2,13,48,05,07	27,25,86,38	5,29,65,10	2,35,44,26,35

Minus credit is due to transfer of unclaimed balance under 101-02 (i) to MH 0075 - Misc. General Services on completion of retention period of 20 years from the date of maturity.

Please see foot note (e) at Page No.245.

Includes Rs14,75,000 (Rs60,000 relating to 13.85% APSD loan 2006 and Rs14,15,000 relating to 13.75% APSD loan 2007) transferred from (1) Market Loans bearing interest.

## STATEMENT NO.17 - DETAILED STATEMENT OF DEBT AND OTHER INTEREST BEARING OBLIGATIONS OF GOVERNMENT

Descr	iption of Debt	When raised	Balance as on 1st April,2006	Additions during the year	Discharges during the year	Balance as on 31st March, 2007
	(1)	(2)	(3)	(4)	(5)	(6)
				(In Thous	sands of Rupees)	
6003	Internal Debt of the State Government-					
109	Loans from Other Institutions-					
i)	Loans from the Rural					
	Electrification Corporation		1,79,36,02	16,33,48		1,95,69,50
ii)	Loans from Oil Industries					
	Development Board		50,00			50,00
iii)	Loans from Andhra Pradesh State					
	Irrigation Development Corporation					
	Limited		(-)5,52,00(y)			(-)5,52,00(y)
iv)	Loans from Andhra Pradesh Water					
	Resource Development Corporation		6,34,08,85		60,00,00	5,7408,85
v)	Loans from Andhra Pradesh Road					
	Development Corporation		(-)2,59,35,00(y)	61,62,96		(-)1,97,72,04(y)
vi)	Loans from Andhra Pradesh Power					
	Finance Corporation		42,52,79,70	2,50,00,00	14,58,26,00	30,44,53,70
vii)	Loans from AP TRANSCO					
	Bonds		(-)16,87,64,40(y)		4,58,56,60	(-)21,46,21,00(y)
viii)	Loans from APCOB					
ix)	Loans from Andhra Pradesh Forest					
	Development Corpration		50,00,00			50,00,00
x)	Loans from State Bank of Hyderabad		1,44,54,24		25,59,78	1,18,94,46
xi)	Loans from APSRRDA Society		19,31,75	1,09,87,78	10,00,00	1,19,19,53
xii)	Loans from State Water and Sanitary					
	Mission		49,26,42	50,00,00		99,2642
Total,	109		33,77,35,58	4,87,84,22	20,12,42,38	18,52,77,42

⁽y) Minus balances are due to misclassification in the initial accounts which are under investigation.

STATEMENT NO.18 - DETAILED STATEMENT OF LOANS AND ADVANCES BY GOVERNMENT

	Head of Account	Balance on 1st April, 2006	Amount advanced during the year	Total	Amount repaid during the year	Balance on 31st March, 2007	Interest received and Cre- dited to Revenue
	(1)	(2)	(3)	(4)	(5)	(6)	
				(In	n Thousands of R	upees)	
	LOANS AND ADVANCES-						
	General Services-						
6075	Loans for Miscellaneous						
	General Services-						
	Other Loans						
1)	Loans to Public Sector						
	Undertakings for	1		1	21500	( ) 40 25	
•••	implementation of VRS	1,66,63	•••	1,66,63	3 2,15,00	(-)48,370	(y)
11)	Loans to Andhra Pradesh	20.52		20.52		20.52	
•••	Beverages Corporation	20,52	•••	20,52		20,52	•••
111)	Loans to Public Sector Under-			1.54.00		1.5000	
	takings for implementing VRS	1,56,80	•••	1,56,80		1,56,80	
1V)	Other Items	37,40	•••	37,40	50,53	(-)13,130	(y)
	Total, 800	3,81,35		3,81,35	2,65,53	1,15,82	
	Total,6075	3,81,35		3,81,35	2,65,53	1,15,82	
	Total, A.General Services	3,81,35		3,81,35	2,65,53	1,15,82	
В.	Social Services-						
6202	Loans for Education, Sports,						
	Art and Culture -						
01	General Education-						
202	Loans to Hyderabad						
	Public School	2,00,00		2,00,00		2,00,00	
	Total, 202	2,00,00		2,00,00	)	2,00,00	
202	Hairransity and Highan						
203	University and Higher						
:)	Education	m a 1					
1)	Loans to Students under Natio			6 50 00	`	6 50 00	
::/	Loan Scholarship Scheme Other items	6,58,80 13,35	•••	6,58,80 13,35		6,58,80 13,35	•••
11)	Outer Items	15,55		15,55		15,55	•••
	Total, 203	6,72,15	•••	6,72,15		6,72,15	

⁽y) Minus balances are due to misclassification in the initial accounts which are under investigation.

	STATEMENT NO.18 - DE Head of Account	Balance on 1st April, 2006	Amount advanced during the year	Total	Amount repaid during the year	Balance on 31st March, 2007	Interest received and Cre- dited to Revenue
	(1)	(2)	(3)	(4)	(5)	(6)	
				(In	n Thousands of R	Rupees)	
	LOANS AND ADVANCES - (	Contd.)					
	Social Services - (Contd.)	. 10 1	(6 11)				
	Loans for Education, Sports, A	rt and Culture	- (Concld.)				
	Technical Education-						
104	Polytechnics-						
	Loans to Andhra Pradesh						
	Industrial Infrastructure	25 71 72		25 71 72		25 71 72	
105	Corporation	35,71,72	•••	35,71,72		35,71,72	•••
105	Engineering/Technical						
	Colleges and Institutes-	72.65		72.65		72.62	
	Loans to Engineering Students	73,65		73,65	2	73,63	•••
800	Other Loans	3,21		3,21	•••	3,21	
	Total, 02	36,48,58		36,48,58	2	36,48,56	
03	Sports and Youth Services-						
	Other Loans-						
i)	Loans to Sports Authority of						
	Andhra Pradesh	1,59,87,52		1,59,87,52	·	1,59,87,52	
ii)	Other items	37		37		37	
	Total, 800	1,59,87,89		1,59,87,89		1,59,87,89	
04	Art and Culture-						
102	Promotion of Arts and Culture	20		20		20	
	Total, 6202	2,05,08,82	•••	2,05,08,82	2	2,05,08,80	33
6210	Loans for Medical and Public						
0210	Health						
01	Urban Health Services-						
	Loans to Public Sector and						
170	other Undertakings	1,19,00,00	59,86,00	1,78,86,00		1,78,86,00	
04	Public Health-	1,17,00,00	37,00,00	1,70,00,00	•••	1,70,00,00	
	Public Health	3		3		3	
	General-	3	•••	3	•••	3	•••
	Other Loans-						
	Loans to Andhra Pradesh						
-)	Medical and Health, Housing						
	and Infrastructure Developmen	t					
	Corporation	93,42,76	2,57,91	96,00,67		96,00,67	
	r	,, . 0	=,0 , ,> 1	20,00,07	•••	, 0,00,07	

	STATEMENT NO.18 - DE Head of Account	Balance on 1st April, 2006	Amount advanced during the year	Total	Amount repaid during the year	Balance on 31st March, 2007	Interest received and Cre- dited to Revenue
	(1)	(2)	(3)	(4)	(5)	(6)	
				(Ir	n Thousands of I	Rupees)	
F.	LOANS AND ADVANCES - (	Contd.)					
В.	Social Services - (Contd.)						
6210	<b>Loans for Medical and Public</b>						
000	Health-(Concld.)						
	Other Loans-						
11)	Loans to Ananthapur Medical College Trust for construction of building and other infrastructure						
	facilities	60,00		60,00		60,00	
iii)	Other items	50		50		50	
	Total, 800	94,03,26	2,57,91	96,61,17	•••	96,61,17	
	Total, 80	94,03,26	2,57,91	96,61,17		96,61,17	
	Total, 6210	2,13,03,29	62,43,91	2,75,47,20	•••	2,75,47,20	
190 i) ii)	Loans for Family Welfare- Loans to Public Sector and other Undertakings - Loans to Andhra Pradesh Medical and Health, Housing and Infrastructure Development Corporation for construction of Buildings Loans to ANMs for purchase of Mopeds Medical and Health, Housing and Infrastructure Development Corporation for providing additional Infrastructure to Primary Health Centres under Best Performance Scheme	36,16,47 5,40,00		36,16,47 5,40,00 1,20,50		36,16,47 5,40,00 1,20,50	
	Total, 190	42,76,97		42,76,97		42,76,97	
	Total, 6211	42,76,97	•••	42,76,97	•••	42,76,97	•••
01	Loans for Water Supply and S Water Supply- Urban Water Supply Programme Loans to Municipalities for repayment of institutional loans	es-		62,88		62,88	

		Balance on 1st April, 2006	Amount advanced during the year	Total	Amount repaid during the year	Balance on 31st March, 2007	Interest received and Cre- dited to Revenue
	(1)	(2)	(3)	(4)	(5)	(6)	
				(In	Thousands of I	Rupees)	
F.	LOANS AND ADVANCES - (C	ontd.)					
В.	Social Services - (Contd.)						
6215	Loans for Water Supply and Sa	nitation-(Concl	ld.)				
190	Loans to Public Sector and other						
	Undertakings-						
(i)	Loans to Hyderabad Metropolitar	1					
	and Sewerage Board for Water						
	Supply Scheme	57,54,93		57,54,93		57,54,93	
(ii)	Loans to Andhra Pradesh						
	Urban Infrastructure		~~ ~~ ~~				
····	Corporation	1,60,64,52	25,00,00	1,85,64,52	••••	1,85,64,52	
(111)	Loans to Twin Cities of Hyderaba	ad					
	and surrounding Municipalities for repayment of loans for						
	Drinking Water Supply	60,15,90		60,15,90		60,15,90	
	Diffiking water Suppry	00,13,90	•••	00,13,90	•••	00,13,90	•••
	Total, 190	2,78,35,35	25,00,00	3,03,35,35		3,03,35,35	
191	Loans to Local Bodies and Municipal Corporations etc. Loans to Municipalities and						
	Municipal Corporations	18,45,34		18,45,34		18,45,34	
	Total, 01	2,97,43,57	25,00,00	3,22,43,57		3,22,43,57	
02	Sewerage and Sanitation-						
191	Loans to Local Bodies, Municipalities etc Loans to Municipalities, Municipal Corporations and						
	Other Local Fund Committees	7,95,61		7,95,61		7,95,61	
	Total, 02	7,95,61		7,95,61		7,95,61	
	Total, 6215	3,05,39,18	25,00,00	3,30,39,18	•••	3,30,39,18	
02 190	Loans for Housing- Urban Housing- Loans to Public Sector and Other Undertakings-						
(1)	Loans to Hyderabad Urban Development Authority	1,45,47 (\$)	1	1,45,47		1,45,47	
(ii)	Other items	1,45,47 (\$) 15		1,45,47		1,45,47	
	Total, 190	1,45,62		1,45,62	•••	1,45,62	

Total, 190 1,45,62 ... 1,45,62 (\$) Differs from previous year's closing balance by Rs.1000(decreased) due to rounding.

STATEMENT NO.18 - DETAILED STATEMENT OF LOANS AND ADVANCES BY GOVERNMENT

Head of Account	Balance on 1st April, 2006	Amount advanced during the year	Total	Amount repaid during the year	Balance on 31st March, 2007	Interest received and Cre- dited to Revenue
(1)	(2)	(3)	(4)	(5)	(6)	
			(In	Thousands of I	Rupees)	
F. LOANS AND ADVANCES -	(Contd.)					
B. Social Services - (Contd.)						
6216 Loans for Housing- (Contd.)						
195 Loans to Co-operatives	6,66 (‡	<del>‡</del> )	6,66	42	6,24	
201 Loans to Housing Boards-						
Loans to Andhra Pradesh						
Housing Board	28,73,58		28,73,58		28,73,58	
800 Other Loans						
i) Loans for Construction of						
Houses to Urban Poor	15,87,43		15,87,43		15,87,43	
ii) Loans to individuals under						
MIGH Schemes	53,75		53,75	75	53,00	
iii) Loans to Municipal Corporation	ons					
for Slum Clearance and Sweep						
Housing Scheme	63,36		63,36		63,36	
iv) Loans to Co-operatives under						
LIGH Schemes.	20,21,94		20,21,94	4	20,21,90	
v) Loans to Scheduled Castes	, ,		, ,		, ,	
for construction of houses	2,65,00		2,65,00		2,65,00	
vi) Loans to AP Urban						
Development and Housing						
Corporation for construction						
of Houses under other						
Housing Schemes	2,50,00		2,50,00		2,50,00	
vii) Other items	32,13		32,13		32,13	•••
Total, 800	42,73,61	•••	42,73,61	79	42,72,82	
Total, 02	72,99,47	•••	72,99,47	1,21	72,98,26	
03 Rural Housing-						
190 Loans to Public Sector and						
other undertakings-						
Loans to Andhra Pradesh						
Housing Corporation	21,04,63,17	5,07,33,64	26,11,96,81		26,11,96,81	
800 Other Loans	1,39		1,39		1,39	
Total, 03	21,04,64,56	5,07,33,64	26,11,98,20	•••	26,11,98,20	
80 General-						
190 Loans to Public Sector and						
Other Undertakings-						
i) Loans to Andhra Pradesh State	•					
Police Housing Corporation	5,37,84,61	40,13,56	5,77,98,17	3,15,65,90	2,62,32,27	

^(#) Differs from previous year's closing balance by Rs1,000(increased) due to rounding.

.

STATEMENT NO.18 - DETAILED STATEMENT OF LOANS AND ADVANCES BY GOVERNMENT

Head of Account	Balance on 1st April, 2006	Amount advanced during the year	Total	Amount repaid during the year	31st March, 2007	Interest received and Cre- dited to Revenue
(1)	(2)	(3)	(4)	(5)	(6)	
			(In	Thousands of F	Rupees)	
F. LOANS AND ADVANCES - (C	Contd.)					
B. Social Services - (Contd.)						
6216 Loans for Housing-(Concld.)						
ii) Loans to Visakhapatnam Urban						
Development Authority	64,47		64,47		64,47	
iii) Loans to Amaravathi Seema						
Urban Development Authority	1,03,58		1,03,58		1,03,58	
iv) Loans to HUDA	35,00		35,00		35,00	
v) Loans to AP Medical and Health	1					
Housing and Infrastructure	0.1607		0.16.25		0.16.25	
Development Corporation	9,16,35	•••	9,16,35		9,16,35	•••
vi) Loans for modernisation of Fire Services Administration	( 50 00		6.50.00		C 50 00	
vii) Other items	6,50,00	•••	6,50,00	•••	6,50,00	•••
VII) Other Items		•••				
Total, 190	5,55,54,01	40,13,56	5,95,67,57	3,15,65,90	2,80,01,67	•••
195 Loans to Co-operatives-	3		3		3	
201 Loans to Housing Boards-						
Loans to Andhra Pradesh						
Housing Board	5,38,60		5,38,60		5,38,60	
800 Other loans						
i) Loans to individuals under						
Subsidised Industrial Housing						
Schemes	85,46		85,46		85,46	
ii) Other Items	(-)6,62(y)		(-)6,62		(-)6,62(y	/)
Total, 800	78,84	•••	78,84	•••	78,84	•••
Total, 80	5,61,71,48	40,13,56	5,61,71,48	•••	5,61,71,48	
Total, 6216	27,39,35,51	5,47,47,20	32,86,82,71	3,15,67,11	29,71,15,60	1,27,39
6217 Loans for Urban Development						
01 State Capital Development-						
191 Loans to Local Bodies, Corporati	ions etc					
i) Loans to Hyderabad Urban	.0115 000.					
Development Authority	5,46,85		5,46,85		5,46,85	
ii) Loans to Municipal Corporation		•••	2,10,03		5,10,05	•••
of Hyderabad	4,36,00		4,36,00		4,36,00	
iii) Loans to Bhagyanagar Urban	.,50,00	•••	1,50,00		1,50,00	•••
Development Authority	70,50		70,50		70,50	
Total, 191	10,53,35	***	10,53,35	•••	10,53,35	•••
Total, 01	10,53,35		10,53,35		10,53,35	

⁽y) Minus balance is due to misclassification in the initial accounts which is under investigation.

STATEMENT NO.18 - DETAILED STATEMENT OF LOANS AND ADVANCES BY GOVERNMENT

Head of Account	Balance on 1st April, 2006	Amount advanced during the year	Total	Amount repaid during the year	Balance on 31st March, 2007	Interest received and Cre- dited to Revenue
(1)	(2)	(3)	(4)	(5)	(6)	
F. LOANS AND ADVANCES - (Contd.)  B. Social Services - (Contd.)  6217 Loans for Urban Development  03 Integrated Development of Small and Medium Towns-  800 Other Loans-  Loans to Municipalities & Urban	- (Concld.)		(In	Thousands of Ru	upees)	
Development Authorities	26,92,82		26,92,82	5,72	26,87,10	
Total, 800	26,92,82	•••	26,92,82	5,72	26,87,10	•••
Total,03	26,92,82	•••	26,92,82	5,72	26,87,10	•••
<ul> <li>60 Other Urban Development Scher</li> <li>191 Loans to Local Bodies, Corporati</li> <li>i) Loans to Municipalities and Municipal Corporations</li> <li>ii) Loans to Visakhapatnam Town Planning Trust</li> <li>iii) Loans to Visakhapatnam Urban Development Authority</li> </ul>			6,67,16 86,25 16,58		6,67,16 86,25 16,58	
Total, 191	7,69,99		7,69,99		7,69,99	
800 Other Loans- (i) Loans to Municipalities and Municipal Corporations (ii) Loans to Andhra Pradesh Urban Finance and Infrastructure Development Corporn. Limited	2233,65 6,77,03	1,17,53	2233,65 7,94,56	(-)90(x) 	22,34,55 7,94,56	
Total, 800	29,10,68	1,17,53	30,28,21	(-)90	30,29,11	•••
Total, 60	36,80,67	1,17,53	37,98,20	(-)90	37,99,10	•••
Total, 6217	74,26,84	1,17,53	75,44,37	4,82	75,39,55	1,93
6220 Loans for Information and Publicity- 01 Films- 190 Loans to Public Sector and Other Undertakings- Loans to Andhra Pradesh State Film Development Corporation 796 Tribal Area Sub-Plan	5,71,33 9,07	 	5,71,33 9,07		5,71,33 9,07	
Total, 6220	5,80,40	•••	5,80,40	•••	5,80,40	••

⁽x) Minus credit is due to rectification of misclassification of earlier years.

Head of Account	Balance on 1st April, 2006	Amount advanced during the year	Total	Amount repaid during the year	Balance on 31st March, 2007	Interest received and Cre- dited to Revenue
(1)	(2)	(3)	(4)	(5)	(6)	
			(In	Thousands of F	Rupees)	
F. LOANS AND ADVANCES - (	Contd.)					
B. Social Services - (Contd.)	,					
6225 Loans for Welfare of Schedule	ed					
Castes,Scheduled Tribes and Other Backward Classes- 01 Welfare of Scheduled Castes- 190 Loans to Public Sector and Other Undertakings-						
<ul><li>i) Loans to Andhra Pradesh State Housing Corporation</li><li>ii) Loans to Andhra Pradesh Scheduled Castes Co-operative</li></ul>	7,25,31,54		7,25,31,54	i	7,25,31,54	
Finance Corporation	85,68		85,68		85,68	
Total, 190	7,26,17,22		7,26,17,22		7,26,17,22	
<ul> <li>195 Loans to Co-operatives-</li> <li>i) Loans to Andhra Pradesh</li> <li>Scheduled Castes and Scheduled</li> <li>Tribes Co-operative Housing</li> <li>Societies Federation</li> <li>ii) Loans to Andhra Pradesh</li> <li>Scheduled Castes Co-operative</li> </ul>	25,19,29		25,19,29	)	25,19,29	
Finance Corporation  iii) Loans for repayment of Bank  Loans for creating Irrigation	36,15,65		36,15,65		36,15,65	
Facilities	94,67		94,67		94,67	
Total, 195	62,29,61		62,29,61		62,29,61	
800 Other Loans-						
i) Loans to Individuals for purcha	se					
of Agriculture Lands	10,34,87	10,00	10,44,87		10,44,87	
ii) Other items	11,91		11,91		11,91	
Total, 800	10,46,78	10,00	10,56,78	3	10,56,78	
Total, 01	7,98,93,61	10,00	7,99,03,61		7,99,03,61	
02 Welfare of Scheduled Tribes- 190 Loans to Public Sector and Other Undertakings- Loans to Andhra Pradesh Tribal Development Co-op.						
Finance Corporation	15,46,00	3,00,00	18,46,00		18,46,00	
Total, 190	15,46,00	3,00,00	18,46,00	)	18,46,00	

	Salance on 1st April, 2006	Amount advanced during the year	Total	Amount repaid during the year	Balance on 31st March, 2007	Interest received and Cre- dited to Revenue
(1)	(2)	(3)	(4)	(5)	(6)	
F. LOANS AND ADVANCES - (Co B. Social Services - (Contd.) 6225 Loans for Welfare of Scheduled Castes, Scheduled Tribes and Other Backward Classes - (Con			(Ir	n Thousands of I	Rupees)	
195 Loans to Co-operatives-						
i) Loans to Girijan Co-operative						
Corporation	2,77,23		2,77,23		2,77,23	
ii) Other items	38,57		38,57		38,57	
Total, 195	3,15,80		3,15,80		3,15,80	
800 Other Loans- i) Loans for Construction of Domes Requirement Depots, Godowns, etc., (NCDC) ii) Loans to Girijan Co-operatives for augmentation of collection	2,72,30		2,72,30		2,72,30	
of Tree Borne Oilseeds in	4.04.40					
Tribal Areas	1,01,69	•••	1,01,69	•••	1,01,69	•••
iii) Other items	17,24		17,24	•••	17,24	•••
Total, 800	3,91,23		3,91,23		3,91,23	
Total, 02	22,53,03	3,00,00	25,53,03		25,53,03	
03 Welfare of Backward Classes- 190 Loans to Public Sector Undertakings- Loans to Backward Classes Co-operative Finance Corporation 195 Loans to Co-operatives- Loans to Andhra Pradesh Backward Classes Co-operative	n 3,79,00	10,00,00	13,79,00		13,79,00	
Finance Corporation	98,63	•••	98,63		98,63	
Total, 03	4,77,63	10,00,00	14,77,63		14,77,63	
Total, 6225	8,26,24,27	13,10,00	8,39,34,27	•••	8,39,34,27	58
6235 Loans for Social Security and W 01 Rehabilitation- 102 Displaced persons from former	/elfare-					
West Pakistan 103 Displaced persons from former	50,27		50,27	•••	50,27	
East Pakistan	37,19		37,19		37,19	

	Balance on 1st April, 2006	Amount advanced during the year	Total	Amount repaid during the year	Balance on 31st March, 2007	Interest received and Cre- dited to Revenue
(1)	(2)	(3)	(4)	(5)	(6)	
			(In	Thousands of R	Rupees)	
F. LOANS AND ADVANCES	- (Contd.)					
B. Social Services - (Contd.)	,					
6235 Loan's for Social Security and	ì					
Welfare - (Contd.)						
105 Repatriates from Sri Lanka	1,76,40		1,76,40	)	1,76,40	
140 Rehabilitation of Repatriates	-,, -,, -		-,, -,, -,		-,, -,, -	
from other Countries-						
Loans to Repatriates from Burn	na 1,21,91		1,21,91	1	1,21,91	
195 Loans to Co-operative Spinning						
Mills	45,50		45,50		45,50	
202 Other Rehabilitation Schemes-						
i) Irrigation Projects	68,69		68,69		68,69	
ii) Other items	20,00		20,00	)	20,00	
Total, 202	88,69		88,69		88,69	٠
800 Other Loans	2,98	•••	2,98	3	2,98	
Total, 01	5,22,94		5,22,94	1	5,22,94	
02 Social Welfare- 101 Welfare of Handicapped- Loans to Andhra Pradesh Vikalangula Co-operative Corporation 102 Child Welfare	2,81,87 1,68	5,00	2,86,87 1,68		2,86,87 1,68	
789 Special Component Plan for						
Scheduled Castes	7,64	3,50	11,14		11,14	
796 Tribal Area Sub-plan	1,70	1,50	3,20		3,20	)
<ul> <li>800 Other Loans-</li> <li>i) Loans to Andhra Pradesh Indus</li> <li>Infrastructure Corporation for execution of scheme under Hal Million Job Programmes</li> </ul>	f-a- 1,57,19		1,57,19	)	1,57,19	
<ul><li>ii) Loans to Small Scale Industries to relieve unemployment in Twin Cities</li></ul>	1,35,41		1,35,41	l	1,35,41	
iii) Loans to Societies for Training Employment Promotion under	and					
Self Employment Programme	36,42,74		36,42,74	1	36,42,74	· .
iv) Other items	23,16		23,16		23,16	
Total, 800	39,58,50		39,58,50	)	39,58,50	

	Balance on 1st April, 2006	Amount advanced during	Total	Amount repaid during the year	Balance on 31st March, 2007	Interest received and Cre-
		the year				dited to Revenue
(1)	(2)	(3)	(4)	(5)	(6)	
			(Ir	n Thousands of R	Rupees)	
F. LOANS AND ADVANCES - (C	ontd.)					
<b>B.</b> Social Services - (Contd.)						
6235 Loan's for Social Security and						
Welfare - (Concld.)						
60 Other Social Security and Welfare						
Programmes- 800 Other Loans-						
i) Loans to Goldsmiths	1,23,74		1,23,74		1,23,74	
ii) Loans for Special Employment	1,23,74	•••	1,23,74		1,23,74	•••
Programmes-Institutions	6,05,56		6,05,56		6,05,56	
iii) Loans to affected persons on	0,00,00		0,00,00	•••	3,32,23	
account of Public Disturbances	26,23		26,23		26,23	
iv) Other items	17,06		17,06		16,93	
Total, 800	7,72,59		7,72,59	13	7,72,46	
Total, 60	7,72,59		7,72,59	13	7,72,46	
Total, 6235	55,46,92	10,00	55,56,92	13	55,56,79	3
6245 Loans for Relief on account of						
Natural Calamities-						
02 Floods, Cyclones-						
118 Repairs/Replacements of damaged	i					
boats and equipment for fishing-						
Loans to Andhra Pradesh Fisherie	es					
Corporation for repairs of						
damaged boats	1,55,00		1,55,00		1,55,00	
195 Loans to Co-operatives	20,00	•••	20,00	•••	20,00	•••
800 Other Loans						
i) Loans to Sufferers of Natural	2 (1 (2		2 (1 (2		2 (1 (2	
Calamities and Distress Taccavis ii) Loans to Andhra Pradesh State	2,61,63	•••	2,61,63	•••	2,61,63	•••
Electricity Board for restoration						
of Electrical Installations	20,23,88		20,23,88		20,23,88	
iii) Loans to Andhra Pradesh State	20,23,00	•••	20,23,00	•••	20,23,00	•••
Co-operative Bank Limited for						
relief to Handloom Weavers						
affected by adverse Seasonal						

STATEMENT NO.18 - DETAILED STATEMENT OF LOANS AND ADVANCES BY GOVERNMENT

Head of Account	Balance on 1st April, 2006	Amount advanced during the year	Total	Amount repaid during the year	Balance on 31st March, 2007	Interest received and Cre- dited to Revenue
(1)	(2)	(3)	(4)	(5)	(6)	
			(In	Thousands of R	Rupees)	
F. LOANS AND ADVANCES - (0	Contd.)					
B. Social Services - (Contd.)						
6245 Loans for Relief on account of						
Natural Calamities- (Concld.)						
800 Other Loans-						
iv) Loans to Krishna Co-operative						
Central Bank for relief in the						
areas affected by Tidal Wave	28,22	•••	28,22	•••	28,22	•••
v) Loans to Andhra Pradesh State						
Co-operative Central Bank for relief to sufferers of Fire, Floods						
and other Natural Calamities	1,82,12		1,82,12		1,82,12	
vi) Other items	16,81	•••	16,81		16,81	•••
vi) Other items	10,01	•••	10,01		10,01	•••
Total, 800	25,45,70	•••	25,45,70		25,45,70	
Total, 02	27,20,70		27,20,70		27,20,70	
Total, 6245	27,20,70	•••	27,20,70	•••	27,20,70	•••
6250 Loans for Other Social Service	es					
60 Others-						
195 Loans to Co-operatives-						
i) Loans to Labour Co-operative						
Societies	1,06,70		1,06,70	6	1,06,64	
Total, 195	1,06,70		1,06,70	6	1,06,64	
796 Tribal Area Sub-Plan	17,55		17,55		17,55	
800 Other Loans	2,14		2,14		2,14	
Total, 60	1,26,39		1,2639	6	1,26,33	
Total, 6250	1,26,39	•••	1,26,39	6	1,26,33	2
Total, B. Social Services	44,95,89,29	6,49,28,64	51,45,17,93	3,15,72,14	48,29,45,79	1,30,28

Head of Account	Balance on 1st April, 2006	Amount advanced during the year	Total	Amount repaid during the year	Balance on 31st March, 2007	Interest received and Cre- dited to Revenue
(1)	(2)	(3)	(4)	(5)	(6)	
			(In	n Thousands of R	Rupees)	
F. LOANS AND ADVANCE	ES - (Contd.)-					
C. Economic Services-	,					
6401 Loans for Crop Husband	rv					
103 Seeds-	·					
i) Loans for purchase of Seed	ds-					
a) Panchayati Raj Institutions			6,66,96	<u></u>	6,66,96	
b) Cultivators	3,23,95	•••	3,23,95		3,23,95	
c) Public Sector and Other	- , - ,		- , - ,		-, -,	
Undertakings	14,69,18		14,69,18	3	14,69,18	
ii) Loans to Andhra Pradesh S Seeds Development Corpo	State		,,		,, .	
towards Purchase and Supp						
of Seeds	1,94,92,43		1,94,92,43	3	1,94,92,43	
iii) Loans to Andhra Pradesh	-,,,		-,,,	•	-,,,	
OILFED towards purchase	and					
supply of Seeds	1,00,00		1,00,00	)	1,00,00	
iv) Other items	4,33		4,33		4,33	
TV) Guier Reins		•••		,	7,55	•••
Total, 103	2,20,56,85		2,20,56,85		2,20,56,85	
105 Manures and Fertilizers-						
<ul> <li>i) Loans for purchase of Cher Fertilizers-</li> </ul>	mical					
a) Panchayati Raj Institutio	ons 31,56,66		31,56,66	·	31,56,66	
b) Cultivators	22,12,74		22,12,74		22,12,74	
c) Public Sector and Other						
Undertakings	15,13,10		15,13,10		15,13,10	
Total, 105	68,82,50		68,82,50		68,82,50	
107 Plant protection-						
i) Loans for Purchase of Pest	ticides-					
a) Cultivators	20,91		20,91		20,91	
b) Public Sector and other						
Undertakings	1,24,78		1,24,78		1,24,78	
Total, 107	1,45,69		1,45,69		1,45,69	

STATEMENT NO.18 - DETAILED STATEMENT OF LOANS AND ADVANCES BY GOVERNMENT

STATEMENT NO.18 - DI Head of Account	Balance on 1st April, 2006	Amount advanced during the year	Total	Amount repaid during the year	Balance on 31st March, 2007	Interest received and Cre- dited to Revenue
(1)	(2)	(3)	(4)	(5)	(6)	
			(It	n Thousands of F	Rupees)	
F. LOANS AND ADVANCES -	(Contd.)-					
C. Economic Services - (Contd.)						
6401 Loans for Crop Husbandry -	(Contd.)					
109 Commercial Crops-						
i) Loans to ILTD Tobacco Growe						
for redrying of Tobacco, Purch			1 07 20		1 07 20	
of inputs etc.  ii) Loans to A.P.Tobacco Growers	1,87,38	•••	1,87,38	•••	1,87,38	•••
Co-operative Union Ltd.toward						
working capital for purchases of						
Tobacco(UCSS)	4,50,00					
iii) Other items	4,50,00		86		86	
iii) Other items				•••		
Total, 109	6,38,24		6,38,24		6,38,24	
113 Agricultural Engineering-						
i) Loans to Andhra Pradesh Agro	)					
Industries Development						
Corporation for implementing						
VRS package	12,64,05	•••	12,64,05		12,64,05	
ii) Other items	2	•••	2		2	•••
Total, 113	12,64,07		12,64,07		12,64,07	
119 Horticulture and Vegetable Cro						
i) Loans to Andhra Pradesh Co-o	•					
Central Agricultural Developm						
Ltd., to provide credit to farme		`	02.22	92.00	10.16	
replanting programme ii) Other items	93,22 (\$		93,22	,	10,16	•••
ii) Other items	34,19 (#		34,19	•••	34,19	•••
Total, 119	1,27,41		1,27,41	83,06	44,35	

^(#) Differs from previous year's closing balance by Rs.1000(increased) due to rounding.

^(\$) Differs from previous year's closing balance by Rs.1000(decreased) due to rounding.

	alance on 1st April, 2006	Amount advanced during the year	Total	Amount repaid during the year	Balance on 31st March, 2007	Interest received and Cre- dited to Revenue
(1)	(2)	(3)	(4)	(5)	(6)	
			(In	n Thousands of R	upees)	
F. LOANS AND ADVANCES - (Co	ontd.)					
C. Economic Services - (Contd.)						
6401 Loans for Crop Husbandry - (C	oncld.)					
190 Loans to Public Sector and other						
Under takings-						
i) Loans to Andhra Pradesh Agro-						
Industries Development Corpora-						
tion towards Capital cost of						
Machinery	18,95		18,95		18,95	
ii) Other items	3,00	•••	3,00		3,00	•••
Total, 190	21,95		21,95		21,95	
195 Loans for Farming Co-operatives	-					
i) Loans to Co-operative Farming						
Societies	1,65,80		1,65,80	16	1,65,64	
ii) Loans to Andhra Pradesh						
Co-operative Oil Seeds Growers						
Federation Limited	4,20,91		4,20,91		4,20,91	
iii) Other items	11,19		11,19		11,19	
Total, 195	5,97,90	•••	5,97,90	16	5,97,74	
796 Tribal Area Sub-Plan	17,65		17,65	·	17,65	
800 Other Loans-						
i) Loans to Andhra Pradesh State						
Karshak Parishad for conduct of						
Elections to Mandal Karshak						
Parishads	42,49	•••	42,49		42,49	
ii) Loans to individuals for purchase						
of Motorcycles, Bicycles under						
Agriculture Extension Programme			59,26		59,07	
iii) Other items	8,54	•••	8,54		8,54	
Total, 800	1,10,29		1,10,29	19	1,10,10	
Total, 6401	3,18,62,55	•••	3,18,62,55	83,41	3,17,79,14	29

STATEMENT NO.18 - DETAILED STATEMENT OF LOANS AND ADVANCES BY GOVERNMENT

Head of Account	Balance on 1st April, 2006	Amount advanced during the year	Total	Amount repaid during the year	Balance on 31st March, 2007	Interest received and Cre- dited to Revenue
(1)	(2)	(3)	(4)	(5)	(6)	
F. LOANS AND ADVANCES - (0	Contd.)-		(In	Thousands of F	Rupees)	
C. Economic Services - (Contd.)						
6402 Loans for Soil and Water						
Conservation -						
102 Soil Conservation-						
i) Soil Conservation Schemes in						
other areas	1,75,48		1,75,48		1,75,48	
ii) Rainfed Farming Project-						
Individuals	70,63		70,63		70,63	
iii) Other items	15	•••	15		15	
Total, 102	2,46,26		2,46,26		2,46,26	
203 Land Reclamation and Development- Loans to Andhra Pradesh Central Agricultural Developme Bank Ltd., for sanctioning loans to farmers for reclamation of	ent		()21.02	21.00	() 52.02	(v)
Sandcast/Eroded Land	(-)31,93(	y)	(-)31,93	21,09	(-) 53,02	(y)
Total, 6402	2,14,33	•••	2,14,33	21,09	1,93,24	•••
6403 Loans for Animal Husbandry-						
103 Poultry Development	1,91		1,91		1,91	
190 Loans to Public Sector and othe	r					
Undertakings	4,83		4,83		4,83	
195 Loans to Animal Husbandry						
Co-operatives	8,32		8,32		8,32	
<ul><li>800 Other Loans-</li><li>i) Loans to Andhra Pradesh Meat and Poultry Development</li><li>Corporation for implementing</li></ul>						
VRS Scheme.	3,64,33(	(2	3,64,33		3,64,33	
ii) Other items	5,36(†		5,36		5,35	
Total, 800	3,69,69		3,69,69		3,69,68	
Total, 6403	3,84,75	•••	3,84,75	1	3,84,74	•••

⁽y) Minus balance is due to misclassification in the initial accounts which is under investigation.

^(#) Differs from previous year's closing balance by Rs.1000(increased) due to rounding.

^(\$) Differs from previous year's closing balance by Rs.1000(decreased) due to rounding.

STATEMENT NO.18 - DETAILED STATEMENT OF LOANS AND ADVANCES BY GOVERNMENT

Head of Account	Balance on 1st April, 2006	Amount advanced during the year	Total	Amount repaid during the year	Balance on 31st March, 2007	Interest received and Cre- dited to Revenue
(1)	(2)	(3)	(4)	(5)	(6)	
			(Ir	ı Thousands of F	Rupees)	
F. LOANS AND ADVANCES - (Co	ontd.)-					
C. Economic Services - (Contd.)-						
<b>6404 Loans for Dairy Development</b>	- (Concld.)					
102 Dairy Development Projects	7,47		7,47		7,47	
190 Loans to Public Sector and other Undertakings-						
i) Loans to A.P. Dairy Developmen						
Co-operative Federation Limited	15,27,44	7,97,49	23,24,93		23,24,93	
ii) Loans to Chittoor Dairy Co-op						
Milk Products Union Limited	9,26,75		9,26,75	•••	9,26,75	•••
iii) Other items	16,04		16,04		16,04	
Total, 190	24,70,23	7,97,49	32,67,72		32,67,72	
<ul><li>195 Loans to Co-operatives-</li><li>i) Loans to Andhra Pradesh</li><li>Dairy Development Co-operative</li></ul>						
Federation Limited	96,37		96,37		96,37	
ii) Other items	16,39	•••	16,39	•••	16,39	•••
ii) Other items		•••	10,37		10,37	•••
Total,195	1,12,76		1,12,76		1,12,76	
800 Other loans	56		56		56	
Total, 6404	25,91,02	7,97,49	33,88,51	•••	33.88,51	•••
6405 Loans for Fisheries-						
105 Processing, Preservation and						
Marketing	1,83	•••	1,83		1,83	
190 Loans to Public Sector and other						
Undertakings-						
Loans to Andhra Pradesh Fisheri	es					
Development Corporation	1,92,82		1,92,82		1,92,82	
195 Loans to Co-operatives-						
i) Loans to Fishermen's Co-operati						
Societies	2,28,04		2,28,04		2,28,04	
ii) Loans to Andhra Pradesh State						
Co-operative Bank under Cyclon						
Reconstruction Project	2,47,72		2,47,72		2,47,72	

STATEMENT NO.18 - DETAILED STATEMENT OF LOANS AND ADVANCES BY GOVERNMENT

Head of Account	Balance on 1st April, 2006	Amount advanced during the year	Total	Amount repaid during the year	Balance on 31st March, 2007	Interest received and Cre- dited to Revenue
(1)	(2)	(3)	(4)	(5)	(6)	
			(Ir	n Thousands of F	Rupees)	
F. LOANS AND ADVANCES -	(Contd.)-					
C. Economic Services - (Contd.)						
6405 Loans for Fisheries - (Concld.)	)					
195 Loans to Co-operatives-(Concld.	)					
iii) Loans to Andhra Pradesh Co-						
operative Central Agricultural						
Development Bank under Cyclor	ne					
Reconstruction Project	1,15,99		1,15,99	27,07	88,92	
iv) Loans for disbursement of loans						
to Fishermen Co-operatives unde	er					
Shrimp Fish Culture Developme	nt					
Project under World Bank Aid	79,90		79,90		79,90	
v) Other items	8,35		8,35		8,35	
Total, 195	6,80,00		6,80,00	27,07	6,52,93	
800 Other Loans-						
i) Loans to Intensive Development						
of Inland Fish Culture	28,78		28,78		28,78	
ii) Loans to Fishermen Co-operative	e					
Societies	9,27,36		9,27,36		9,27,36	
800 Other Loans-(Concld.)						
iii) Loans for disbursement to the						
private entrepreneur for establish	1-					
ment of Inland Fish Seed Hatche						
(WB Aid) Loans to APCOB	32,00		32,00		32,00	
iv) Loan to provide credit assistance			ŕ		,	
to private entrepreneurs World						
Bank Aided Project Under Shrin	np					
Culture Component/Loans to	•					
APCOB	74,10		74,10		74,10	
v) Loans to Fisheries Co-operative	,		ŕ		,	
Society(NCDC)	6,50,75		6,50,75		6,50,75	
vi) Other items	(-)5,00(5	")	(-)5,00		(-)5,000	(y)
Total, 800	17,07,99		17,07,99		17,07,99	
Total, 6405	25,82,64	•••	25,82,64	27,07	25,55,57	(-)32(z)

⁽y) Minus balance is due to misclassification in the initial accounts which is under investigation.

⁽z) Minus figure is under investigation.

Head of Acc	ount	Balance on 1st April, 2006	EMENT OF LO Amount advanced during the year	Total	Amount repaid during the year	Balance on 31st March, 2007	Interest received and Cre- dited to Revenue
(1)		(2)	(3)	(4)	(5)	(6)	
				(In	Thousands of F	Rupees)	
	ADVANCES - (	ŕ					
	ervices - (Contd.)						
6406 Loans for Fo	orestry and Wild			1.20		1.20	
104 Forestry	1: - C4 141-	1,39		1,39		1,39	•••
	olic Sector and oth	er					
Undertakings							
	dhra Pradesh Fore			20.45		20.45	
Developmen	t Corporation	20,47		20,47	•••	20,47	
Total, 6406		21,86	•••	21,86	•••	21,86	
6407 Loans for Pl	antations-						
60 Others-							
800 Other loans		6,37		6,37		6,37	
Total, 6407		6,37	•••	6,37	•••	6,37	•••
6408 Loans for Fe Warehousin 02 Storage and 190 Loans to Pub Undertakings	g- Warehousing- blic Sector and oth	er 13,60		13,60		13,60	
and Tamarino	operatives- ttoor district Jagga d producers co-ope ociety Limited.	•					
Tirupathi		28,53		28,53		28,53	
ii) Loans to Co-	-						
Marketing So		2,42,00		2,42,00		2,42,00	
	oans to AP MARK						
_	ent of Cotton	3,18,86		3,18,86		3,18,86	
Oil Seeds Gr	oan to AP Co-oper owers Federation of Ground nut oil	for					
Sunflower oi	l for buffer stock	5,00,00		5,00,00		5,00,00	
v) Other items		2,39		2,39	1,35	1,04	
Total, 195		10,91,78		10,91,78	1,35	10,90,43	
Total, 02		11,05,38		11,05,38	1,35	11,04,03	
Total, 6408		11,05,38	•••	11,05,38	1,35	11,04,03	3

	Head of Account	Balance on 1st April, 2006	Amount advanced during the year	Total	Amount repaid during the year	Balance on 31st March, 2007	Interest received and Cre- dited to Revenue
	(1)	(2)	(3)	(4)	(5)	(6)	
				(Ir	n Thousands of I	Rupees)	
F.	LOANS AND ADVANCES - (C	Contd.)-					
	<b>Economic Services - (Contd.)</b>						
	Loans for Co-operation -						
107	Loans to Credit Co-operatives-						
i)	Loans to Co-operative Bank						
	towards non overdue cover	4,98,94 (\$)		4,98,94	3,99	4,94,95	
ii)	Loans to Andhra Pradesh Co- operative Central Agricultural						
	Development Bank	2,,30,43,69	10,60,18	2,41,03,87	6,42	2,40,97,45	
iii)	Loans to Andhra Pradesh State						
	Co-operative Central Bank Ltd	21,50,04		21,50,04		21,50,04	
iv)	Loans to Other Agricultural						
	Development Banks	76,68		76,68		76,68	
v)	Loans to Other Co-operative						
	Credit Institutions	2,54,31	40,00	2,94,31	1,13	2,93,18	
vi)	Loans towards Agriculture						
	Credit Stabilisation Fund	45,28		45,28		45,28	
vii)	Other items	15,36		15,36		15,36	
	Total, 107	2,60,84,30 (\$)	11,00,18	2,71,84,48	11,54	2,71,72,94	
108	Loans to Other Co-operatives-						
	Loans to Processing Co-operatives	es					
1)	for establishment of Processing	CS					
	Plants	1,11,62		1,11,62	60	1,11,02	
(ii	Loans to Co-operatives for cond		•••	1,11,02	00	1,11,02	•••
11)	of Elections	1,67,48		1,67,48		1,67,48	
iii)	Loans to Andhra Pradesh State	1,07,10	•••	1,07,10	•••	1,07,10	•••
111)	Co-operative Rice Mills						
	Federation	40,36		40,.36	2,23	38,13	
iv)	Loan assistance for Integrated	.0,00		.0,.50	2,28	20,12	
	Co-operative Development Proje	ect					
	(NCDC)	12,16,95	22,14,75	34,31,70	1,00,41	33,31,29	
v)	Loans to Weaker Section	, ,	, ,	, ,	, ,	, ,	
	Co-operatives	2,23,07		2,23,07	21	2,22,86	
vi)	Loan assistance to Andhra						
	Pradesh Sahakara Vigyana						
	Samithi Ltd for installation						
	of Computer System(NCDC)	15,99		15,99		15,99	
vii)	Loans to ICDP-Guntur	79,90		79,90		79,90	
viii)	Other items	(-)36(y)	)	(-)36	5,29	5,650	(y)
	Total, 108	18,55,01	22,14,75	40,69,76	1,08,74	39,61,02	

^(\$) Differs from previous year's closing balance by Rs1,000 (decreased) due to rounding.

⁽y) Minus balance is due to misclassification in the initial accounts which is under investigation.

STATEMENT NO.18 - DETAILED STATEMENT OF LOANS AND ADVANCES BY GOVERNMENT

Head of Account	Balance on 1st April, 2006	Amount advanced during the year	Total	Amount repaid during the year	Balance on 31st March, 2007	Interest received and Cre- dited to Revenue
(1)	(2)	(3)	(4)	(5)	(6)	
			(In	Thousands of Ru	pees)	
F. LOANS AND ADVANCES - (C	Contd.)					
C. Economic Services - (Contd.)						
6425 Loans for Co-operation -(Cond	cld.)					
190 Loans to Public Sector and other	r					
Undertakings-						
Margin Money Loans to						
Andhra Pradesh State						
Co-operative Rice Mills						
Federation Limited	94,55		94,55		94,55	•••
796 Tribal Area Sub-Plan	17,39 (#)		17,39		17,39	
Total, 6425	2,80,51,25	33,14,93	3,13,66,18	1,20,28	3,12,45,90	15,58,82
<ul> <li>6435 Loans for other Agricultural Programmes-</li> <li>01 Marketing and Quality Control-</li> <li>195 Loans to Co-operatives</li> <li>i) Loans for Development of</li> </ul>						
Co-operative Marketing ii) Loans to Andhra Pradesh Co-	(-)9,42,93 (y)		(-)9,42,93	(-)10,00,00 (x)	57,07	
operative Marketing Federation	87,88,49	24,18,45	1,12,06,94	54,30,66	57,76,28	
iii) Other items	8,30		8,30		8,30	
Total, 195	78,53,86	24,18,45	1,02,72,31	44,30,66	58,41,65	
Total, 01	78,53,86	24,18,45	1,02,72,31	44,30,66	58,41,65	
Total, 6435	78,53,86	24,18,45	1,02,72,31	44,30,66	58,41,65	•••
6515 Loans for other Rural Deve-						
lopment Programmes-						
101 Panchayati Raj	64	•••	64	•••	64	
102 Community Development	2,41		2,41		2,41	
Total, 6515	3,05	•••	3,05	•••	3,05	10

^(#) Differs from previous year's closing balance by Rs1,000 (increased) due to rounding.

⁽x) Minus credit is due to rectification of misclassification of earlier years.

⁽y) Minus balance is due to misclassification in the initial accounts which is under investigation.

Head of Account	Balance on 1st April, 2006	Amount advanced during the year	Total	Amount repaid during the year	Balance on 31st March, 2007	Interest received and Cre- dited to Revenue
(1)	(2)	(3)	(4)	(5)	(6)	
			(In	n Thousands of F	Rupees)	
F. LOANS AND ADVANCES - (0	Contd.)					
C. Economic Services - (Contd.)						
6701 Loans for Major and Medium						
Irrigation -						
60 Others-						
190 Loans to Public Sector and othe Undertakings-	r					
i) Loans to Andhra Pradesh State			10.44.2=		40.44.0=	
Construction Corporation	10,44,37	•••	10,44,37	•••	10,44,37	•••
ii) Loans to Visakhapatnam	10.70.00		10.70.00		10.70.00	
Industrial Water Supply Scheme	10,70,00	•••	10,70,00	•••	10,70,00	•••
Total, 6701	21,14,37	•••	21,14,37	•••	21,14,37	•••
6702 Loans for Minor Irrigation-						
800 Other Loans-						
i) New Well Subsidy Schemes-						
a) Panchayati Raj Institutions	7,71,55		7,71,55		7,71,55	
b) Cultivators	45,01		45,01		45,01	
ii) Irrigation and Reclamation	,	•	,		,	
a) Panchayati Raj Institutions	34,02		34,02		34,02	
b) Cultivators	1,20,82	•••	1,20,82		1,20,82	
iii) Working Capital Loans-						
Individuals/Cultivators	24,99		24,99		24,99	
iv) Loans to APSIDC-						
1) For execution of schemes						
under RIDF-III	1,04,64,10		1,04,64,10		1,04,64,10	
2) For implementing VRS						
package	26,98,39	•••	26,98,39	•••	26,98,39	
v) Other items	89		89	•••	89	•••
Total, 800	1,41,59,77		1,41,59,77		1,41,59,77	
Total, 6702	1,41,59,77	•••	1,41,59,77		1,41,59,77	
(705 I 6 C 1 A						
6705 Loans for Command Area Development-						
190 Loans to Public Sector and othe	r					
Undertakings-	•					
Loans to Andhra Pradesh State						
Agro-Industries Development						
Corporation	61,31		61,31		61,31	
-						
Total, 6705	61,31	•••	61,31	•••	61,31	•••

Head of Account	Balance on 1st April, 2006	Amount advanced during the year	Total	Amount repaid during the year	Balance on 31st March, 2007	Interest received and Cre- dited to Revenue
(1)	(2)	(3)	(4)	(5)	(6)	
			(In	Thousands of Ri	ipees)	
F. LOANS AND ADVANCES - (	Contd.)					
C. Economic Services - (Contd.)						
6801 Loans for Power Projects-						
190 Loans to Public Sector and						
Other undertakings-						
Loans to APGENCO	88,28,00	•••	88,28,00	•••	88,28,00	
195 Loans to Co-operatives	14,95		14,95		14,95	
201 Hydel Generation-						
Loans to APGENCO	1,78,45		1,78,45		1,78,45	
202 Thermal Power Generation-						
Loans to APGENCO	48,32,77		48,32,77		48,32,77	
205 Transmission and Distribution-						
i) Loans to APTRANSCO	12,82,23,26	19,50,57	13,01,73,83	(-)4,07,68(x)	13,05,81,51	
ii) Loans to APSEB	7,23,40		7,23,40		7,23,40	•••
Total, 205	12,89,46,66	19,50,57	13,08,97,23	(-)4,07,68	13,13,04,91	
789 Special Component Plan for Scheduled Castes-						
Loans to AP TRANSCO	72,96,89		72,96,89	1,08,68	71,88,21	
Total, 789	72,96,89		72,96,89	1,08,68	71,88,21	
796 Tribal Area Sub-Plan-						
i) Loans to Andhra Pradesh State						
Electricity Board	1,22,40,77		1,22,40,77		1,22,40,77	
ii) Loans to AP TRANSCO	14,31,04		14,31,04	6,08,93	8,22,11	
n) Zound to The Trum Dec						
Total, 796	1,36,71,81	•••	1,36,71,81	6,08,93	1,30,62,88	
800 Other Loans-						
Loans to Andhra Pradesh State						
Electricity Board	20,61,97,82	•••	20,61,97,82	2,93	20,61,94,89	
Total, 6801	36,99,67,35	19,50,57	37,19,17,92	3,12,86	37,16,05,06	4,22,08
6851 Loans for Village and Small Industries -						
102 Small Scale Industries-						
i) Loans to Artisans under District						
Industries Centres Programme	1,51,17		1,51,17		1,51,17	

⁽x) Minus debit/credit is due to rectification of misclassification of earlier years.

	Salance on 1st April, 2006	Amount advanced during the year	Total	Amount repaid during the year	Balance on 31st March, 2007	Interest received and Cre- dited to Revenue
(1)	(2)	(3)	(4)	(5)	(6)	
			(In	Thousands of R	Rupees)	
F. LOANS AND ADVANCES - (C	ontd.)					
C. Economic Services - (Contd.)						
6851 Loans for Village and Small						
Industries - (Contd.)						
<ul><li>102 Small Scale Industries-(Concld.)</li><li>ii) Loans to APIDC for setting up o</li></ul>	f					
Bio-Technological Park at	1					
Hyderabad for Small Scale Units						
under approach	3,00,00		3,00,00		3,00,00	
iii) Other items	26,30		26,30		26,30	
,						
Total, 102	4,77,47		4,77,47	•••	4,77,47	•••
103 Handloom Industries-						
i) Loans to Primary Weavers'						
Co-operative Societies	1,09,09		1,09,09		1,09,09	
ii) Loans for Modernisation/Re-						
placement of looms in Primary						
Weavers Co-operatives	1,11,09		1,11,09		1,11,09	
iii) Loans to Dyeing and Processing						
Co-operatives	43,07		43,07		43,07	•••
iv) Loans to APCO for construction						
of Godowns, Showrooms,	14.55	41 17 00	41.21.55		41.21.55	
Handloom Houses, etc. (NCDC)	14,55	41,17,00	41,31,55		41,31,55	•••
v) Loans to Weavers' Co-operative Societies for construction of						
Worksheds	36,45		36,45		36,45	
vi) Loans for Development of	30,43	•••	30,43	•••	30,43	•••
Handlooms -						
Andhra Pradesh State Textile						
Development Corporation	2,59,94		2,59,94		2,59,94	
vii) Loans to Processing Co-operative			31,27		31,27	
viii) Project package scheme	9,67,96		9,67,96		9,67,01	
ix) Other items	55,43		55,43		55,43	
Total, 103	16,28,85	41,17,00	57,45,85	95	57,44,90	
104 Handicraft Industries-						
i) Loans to Andhra Pradesh Handi-						
crafts Development Corporation	49,00		49,00		49,00	
ii) Other items	18,60		18,60		18,60	

STATEMENT NO.18 - DETAILED STATEMENT OF LOANS AND ADVANCES BY GOVERNMENT

	Balance on 1st April, 2006	Amount advanced during the year	Total	Amount repaid during the year	Balance on 31st March, 2007	Interest received and Cre- dited to Revenue
(1)	(2)	(3)	(4)	(5)	(6)	
			(In	n Thousands of H	Rupees)	
F. LOANS AND ADVANCES -	(Contd.)					
C. Economic Services - (Contd.)						
6851 Loans for Village and Small		ontd.)				
105 Khadi and Village Industries	1,48		1,48		1,48	
106 Coir Industries	6,42	•••	6,42	•••	6,42	
107 Sericulture Industries-						
i) Margin Money loan assistance						
to Private Sericulture units und						
National Sericulture Project	29,46	•••	29,46		29,46	
ii) Other items	27,03	•••	27,03	5	26,98	•••
Total, 107	56,49		56,49	5	56,44	
108 Powerloom Industries-						
Loans to Powerlooms in						
Co-operative Societies	89,05		89,05		89,05	
109 Composite Village and Small	ŕ		ŕ		,	
Industries Co-operative-						
i) Loans to Co-operatives for						
improvement of Technique and						
Reorganisational Expenses	56,13		56,13		56,13	
ii) Loans to Industrial Co-operative						
under Rural Industrial						
Co-operatives	1,14,62		1,14,62		1,14,62	
iii) Other items	24,41		24,41		24,41	
Total, 109	1,95,16		1,95,16		1,95,16	
190 Loans to Public Sector and Oth	er					
Undertakings-						
(i) Self Employment Scheme-						
a) Loans to Andhra Pradesh Inc	dustrial					
Infrastructure Corporation	37,33		37,33		37,33	
b) Loans to Andhra Pradesh Sn					•	
Scale Industries Developmen	nt					
Corporation	1,15,77		1,15,77		1,15,77	
Total, 190	1,53,10		1,53,10		1,53,10	

Head of Account	Balance on 1st April, 2006	Amount advanced during the year	Total	Amount repaid during the year	Balance on 31st March, 2007	Interest received and Cre- dited to Revenue
(1)	(2)	(3)	(4)	(5)	(6)	
			(In	n Thousands of I	Rupees)	
F. LOANS AND ADVANCES - (						
C. Economic Services - (Contd.)						
6851 Loans for Village and Small	Industries - (Co	oncld.)				
200 Other Village Industries-						
i) Loans to Entrepreneurs for Man	rgın					
Money for Promotion of Small Industries in Semi-urban and						
Rural Areas	65,00		65,00		65,00	
ii) Other items	39,70		39,70		39,70	•••
ii) Other Items		•••	37,10	•••	37,10	•••
Total, 200	1,04,70		1,04,70		1,04,70	
796 Tribal Area Sub-Plan	4,47		4,47		4,47	
Total, 6851	27,84,79	41,17,00	69,01,79	1,00	69,00,79	9,93
6853 Loans for Non-Ferrous Minimand Metallurgical Industries 60 Other Mining and Metallurgical Industries- 800 Other Loans	-		2		2	
Total, 6853	2	•••	2	•••	2	•••
6855 Loans for Fertilizer Industrie	es-					
190 Loans to Public Sector and othe Undertakings-						
<ul><li>i) Loans to Hyderabad Chemicals and Fertilizers Ltd.</li><li>ii) Andhra Pradesh State Agro</li></ul>	5,28,55		5,28,55		5,28,55	
Industries Development Corporation	11,50		11,50		11,50	
Total, 190	5,40,05		5,40,05		5,40,05	
Total, 6855	5,40,05	•••	5,40,05	***	5,40,05	••

## STATEMENT NO.18 - DETAILED STATEMENT OF LOANS AND ADVANCES BY GOVERNMENT

Head of Account	Balance on 1st April, 2006	Amount advanced during the year	Total	Amount repaid during the year	Balance on 31st March, 2007	Interest received and Cre- dited to Revenue
(1)	(2)	(3)	<b>(4)</b>	(5)	(6)	
			(In	n Thousands of I	Rupees)	
F. LOANS AND ADVANCES - (	Contd.)					
C. Economic Services - (Contd.)						
6858 Loans for Engineering Indus						
60 Other Engineering Industries-						
190 Loans to Public Sector and other	er					
Undertakings-						
i) Loans to Andhra Pradesh Scoot	ters					
Limited	5,97,70		5,97,70		5,97,70	
ii) Loans to Republic Forge						
Company Limited	13,77,03		13,77,03	•••	13,77,03	
iii) Loans to Hyderabad Allwyn						
Limited	51,23,10		51,23,10		51,23,10	
iv) Working Capital Loans-						
1. M/s Voltas Limited	2,00,00		2,00,00		2,00,00	
2. Allwyn Auto Ltd	33,45,05		33,45,05		33,45,05	
3. Allwyn Watches Ltd	38,83,57	50,00	39,33,57		39,33,57	
(v) Loans to Andhra Pradesh Heav	У					
Machinery and Engg Limited						
for implementing VRS Package	1,00,00		1,00,00		1,00,00	
vi) Other items	7,33		7,33		7,33	
-						
Total, 190	1,46,33,78	50,00	1,46,83,78		1,46,83,78	•••
Total, 60	1,46,33,78	50,00	1,46,83,78		1,46,83,78	
Total, 6858	1,46,33,78	50,00	1,46,83,78	•••	1,46,83,78	•••
6859 Loans for Telecommunication	ns					
and Electronic Industries-						
02 Electronics-						
190 Loans to Public Sector and other						
Undertakings	2,50		2,50		2,50	
Total, 6859	2,50	•••	2,50	•••	2,50	•••

	STATEMENT NO.18 - DE Head of Account	Balance on 1st April, 2006	Amount advanced during the year	Total	Amount repaid during the year	Balance on 31st March, 2007	Interest received and Cre- dited to Revenue
	(1)	(2)	(3)	(4)	(5)	(6)	
				(Ir	n Thousands of F	Rupees)	
F.	LOANS AND ADVANCES - (C	Contd.)					
	<b>Economic Services - (Contd.)</b>						
6860	<b>Loans for Consumer Industrie</b>	es-					
01	Textiles-						
101	Loans to Co-operative Spinning	Mills-					
	Loans to Co-operative Spinning						
	for repayment of loans obtained						
	from financial institutions	1,20,00		1,20,00		1,20,00	
ii)	Loans to rehabilitation of						
	Co-operative Spinning Mills	1,93,99		1,93,99		1,93,99	
iii)	Loans to Rajahmundry Co-opera	itive					
	Spinning Mills, Rajahmundry	50,50,58		50,50,58		50,50,58	
iv)	Margin Money to Co-operative						
	Spinning Mills	2,41,88	3,25,00	5,66,88		5,66,88	
v)	Loans to Guntakal Co-operative						
	Spinning Mills	1,12,72		1,12,72		1,12,72	
vi)	Loans to Chilakaluripeta and						
	Sircilla Co-operative						
	Spinning Mills	97,25		97,25		97,25	
vii)	Other items	28,79		28,79		28,79	
	Total, 101	58,45,21	3,25,00	61,70,21		61,70,21	
100	Loans to Public Sector and other						
170	Undertakings-						
i)	Loans to Andhra Pradesh State						
1)	Textile Development Corporatio	n 43,18		43,18		43,18	
ii)	Loans to M/s. Sir Silk Mills	13,10	•••	13,10	•••	13,10	•••
11)	Limited	2,54,51		2,54,51		2,54,51	
iii)	Loans to Azamjahi Mills Ltd	1,23,61		1,23,61		1,23,61	
	Loans to Co-operative Spinning	, - , -		, -,-		, -,-	
,	Mills for repayment of loans						
	obtained from financial						
	institutions	56,06		56,06		56,06	
	Total, 190	4,77,36		4,77,36		4,77,36	
	10tal, 170		•••	7,77,50	••••	4,77,30	•••
195	Loans to Co-operatives-						
	Loans to Textile Processing						
	Co-operative Society, Hyderabad						
	for creating processing						
	facility(NCDC)	1,81,39		1,81,39		1,81,39	
	inemity (1.020)						

(1) (2) (3) (4) (5)  (In Thousand  F. LOANS AND ADVANCES - (Contd.)  C. Economic Services - (Contd.)  6860 Loans for Consumer Industries - (Contd.)  03 Leather- 190 Loans to Public Sector and other Undertakings- Loans to Leather Industries	ds of I	(6) Rupees)	
F. LOANS AND ADVANCES - (Contd.) C. Economic Services - (Contd.) 6860 Loans for Consumer Industries - (Contd.) 03 Leather- 190 Loans to Public Sector and other Undertakings-	ds of I	Rupees)	
C. Economic Services - (Contd.) 6860 Loans for Consumer Industries - (Contd.) 03 Leather- 190 Loans to Public Sector and other Undertakings-			
6860 Loans for Consumer Industries - (Contd.) 03 Leather- 190 Loans to Public Sector and other Undertakings-			
03 Leather- 190 Loans to Public Sector and other Undertakings-			
190 Loans to Public Sector and other Undertakings-			
Undertakings-			
-			
Development Corporation of Andhra Pradesh 6,87,76 6,87,76		( 97.7(	
	•••	6,87,76	
195 Loans to Co-operatives 18 18	•••	18	•••
800 Other Loans 19,57 19,57	•••	19,57	•••
Total, 03 7,07,51 7,07,51		7,07,51	
04 Sugar-			
101 Loans to Co-operative Sugar Mills-			
i) Loans to Co-operative Sugar Factories-			
a) Loans for Sugarcane			
Development 13,17,70 13,17,70		13,17,70	
b) Loans for payment of higher		,,.	
	4,05	4,92,94	
c) Loans for repayment of	.,00	.,>=,> .	
financial institutional loan 9,16,94 9,16,94		9,16,94	
ii) Loans to members of Sugar		,,,,	
factories for share capital			
contribution 32,43 32,43		32,43	
iii) Loans for modernisation of		52, 15	
co-operative sugar factories 2,19,17 2,19,17		2,19,17	
iv) Interest-free Loans to Co-operative		2,1>,17	
Sugar Factories for payment of			
Purchase Tax 1,54,27 1,54,27		1,54,27	
v) Interest-free Loans to Sick		1,0 1,27	
Co-operative Sugar Factories 1,07,72 1,07,72		1,07,72	
vi) Assistance to Co-operative		-,,-	
Sugar Factories for			
restructuring 91,83,13 7,00,00 98,83,13		98,83,13	
vii) Loans for rehabilitation of		,,10	
Co-operative Sugar Factories 9,32,58 9,32,58		9,32,58	
viii) Other items 13,07 13,07		13,07	
Total, 101 1,33,74,00 7,00,00 1,40,74,00	4,05	1,40,69,95	

STATEMENT NO.18 - DE	TAILED STAT	TEMENT OF LO	ANS AND AD	VANCES BY G	OVERNMENT	•
Head of Account	Balance on 1st April, 2006	Amount advanced during the year	Total	Amount repaid during the year	Balance on 31st March, 2007	Interest received and Cre- dited to Revenue
(1)	(2)	(3)	(4)	(5)	(6)	
			(Ir	Thousands of Ri	upees)	
F. LOANS AND ADVANCES - (	Contd.)					
C. Economic Services - (Contd.)						
6860 Loans for Consumer Industrie	es - (Concld.)					
04 Sugar - (Concld.)						
190 Loans to Public Sector and other	r					
Undertakings-						
i) Loans to Sugar Factories-						
<ul> <li>a) Interest-free loans for payme</li> </ul>	ent					
of purchase tax	28,34		28,34		28,34	
b) Loans for payment of higher						
Sugar cane price	26,38		26,38		26,38	
ii) Loans to Nizam Sugar Factory						
Limited	2,95,09		2,95,09		2,95,09	
iii) Other items	1,73		1,73		1,73	
Total, 190	3,51,54		3,51,54		3,51,54	
800 Other Loans- Loans to Nizam Sugar Factory for payment of Higher Sugarcan price	e 7,83,00		7,83,00		7,83,00	
Total, 04	1,45,08,54	7,00,00	1,52,08,54	4,05	1,52,04,49	
60 Others -						
206 Distilleries	1,29		1,29		1,29	
200 Districties		•••	1,27	•••	1,27	
Total, 6860	2,17,21,30	10,25,00	2,27,46,30	4,05	2,27,42,25	2
6875 Loans for Other Industries-						
60 Other Industries-						
190 Loans to Public Sector and						
other Undertakings-						
Loans to other Companies	1,41,98,87	7,02,51	1,49,01,38	3,49,00	1,45,52,38	
800 Other Loans-	1, 11, 50, 67	,,02,01	1, 15,01,00	2,12,00	1, 10,02,00	
i) Loans to Andhra Pradesh						
Industrial Development						
Corporation	5,76,00		5,76,00	(-)5,00,00(x)	10,76,00	
ii) Loans to HMWS&SB for	2,70,00	•••	3,70,00	( )2,00,00 (A)	, 10,70,00	•••
providing water for Bio-Tech						
Park and ICICI Knowledge Park	7					
at Turkapally	5,00,00		5,00,00	5,00,00		
ar rannpany	2,00,00	•••	2,00,00	2,00,00	••••	•••

⁽x) Minus credit is due to rectification of misclassification of earlier years.

Head of Account	Balance on 1st April, 2006	Amount advanced during the year	Total	Amount repaid during the year	Balance on 31st March, 2007	Interest received and Cre- dited to Revenue
(1)	(2)	(3)	(4)	(5)	(6)	
F. LOANS AND ADVANCES - (C	'ontd )		(In	Thousands of F	Rupees)	
C. Economic Services - (Contd.)	, one of					
6875 Loans for Other Industries-(Co	oncld.)					
800 Other Loans-(Concld.)						
iii) Loans to APIIC for						
establishment of APSEZ	1,00,00,00	•••	1,00,00,00	30,27,01	69,72,99	•••
Total, 800	1,10,76,00		1,10,76,003	30,27,01	80,48,99	
Total, 60	2,52,74,87	7,02,51	2,59,77,38	33,76,01	2,26,01,37	
Total, 6875	2,52,74,87	7,02,51	2,59,77,38	33,76,01	2,26,01,37	•••
Minerals- 01 Loans to Industrial Financial Institutions- 190 Loans to Public Sector and other Undertakings-						
i) Loans to Andhra Pradesh Industr						
Development Corporation	14,04,42		14,04,42	3,98	14,00,44	•••
<ul><li>ii) Loans to Andhra Pradesh State</li><li>Financial Corporation</li></ul>	12,60,62		12,60,62	47	12,60,15	
Total, 190	26,65,04		26,65,04	4,45	26,60,59	
800 Other Loans - Interest Free Sales Tax Loans						
under State Incentive Schemes	8,01,63		8,01,63	36,42	7,65,21	
Total, 01	34,66,67		34,66,67	40,87	34,25,80	
Total, 6885	34,66,67	•••	34,66,67	40,87	34,25,80	•••
7052 Loans for Shipping- 60 Others- 800 Other Loans- Loans for construction of Mechanised Sailing Vessels- Other Ports	31,84		31,84		31,84	
Total, 7052	31,84		31,84		31,84	

F	Head of Account	Balance on 1st April, 2006	Amount advanced during the year	Total	Amount repaid during the year	Balance on 31st March, 2007	Interest received and Cre- dited to Revenue
	(1)	(2)	(3)	(4)	(5)	(6)	
				(Ir	n Thousands of I	Rupees)	
F. L	OANS AND ADVANCES - (	Contd.)					
	Conomic Services - (Contd.)						
	oans for Civil Aviation-						
	oans to Public Sector and						
	ther undertakings-						
	oans to Andhra Pradesh						
	ndustrial Infrastructure						
	Corporation Limited	85,58,11	17,69,41	1,03,27,52		1,03,27,52	
	Other Loans-						
	oans to Airports Authority						
	f India for expansion of						
V	ijayawada Airport	4,00,00	•••	4,00,00	•••	4,00,00	•••
Т	Total, 7053	89,58,11	17,69,41	1,07,27,52	•••	1,07,27,52	••
7055 L	oans for Road Transport-						
	oans to Public Sector and						
	Other Undertakings-						
	oans to APSRTC	1,06,00,00	22,26,72	1,28,26,72		1,28,26,72	
195 L	oans to Co-operatives	3,17		3,17		3,17	
	1						
Т	Total, 7055	1,06,03,17	22,26,72	1,28,29,89	•••	1,28,29,89	•••
7425 L	oans for other Scientific						
R	Research-						
800 C	Other Loans -						
04 L	oans to A.P. Pollution Control						
В	Soard	23,41		23,41		23,41	
Т	otal, 7425	23,41	•••	23,41	•••	23,41	•••
7465 L	oans for General Financial						
a	nd Trading Institutions-						
101 G	General Financial Institutions-						
L	oans to Andhra Pradesh State						
F	inancial Corporation	35,00		35,00		35,00	
102 T	rading Institutions	9		9		9	

STATEMENT NO.18 -						
Head of Account	Balance on 1st April, 2006	Amount advanced during the year	Total	Amount repaid during the year	Balance on 31st March, 2007	Interest received and Cre dited to Revenue
(1)	(2)	(3)	(4)	(5)	(6)	
			(In	Thousands of I	Rupees)	
F. LOANS AND ADVANCES						
C. Economic Services - (Conte	1.)					
7475 Loans for Other General						
Economic Services-						
103 Civil Supplies -	••					
Loans to Andhra Pradesh Civ			40.40.00		40.40.0	
Supplies Corporation	19,42,00		19,42,00	•••	19,42,00	)
190 Loans to Public Sector and o	ther					
Undertakings						
Loans to Andhra Pradesh Ess						
Commodities Corporation	4,31	•••	4,31	•••	4,31	l
195 Loans to Co-operatives-						
Loans to Consumer Co-opera						
Societies	2,64,18	•••	2,64,18	72	2,63,40	ó
800 Other Loans						
i) Loans to Centre for						
Economics and Social Studies	3,66	•••	3,66	•••	3,60	5
Total, 800	3,66		3,66		3,66	
Total, 7475	22,14,15	•••	22,14,15	72	22,13,43	•••
Total, C. ECONOMIC SERVICES	55,12,69,61	1,83,72,08	56,96,41,69	84,19,38	56,12,22,31	1,13,06,32
7610 Loans to Government						
Servants, etc						
201 House Building Advances	1,57,01,07	25,90,79	1,82,91,86	26,52,51	1,56,39,35	91,90,30
202 Advances for Purchase of	-,- , , , -, , ,	, _, _,, _,	-,,,	,,-	-,,,	, -,, -,
Motor Conveyances	11,07,27	5,02,30	16,09,57	4,26,38	11,83,19	30,19
203 Advances for purchase of	, ,	, ,	, ,	, ,	, ,	ĺ
other Conveyances	1,38	4,28	5,66	5,08	58	26,50
204 Advances for purchase of	,	,	,	,		ĺ
Computers	1,75,21	52,28	2,27,49	70,66	1,56,83	
800 Other Advances	30,48,33	42,19,11	72,67,44	37,22,03	35,45,41	34,48
		, - ,	. , . ,		, -,	
Total, 7610	2,00,33,26	73,68,76	2,74,02,02	68,76,66	2,05,25,36	92,81,47
7615 Miscellaneous Loans-						
200 Miscellaneous Loans	6,32		6,32		6,32	
Total, 7615	6,32	•••	6,32	•••	6,32	33,90
Total F. LOANS AND ADVANCES	1,02,12,79,83	9,06,69,48	1,11,19,49,31	4,71,33,71	1,06,48,15,60	1,14,36,60

## The following are the details of Loans disbursed for Plan purposes :

Sl. No.	M	ajor Head of Account	Amount
			(In Thousands of Rupees)
1.	6210	Loans for Medical and Health	2,57,91
2.	6216	Loans for Housing	6,31,50
3.	6225	Loans for Welfare of Scheduled Castes,	
		Scheduled Tribes and Other Backward Classes	13,10,00
4.	6235	Loans for Social Security and Welfare	10,00
5.	6404	Loans for Dairy Development	7,97,49
6.	6425	Loans for Co-operation	33,14,93
7.	6435	Loans for Other Agricultural Programmes	24,18,45
8.	6801	Loans for Power Projects	19,50,57
9.	6851	Loans for Village & Small Industries	41,17,00
10.	6858	Loans for Engineering Industries	50,00
11.	6860	Loans for Consumer Industries	10,25,00
12.	6875	Loans for Other Industries	7,02,51
13.	7053	Loans for Civil Aviation	17,69,41
		Total, Loans and Advances (Plan)	1,83,54,77

### STATEMENT NO.19 - STATEMENT SHOWING DETAILS OF EARMARKED BALANCES A. SINKING FUND

#### 8222 SINKING FUNDS 01. Appropriation for reduction or avoidance of Debt 101 Sinking Funds

Thousands of Rupees)	(In Tho	isands of Rupees)
11,54,08,64	Amount transferred to Miscellaneous	
	Government Account	
2 12 10 60	1 1	2 20 21
2,13,48,60	~	2,39,21
		•••
91,56,14	Balance as on 31st March,2007(A)	14,56,74,17
14,59,13,38	Total	14,59,13,38
	(A) Cash	78,53,69
	Investments	13,78,20,48
on wise details of the trops	TOTAL	14,56,74,17
	2,13,48,60 91,56,14 14,59,13,38	Amount transferred to Miscellaneous Government Account Advance interest paid on purchase of securities Loss on sale of securities 91,56,14  14,59,13,38  Total  (A) Cash Investments

oan wise details of the transactions are given in Affilexure

#### 02 Sinking Fund - Investment Account 101 Sinking Fund - Investment Account

Balance as on 1st April,2006	(In Thousands of Rupees) 10,77,01,14	(In Thous	sands of Rupees) 7,31
Purchase of Securities	3,01,26,65	Loss on sale of securities	
Balance available with Reserve Bank of India in Consolidated		Amount withdrawn from Consolidated Sinking Fund Current Account for	
Sinking Fund Current Account after purchase of securities	66	purchase of securities	66
Rectification of misclassification	01	Rectification of misclassification of loss of sale of securities of 2004-05	
loss of sale of securities of 2004-		Balance as on 31st March, 2007	13,78,20,48 (a)
TOTAL	13,78,28,45	TOTAL	13,78,28,45

(Loan wise details of the transactions are given in Annexure-II)

 $⁽a) \ \ Includes \ Rs \ 0.01 \ thousands \ under \ Consolidated \ Sinking \ Fund \ Current \ Account \ with \ Reserve \ Bank \ of \ India.$ 

### STATEMENT NO.19 - STATEMENT SHOWING DETAILS OF EARMARKED BALANCES B. OTHER FUNDS

(In Thousands of Rupees) Name of the Reserve Fund Balance as on 31st March,2007 Balance as on 1st April,2006 Cash **Investments Total** Cash **Investments** Total **(1) (2) (3) (4) (5) (7) (6)** 8115 Depreciation/Renewal Reserve Funds-103 Depreciation Reserve Funds-Government Commercial Departments and Undertakings 19,15,75 19,15,75 19,15,75 19,15,75 **Total, 8115** 19,15,75 19,15,75 19,15,75 19,15,75 8121 General and Other Reserve Funds-115 Natural Calamities Unspent Margin Money Fund (-)51(-)51(-)51(-)51(y)117 Employees Welfare Fund (Andhra Pradesh State) 16,97,68 16,97,68 18,41,57 18,41,57 **Total, 8121** 16,97,17 16,97,17 18,41,06 18,41,06 ••• ... 8226 Depreciation/Renewal Reserve Fund-101 Depreciation Reserve Funds of Government Commercial Departments/Undertakings 90 17,73,35 17,74,25 18,04,99 18,04,99 102 Depreciation Reserve Funds of Government Non-Commercial Departments. 34,07 34,07 34,07 34,07 **Total**, 8226 18,07,42 90 18,08,32 18,39,06 18,39,06 8229 Development and Welfare Funds-101 Development Funds for Educational Purposes 64,17 64,17 64,17 64,17 103 Development Funds for Agricultural Purposes 3,88,77 3,88,77 3,88,77 3,88,77 106 Industrial Development Funds-Hyderabad Industrial Research and Development Fund 4,38,38 6,78,11 11,16,49 4,39,03 6,78,11 11,17,14 Reserve Fund for Protection of Sugar Industry 34 34 Sericulture Development Fund 53,13 53,13 86,02 86,02 110 Electricity Development Funds-Special Reserve Fund-Electricity 5,86,40 5,86,40 6,38,86 6,38,86

⁽y) Minus balance is due to misclassification during the year which is under investigation.

### STATEMENT NO.19 - STATEMENT SHOWING DETAILS OF EARMARKED BALANCES

#### **B. OTHER FUNDS**

Name of the Reserve Fund	Balanc	ce as on 1st Apri	1,2006	Balance as on 31st March,2007			
	Cash	Investments	Total	Cash	Investments	Total	
(1)	(2)	(3)	(4)	(5)	(6)	(7)	
			(In T	Thousands of R	Cupees)		
8229 Development and Welfare Fund	ds - (Contd.)						
200 Other Development and Welfare Fund-							
Funds for Development	10.06.02	T 00 10	261515	10.22.00	<b>5</b> 00 00	2 < 22 70	
Schemes	19,06,03	7,09,42	26,15,45	19,23,90	7,08,88	26,32,78	
Industrial Plantation Fund	12,50	•••	12,50	12,50	•••	12,50	
Andhra Pradesh State	10.70.70		10.70.70	10.90.50		10.00.50	
Distilleries Andhra Pradesh Distilleries	10,79.70		10,79,70	10,80,50	•••	10,80,50	
Pollution Control Board	1,54,02		1,54,02	1,54,02		1,54,02	
Tollution Collifor Board	1,54,02	•••	1,54,02	1,54,02	•••	1,54,02	
State Renewal Fund	2,31,47,57		2,31,47,57	2,31,46,81		2,31,46,81	
Corpus Fund for upgradation							
of public libraries	3,57,34		3,57,34	3,57,34		3,57,34	
Total, 8229	2,81,88,35	13,87,53	2,95,75,88	2,82,92,26	13,86,99	2,96,79,25	
8235 General and other Reserve Fun	ds-						
101 General Reserve Funds of							
Government Commercial							
Departments/Undertakings	1,77	•••	1,77	1,77	•••	1,77	
102 Zamindari Abolition Fund	2,57		2,57	2,57	•••	2,57	
103 Religious Charitable Endowment			<b>51.05.40</b>	cc 50 10		cc 50 40	
Funds	51,87,48	•••	51,87,48	66,50,40	•••	66,50,40	
107 Ethyl Alcohol Storage Facilities	5.24		5 24	5.24		5.24	
Fund 120 Guarantee Redemption Fund-	5,24	•••	5,24	5,24	•••	5,24	
Investment Account		3,31,62,75	3,31,62,75		3,83,76,19	3,83,76,19	
200 Other Funds-	•••	3,31,02,73	3,31,02,73		3,03,70,17	3,03,70,17	
Krishna Godavari and Pennar							
Delta Drainage Cess Fund	35,97,30		35,97,30	35,97,21	•••	35,97,21	
Security Adjustment Reserve	1,21,26	(-)11,33	1,09,93	1,21,26	(-)11,33(@)	1,09,93	
Total, 8235	89,15,62	3,31,51,42	4,20,67,04	1,03,78,45	3,83,64,86	4,87,43,31	
TOTAL B.OTHER FUNDS	4,25,24,31	3,45,39,85	7,70,64,16	4,42,66,58	3,97,51,85	8,40,18,43	

^(@) Consequent on the reorganisation of States, the balances were provisionally allocated among the successor States, Andhra Pradesh, Maharashtra and Karnataka. The proceeds of the matured securities however were credited to the account of the Government of Andhra Pradesh. Hence, the minus balance. Allocation and transfer of shares of Maharashtra and Karnataka has not yet been made.

#### ANNEXURE-I SINKING FUNDS

(Referred to in Statement No.19 at page 288)

Total

Advance

Interest

Loss on

Sale of

Balance

as on

Amount

transfe-

Interest Gain on

on

Sale of

Description

of Loan

**Balance** 

as on

Amount

appro-

	1st April 2006	priated from Revenue/ Capital	Invest- ments	Securities	\$	paid on Purchase of Secutities	Securities	rred to Misce- llaneous Govt. A/c	31st March 2007
(1)	(2)	(3)	(4)	(5)	(6)	(7)	(8)	(9)	(10)
						(In Thousand	ls of Rupees	·)	
A.For Amortis of Loans- Transfer fro Revenue/Ca Account towards Ger Sinking	om apital								
Fund Total Amor-	11,53,08,97	2,13,48,60	91,56,14		14,58,13,7	1 2,39,2	1		14,55,74,50
tisation	11,53,08,97	2,13,48,60	91,56,14	•••	14,58,13,71	1 2,39,2	1	•••	14,55,74,50
B. For Deprec	iation								
C. For Repayr of Loans fr Life Insu- rance Corpo tion of India	om ora-				99,67	·			99,67
Total for repay ment of loans taken from Lif Insurance Cor	fe								
tion of India	99,67	•••	•••	•••	99,67	•••	•••	•••	99,67
GRAND TOTAL	11,54,08,64	2,13,48,60	91,56,14		14,59,13,3	38 2,39,2	21		14,56,74,17

#### **ANNEXURE-II**

#### SINKING FUND - INVESTMENT ACCOUNT (AMORTISATION)

(Referred to in Statement No.19 at page no.288)

Description	as on 1st April 2006	Purchase of Securities	Adjustmen of excess withdrawn from CSF Current Account	n	Sale of Securi- ties	Loss on sale of Securi- ties	Amount withdrawn from CSF current A/	on 31 March	. 1	Rem Face Value	arks Market Value	
(1)	(2)	(3)	(4)	(5)	(6)	(7)	(8)	(9)	(10	))	(11)	
							(In Tho	usands	of Rupe	es)		
Sinking Fun for Open Market Loans	d 10,77,01,14	3,01,26,65	66	13,78,28,45	7,31		66 13,78,20	),48(B)	12,35,40	),20(z)	12,59,94,66	(*)
									9	5,30	Not known	
TOTAL	10,77,01,14	3,01,26,65	66	13,78,28,45	7,31		66 13,78,20	0,48(B)	12,35,40	,20(z)	12,59,94,66	

⁽B) Includes Rs0.01 thousands under Consolidated Sinking Fund Current Account with Reserve Bank of India.

⁽z) Please see Annexure-III for Security-wise Investment details.

^(*) The market value given here is as on 31st March, 2007 as per the Reserve Bank of India's indicative prices.

ANNEXURE - III

I) STATEMENT SHOWING THE AMOUNTS INVESTED FROM OUT OF SINKING FUND AS ON 31.03.2007

Sl.N	o. Name of the Security	Face Value (In Thousands of Rupees
1.	3% Sind Loan	12,25
2.	3 1/4% Rangoon Port Trust Debentures 1968-78	6,07
3.	5 1/2% Orissa Government Loan 1977	5,00
4.	5 1/2% Orissa Government Loan 1978	5,00
5.	5 1/2% Maharashtra State Development Loan 1977	40,00
6.	5 1/2% Gujarat State Development Loan 1977	10,00
7.	5 3/4% A.P.State Development Loan 1984	7,44
8.	6% Orissa Government Loan 1984	9,54
9.	7% Government of India Loan 2009	2,45,40
10.	11.5% Loan 2015 of Govt.of India (IV issue)	1,00,00
11.	11.5% Government of India Loan 2009	2,94,31
12.	5.69% Government Stock 2018	14,91,50
13.	7.37% Government stock 2014	9,20
		22,35,71
	Less: Share of Maharashtra and Karnataka in respect of items 1 and 2	(-)7,76
	•	22,27,95

### II) STATEMENT SHOWING THE AMOUNTS INVESTED FROM OUT OF CONSOLIDATED SINKING FUND AS ON 31.03.2007

Sl.No.	. Name of the Security	Face Value (In Thousands of Rupees)
	Investments made prior to 2001-2002	
1.	12.25% Government of India Securities 2008 (Interest on CSF re-invested)	2,25,30
2.	11.30% Government of India Securities 2010	18,09,80
3.	11.30% Government of India Securities 2010 (Including interest on CSF re-invested)	97,20
4.	11.30% Government of India Securities 2010 (Including interest on CSF re-invested)	5,26,50
5.	11.40% Government of India Securities, 2008	17,81,60
		44,40,40
	Investments Made in 2001-2002	
6.	11.40% Government of India Securities, 2008	19,64,70
7.	11.30% Government of India Securities, 2010	1,21,60
8.	11.30% Government of India Securities, 2010	1,84,60
9.	11.40% Government of India Securities, 2008	5,17,10
10.	11.40% Government of India Securities, 2008	19,65,20
11.	11.30% Government of India Securities, 2010	18,37,10
12.	11.50% Government of India Securities, 2011	2,03,10
13.	11.50% Government of India Securities, 2011	6,98,10
14.	11.50% Government of India Securities, 2011	10,70
15.	11.50% Government of India Securities, 2011	17,23,20
		92,25,40

Sl.No	. Name of the Security	Face Value (In Thousands of Rupees)
	Investments Made in 2002-2003	
16.	11.50% Government of India Securities, 2011	1,21,70
17.	11.50% Government of India Securities, 2011	21,66,50
18.	11.50% Government of India Securities, 2011	1,99,20
19.	11.50% Government of India Securities, 2011	2,69,80
20.	11.50% Government of India Securities, 2011	80,38,40
21.	7.55% Government of India Securities, 2010	25,81,70
22.	7.55% Government of India Securities, 2010	12,90
23.	7.55% Government of India Securities, 2010	92,60
24.	7.55% Government of India Securities, 2010	7,16,60
25.	7.55% Government of India Securities, 2010	25,03,10
26.	7.55% Government of India Securities, 2010	2,33,20
27.	7.55% Government of India Securities, 2010	3,24,00
28.	9.39% Government of India Securities, 2011	11,40
29.	9.39% Government of India Securities, 2011	3,60
	T	1,72,74,70
30.	Investments Made in 2003-2004 9.39% Government of India Securities, 2011	21,92,20
30. 31.	9.39% Government of India Securities, 2011	1,93,70
31. 32.	9.39% Government of India Securities, 2011	6,09,20
32. 33.	9.39% Government of India Securities, 2011	29,99,20
34.	9.39% Government of India Securities, 2011	2,06,70
3 <del>5</del> .	9.39% Government of India Securities, 2011	2,76,50
36.	9.39% Government of India Securities, 2011	10,70
37.	9.39% Government of India Securities, 2011	27,61,90
38.	9.39% Government of India Securities, 2011	1,86,60
39.	9.39% Government of India Securities, 2011	5,89,30
40.	9.39% Government of India Securities, 2011	2,80,40
41.	7.27% Government of India Securities, 2013	30,05,70
42.	7.27% Government of India Securities, 2013	3,97,20
43.	7.27% Government of India Securities, 2013	2,16,90
44.	7.27% Government of India Securities, 2013	1,14,50
45.	7.27% Government of India Securities, 2013	12,00
46.	7.27% Government of India Securities, 2013	30,86,70
	, , , , , , , , , , , , , , , , , , , ,	$\frac{1,71,39,40}{1,71,39,40}$
	Investments Made in 2004-2005	
47.	7.27% Government of India Securities, 2013	2,07,90
48.	7.27% Government of India Securities, 2013	6,57,00
49.	7.27% Government of India Securities, 2013	37,92,70
50.	7.27% Government of India Securities, 2013	4,30,10
51.	7.27% Government of India Securities, 2013	2,30,90
52.	7.27% Government of India Securities, 2013	. 3,27,00
53.	7.27% Government of India Securities, 2013	4,23,80
54.	7.27% Government of India Securities, 2013	12,80
55.	7.27% Government of India Securities, 2013	40,28,70
56.	7.27% Government of India Securities, 2013	2,39,30
57.	7.27% Government of India Securities, 2013	7,56,20
58.	7.27% Government of India Securities, 2013	39,96,70
59.	7.27% Government of India Securities, 2013	4,53,00
60.	7.27% Government of India Securities, 2013	2,43,20
61.	7.27% Government of India Securities, 2013	3,28,30
62.	7.27% Government of India Securities, 2013	8,06,30
63.	7.27% Government of India Securities, 2013	13,20
64.	7.27% Government of India Securities, 2013	40,82,20
		2,10,29,30

Sl.No.	Name of the Security	Face Value (In Thousands of Rupees
	Investments Made in 2005-2006	
65.	7.27% Government of India Securities, 2013	2,39,80
66.	7.27% Government of India Securities, 2013	7,55,50
67.	7.37% Government of India Securities, 2014	47,51,90
68.	7.37% Government of India Securities, 2014	4,63,50
69.	7.37% Government of India Securities, 2014	2,45,70
70.	7.37% Government of India Securities, 2014	3,38,60
71.	7.37% Government of India Securities, 2014	9,97,50
72.	7.37% Government of India Securities, 2014	13,10
73.	7.37% Government of India Securities, 2014	47,12,20
74.	7.37% Government of India Securities, 2014	4,14,90
75.	7.37% Government of India Securities, 2014	2,36,70
76.	7.37% Government of India Securities, 2014	7,47,20
77.	7.37% Government of India Securities, 2014	4,66,40
78.	7.37% Government of India Securities, 2014	47,91,20
79.	6.72% Government of India Securities, 2014	2,60,40
80.	12.29% Government of India Securities, 2010	7,40
81.	12.29% Government of India Securities, 2010	2,99,10
82.	12.29% Government of India Securities, 2010	
		8,84,70
83.	12.29% Government of India Securities, 2010	11,70
84.	6.35% Government of India Securities, 2020	55,66,50
	Investments Made in 2006 2007	2,62,04,00
05	Investments Made in 2006-2007 6.35% Government of India Securities, 2020	7,40,50
85.	•	· · ·
86.	8.35% Government of India Securities, 2022	2,32,10
87.	7.37% Government of India Securities, 2014	7,70,30
88.	8.35% Government of India Securities, 2022	53,97,70
89.	7.37% Government of India Securities, 2014	4,94,50
90.	7.37% Government of India Securities, 2014	2,04,40
91.	9.39% Government of India Securities, 2011	2,41,60
92.	9.39% Government of India Securities, 2011	69,00
93.	9.39% Government of India Securities, 2011	8,10
94.	7.55% Government of India Securities, 2010	3,46,70
95.	11.40% Government of India Securities, 2008	9,72,00
96.	11.40% Government of India Securities, 2008	12,80
97.	11.40% Government of India Securities, 2008	49,08,20
98.	11.40% Government of India Securities, 2008	6,62,70
99.	12.30% Government of India Securities, 2016	1,72,60
100.	12.30% Government of India Securities, 2016	1,88,70
101.	12.30% Government of India Securities, 2016	5,60,90
102.	12.30% Government of India Securities, 2016	1,52,80
103.	12.30% Government of India Securities, 2016	43,30
104.	12.30% Government of India Securities, 2016	3,81,00
105.	12.30% Government of India Securities, 2016	30,99,00
106.	12.60% Government of India Securities, 2018	9,15,40
100.	12.30% Government of India Securities, 2016	1,99,40
107.	12.30% Government of India Securities, 2016	
	,	57,00
109.	4.88% Government of India Securities, 2008	8,90 7,58,40
110.	4.88% Government of India Securities, 2008	7,58,40
111.	4.88% Government of India Securities, 2008	20
112.	4.88% Government of India Securities, 2008	10,89,60
113.	4.88% Government of India Securities, 2008	14,40
114.	4.88% Government of India Securities, 2008	55,24,80
	Total investments	2,82,27,00
	Statements I + II	12,57,68,15

#### APPENDIX - I

(Referred to in Explanatory Note-4 below Statement No.2 at page No. 39)

### STATEMENT SHOWING INVESTMENTS OF GOVERNMENT AT THE END OF 2004-2005, 2005-2006 & 2006-2007

#### AND THE DIVIDEND/INTEREST RECEIVED THE REFROM DURING THESE YEARS

The total investments of the Government in the share capital of different concerns at the end of 2004-2005, 2005-2006 and 2006-2007 and the dividends and interest received therefrom during these years were as follows:-

	Year	2	2004-2005			2005-2006			2006-2007	
Sl. No.	Nature of Concerns	No. of Concerns	Invest- D ments	Dividend/ interest received	No. of Conce- rns	Invest- ments	Dividend/ interest received			idend/ erest eived
							(In C	Crores of F	Rupees)	
i	Statutory Corporations	4	9,84.86	5 0.76	4	9,84.86		4	9,84.86	152
	Government Companies	48	35,52.19	9 44.59	49	35,81.32	44.74	49	36,13.02	45.77
	Joint Stock Companies	36	34.07	7	36	34.07		36	34.07	
	Co-operative Banks and Societies	(*)	11,02.58	3 0.14	(*)	11,15.64	0.06	(*)	11,44.22	0.11
	Total	88(a)	56,73.70	) 45.49	89(a)	57,15.89	45.88(	b) 89(a)	57,76.17	47.40(c)

^(*) Details awaited from the departments.

⁽a) The figure does not include the number of Co-operative Institutions.

⁽b) The total includes Rs1.08 crore for which details are awaited from the department vide footnote K(ii) of page 227 of Finance Accounts 2005-2006.

⁽c) The total includes Rs22 thousand for which details are awaited from the department vide footnote K(ii) of page 223 of Finance Accounts 2006-2007.

 $\frac{Appendix-II}{(Referred\ to\ in\ paragraph\ 2\ at\ page\ 59)}$  Statement showing items where acceptances of Balances are awaited

ead of Acco		No. of Acceptances	Year from which acceptances awaited	Amount outstanding against the items on 31st March,2007
				(In Lakhs of Rupees)
6215	Loans for Water Supply and Sanitation	4003	1989-90	32,89.00
6216	Loans for Housing	105	2002-03	8,01,05.30
6217	Loans for Urban Development	2003	1984-85	26,29.00
6225	Loans for Welfare of Scheduled Castes,			
	Scheduled Tribes and Other Backward Classes	254	2001-02	5,60,83.73
6404	Loans for Dairy Development	52	1986-87	71.10
6701	Loans for Major and Medium Irrigation	305	1985-86	10,44.49
6851	Loans for Village and Small Industries	24	1991-92	2,48.00
6855	Loans for Fertilizer Industries	28	1991-92	87.11
6858	Loans for Engineering Industries	154	2001-02	1,47,60.06
6859	Loans for Telecommunications &			
	Electronic Industries	5	2001-02	6.60
6860	Loans for Consumer Industries	27	2002-03	6,85.20
6885	Other Loans for Industries and Minerals	12	2002-03	12,75.20
7465	Loans for General Financial and Trading Institution	ons 4	2002-03	72.00

Sl. No	Name of Project	Cost of work and sanction order number	Date of Commence- ment	Target date of completion	Revised costs (if any)	Expendit upto 31-3-20	
HUDC	O Phase-II						
1 Ye	mmiganur	1352.82 (GO Rt No.1035, MA, dt.16-12-1997)	9-9-1996			690.35	Land acquisition is to be finalised.
Plan So	<u>chemes</u>						
1 Ma	andapeta	222.00 (GO Rt.No.1485 dt.27.12.2004)	January, 2005	September 2006		222.00	Completed
2 Ko	vvur	174.00 (GO Rt.No.1485 dt.27.12.2004)	February 2005	September 2007		137.00	Nearing Completion
3 Nio	dadavolu	164.00 (GO Rt.No.1485 dt.27.12.2004)	February 2005	September 2007		130.00	Nearing Completion
4 Ch	irala	830.00 (GO Rt.No.1485 dt.27.12.2004)	26.5.2005	June 2007		745.46	Distribution system will be completed by Oct'07
5 Pal	lawancha	1436.00 (GO Ms.No.66 dt.11.02.2005)	February 2006	December 2007		390.41	Works are under progress.
6 Sir	rcilla	3650.00 (GO Ms.No.7 dt.04.01.2006)	March 2007	March 2008		80.00	Tenders finalized, work to be grounded.
7 Ye	llandu	863.00 (GO Ms.No.7 dt.04.01.2006)	March 2007	March 2008		52.00	Work in progress
8 Gu	intakal	900.00 (GO Ms.No.7 dt.04.01.2006)	November 2006	April 2008		283.00	Work in progress
9 Tao	dipatri	232.00 (GO Ms.No.7 dt.04.01.2006)	27.07.2006	August 2007		198.00	75% work completed and in progress
10 Vil	karabad	1245.00 (GO Ms.No.7 dt.04.01.2006)		December 2008			Tender Stage
11 Bo	dhan	25.00 (GO Ms NO.464 dt.11.04.07)					Work entrusted
12 Ch	ilakaluripeta	277.22 (GO Ms No.463					Estimates under finalisation

Sl. No	Name of Project	Cost of work and sanction order number	Date of Commence- ment	Target date of completion	Revised costs (if any)	Expenditu upto 31-3-200	
13 Pt	uttur	dt.11.04.07 214.85 (GO Ms No.316 dt.11.05.07)					Estimates under finalisation
C.R.F							
at G	onstruction of foot brid Polipalli on river osthani between hittivalasa-Gudivada	ge 197.22 (GO Ms.No.175, T,R&B Dept, dt.10.10.2003)	18.12.03	31.07.05			Work Terminated Balance work tender invited.
ac Si K B	onstruction of bridge cross Pennar at ddhoutam at m 5/2-10 of akarampet to dhoutam road 0 spans of 20 M)	996.10 (GO Ms.No.175, T,R&B Dept, dt.10.10.2003)	30.10.03	31.03.05		597.52	Work is in progress
ac at B	onstruction of HLB cross Taliperu river km 48/8-10 of hadrachalam - handrupatla road 0 spans of 20 M)	636.29 (GO Ms.No.175, T,R&B Dept, dt.10.10.2003)	01.12.03	31.07.05		476.54	Work is in progress
H B K (v 15	nprovements to the urriageway of yderabad-Medak-odhan road from m 147/0 to 157/0 work in km 148/8 to 50/0 and 150/2 to 50/5)	197.22 (GO Ms.No.175, T,R&B Dept, dt.10.10.2003)	14.10.03	03.05.05		93.80	Work is in progress
V: B: B:	nprovements to isakhapatnam- heemunipatnam each Road from m3/0 to 6/0	398.59 (GO Ms.No.175, T,R&B Dept, dt.10.10.2003)	30.10.03	28.09.05		166.10	Work is in progress
ac at N K	onstruction of HLB cross river Sarada Km 3/0 to 3/4 arsingapalloe to ondaparla junction (via anparthi	596.85 (GO Ms.No.175, T,R&B Dept, dt.10.10.2003)	04.11.03				Agreement Concluded
ca K R	nprovements to the urriageway of odad to Ananthagiri oad from 0/0km to 4/8 m in Nalgonda Dist.	97.57 (GO Ms No.28 T,R&B Dept, dt.28.02.2004)	04.06.04	31.08.05		32.52	Work is in progress

SI. No		Cost of work and sanction order number	Date of Commence- ment	Target date of completion	Revised costs (if any)	Expenditu upto 31-3-200	
	Widening and strengthening to Dundigal to Miyapur Road from km 22/0 to km 31/2	198.0508.06.04 (GO Ms No.28 T,R&B Dept, dt.28.02.2004)	31.10.05			66.84	Work is in progress
	Widening and strengthening of the carriage way from km 0/0 to 28/8 of Asifabad to Sirpur Road	198.46 (GO Ms No.28 T,R&B Dept, dt.28.02.2004)	11.03.04	31.08.05		128.74	Work is in progress
	Improvements to the carriageway from km 128/0 to km 141/6 of Bhadrachalam to Chandrupatla Road	197.74 (GO Ms No.28 T,R&B Dept, dt.28.02.2004)	01.06.04	30.09.05		122.61	Work closed due to extremists problems. Balance work to be settled.
	Construction of HLB at Enugapalem on the road Vinukonda to Kopperapadu road Across river Konkeru (7 Spans of 20 M)	197.74 (GO Ms No.28 T,R&B Dept, dt.28.02.2004)	10.05.04			178.62	Work is in progress
	Improvement to the carriageway of Warangal to Karimnagar road From km 0/0 to km 6/0	300.00 (GO Ms No.29 T,R&B Dept, dt.28.02.2004)	28.05.04	30.09.05		198.95	Work is in progress
	Improvement to the carriageway of Tenali to Chandole Road from km 0/0 To km 25/0	200.00 (GO Ms No.29 T,R&B Dept, dt.28.02.2004)	28.05.04	30.09.05		108.53	Work closed due to water in canal
	Improvement to the carriageway of Kurnool to Bellary Road from km 73/0 To km 93/0 (Km 84/0 to 86/7)	200.00 (GO Ms No.29 T,R&B Dept, dt.28.02.2004)	24.04.04			9.19	Work is in progress
	Construction of High Level Bridge across Manjira river on Rudrur – Pothangal road in Nizamabad District	1250.00 (GO Ms No.29 T,R&B Dept, dt.28.02.2004)	30.06.04	30.04.06		443.25	Work is in progress

Sl. No		Cost of work and sanction order number	Date of Commence- ment	Target date of completion	Revised costs (if any)	Expenditu upto 31-3-200	
	Improvements to Shameerpet to Ghatkesar Road from Km.9/6 to 22/6 in Ranga Reddy Dist.	134.00 (GO Ms No.103, T, R&B Dept, dt.23.05.05)	11.09.06	10.09.07		118.76	Work is in progress
	Improvements to Keesara to Turkaplli Road from Km.8/0 to 26/2 in Ranga Reddy Dist.	183.00 (GO Ms No.103, T, R&B Dept, dt.23.05.05)	11.09.06			155.82	Work is in progress
	Improvements to Kushinguda to Ghatkesar Road from Km.0/0 to 14/2 in Ranga Reddy Dist.	117.00 (GO Ms No.103, T, R&B Dept, dt.23.05.05)	11.09.06	10.09.07		97.52	Work is in progress
	Improvements to Sanga Reddy – Nanded-Akola Road from Km.30/0 to 33/0 for W/S to 4 lane and From Km.34/0 to 36/0 Widening to 4 lane in Jogipet Town Limit	183.00 (GO Ms No.103, T, R&B Dept, dt.23.05.05)					Work is in progress
	Improvements to Elakathurthy – Siddipet Road from Km.10/0 to 19/470 (km10/0 to 12/0 and 17/0 to 18/0) Medak Dist.	43.00 (GO Ms No.103, T, R&B Dept, dt.23.05.05)		16.02.06		12.51	Work is in progress
	Improvements to Siddipet – Kistapur Road from Km.0/6 to 7/0 in Medak Dist.	24.00 (GO Ms No.103, T, R&B Dept, dt.23.05.05)		16.02.06		14.17	Work is in progress
	Improvements to Machareddy – Mustabad Siddipet Road from Km.42/0 to 54/3 in Medak Dist.	54.00 (GO Ms No.103, T, R&B Dept, dt.23.05.05)					Work Terminated Balance work tender invited.
	Improvements to Machareddy – Mustabad Siddipet Road from Km.30/0 to 42/0 in Medak Dist.	53.00 (GO Ms No.103, T, R&B Dept, dt.23.05.05)					Work Terminated Balance work tender invited.

SI No		Cost of work and sanction order number	Date of Commence- ment	Target date of completion	Revised costs (if any)	Expenditure upto 31-3-2007	Remarks
	Improvements to Wadlaram –Medak Road from Km.11/5 to 23/8 in Medak Dist.	75.00 (GO Ms No.103, T, R&B Dept, dt.23.05.05)				W	ork is in progress
J	Improvements to ogipet – Ghannpur Road from Km.10/0 to 23/7 in Medak Dist.	81.00 (GO Ms No.103, T, R&B Dept, dt.23.05.05)				W	ork is in progress
	Improvements to Hyderabad-Medak- Bodhan Road from km 119/4 to 122/4 in Nizamabad Dist.	175.00 (GO Ms No. 103 T,R&B Dept, dt.23.05.05)				16.81 W	ork is in progress
	Widening and Strengthening of Carriageway of Dondapadu-NH9 Road from km 0/0 To 20/23	277.00 (GO Ms No. 143 T,R&B Dept, dt 07.07.05)				W	ork is in progress
	Widening and Strengthening of Carriageway of Mallareddyguda- Muktyal Road from Km 0/0 to 14/830	247.00 (GO Ms No.143 T,R&B Dept, dt 07.07.05)				97.93 W	ork is in progress
	Improvement to Callingapatnam- Parlakimidi Road from km 0/0 to 11/0 including culverts and Bridges	150.00 (GO Ms No. 278 T,R&B Dept, dt 16.12.05)				62.80 W	ork is in progress
	Improvements by widening and strengthening of Anakapalli-Chodavara Road from km 0/0 to 12/40 Visakhapatnam District.	300.00 (GO Ms No. 278 T,R&B Dept, m dt 16.12.05)	16.12.05			26.73 A	greement Concluded
	Improvements to Rajahmundry-Kesavar Road (via) Bommuru From km 2/000 to 12/8	T, R&B Dept,	16.12.05			45.00 W	ork is in progress
	Widening and Strength ing of Someswaram- Rajahnagaram from km 12/673 to 30/800	nen- 370.00 (GO Ms No 278, T, R&B Dept, dt 16.12.05)	16.12.05			W	ork is in progress

Si		Cost of work and sanction order number	Date of Commence- ment	Target date of completion	Revised costs (if any)	Expenditure Remarks upto 31-3-2007
33	Widening and Strengtheing of Amalapuram-Bobbarlanka Road from Km 57/0 to 60/0	(GO Ms No 278,	16.12.05			46.09 Work is in progress
34	Improvements Tadepalli to Anatapalli road from km 13/500 to 21/640					125.79 Work is in progress
35	Improvements to Badam pudi to Pathipadu road from km 0/0 to 3/0 Correct Nomenclature is Vijayawada-Visakha- patnam road from km 106/10 to 119/205	(GO MS No 278, T,R&B Dept, dt 16.12.05)				33.22 Work is in progress
36	Improvements to road from Mudinepalli to Gundlavalleru from Km 0/0 to 12/0	400.00 (GO Ms No. 278, T, R&B Dept, dt 16.12.05)				37.76 Work is in progress
37	Widening and Strengthening the Existing carriage Way from km 6/2 to 14/7 of NH-9 to Makkapet road via Penuganchiprolu	100.00 (GO Ms No 278, T,R&B Dept, dt 16.12.05)				34.52 Work is in progress
38	Construction of Highlevel bridge at Km 11/2 of V-N-P Road	75.00 (GO Ms No 278, T, R&B Dept, dt 16.12.05)				Work is in progress
39	Improvements to the road from Ozili- Darakastu road from Km 14/0 to 28/0	160.00 (GO Ms No 278, T,R&B Dept, dt 16.12.05)				0.06 Work is in progress
40	Improvements to the MC road to Bay of Bengal from km 0/0 to 20/0	150.00 (GO Ms No 278, T,R&B Dept, dt 16.12.05)				125.87 Work is in progress
41	Improvements to road from Obulam- palle to Mugalamarri from km 0/0 to 9/0	110.00 (GO Ms No 278, T,R&B Dept, dt 16.12.05)				25.20 Work is in progress
42	Improvements to Kadapa-Pulivendula road from km 26/0 to 47/0	600.00 (GO Ms No 278, T,R&B Dept, dt 16.12.05)				101.63 Work is in progress

SI No		Cost of work and sanction order number	Date of Commence- ment	Target date of completion	Revised costs (if any)	Expenditure upto 31-3-2007	Remarks
	Improvements to road from Hindupur to Tumkur via Madakasira from km 15/02to 22/0 and 28/02 to 30/0	260.00 (GO Ms No 278, T,R&B Dept, dt 16.12.05)				8.08 W	ork is in progress
	Widening and strengthening of Kurnool-Bellary Road from km 93/02 To 105/00 (Work reach km 93/0 - 95/1)	200.00 (GO Ms No 278, T,R&B Dept, dt 16.12.05)				59.26 W	ork is in progress
	Construction of Bridge across Kundu River at km 35/2-4 Of Nandyal-Timmana- yunipeta Road	300.00 (GO Ms No 278, T,R&B Dept, dt 16.12.05)				0.49 W	ork is in progress
	Improvements to the road from Kosgi to Tumkimetla from km 0/0 to 19/0 (Correct Nomenclature is Tunikimetla- Narayanaraopet road from km 10/10 to 29/0	200.00 (GO Ms No 278, T,R&B Dept, dt 16.12.05)				W	ork is in progress
	Improvements to Bheemgal-Thumpalli Road from km 0/0 to 27/0 (Working reach km 14/0 to 27/0)	250.00 (GO Ms No 278, T,R&B Dept, dt 16.12.05)				24.25 W	ork is in progress
	Improvements to the road from Kamareddy to Thumpalli from Km 0/0 to 27/8	250.00 (GO Ms No 278, T,R&B Dept, dt 16.12.05)					nders under nalisation
	Improvements to Road connecting NH-16 and NH-7 via Donkal Renjerla Velgatoor from km 0/0 to 24/0	550.00 (GO Ms No 278, T,R&B Dept, dt 16-12-05)				46.32 W	ork is in progress
	Improvements to Nizamabad-Warni Road from km 15/0 to 30/0	550.00 (GO Ms No 278, T,R&B Dept, dt 16.12.05)				61.05 W	ork is in progress
	Improvements to the road from Pasthapur to Kuppanagar from Km 0/0 to 28/5	275.00 (GO Ms No 278, T,R&B Dept, dt 16.12.05)				80.20 W	ork is in progress

SI No		Cost of work and sanction order number	Date of Commence- ment	Target date of completion	Revised costs (if any)	Expenditur upto 31-3-2007	
52	Widening and Strengthening of State Highway(SH-4) Hyderabad-Bijapur Road from km 8/0 to 25/0	300.00 (GO Ms No 278, T,R&B Dept, dt 16.12.05)				52.51 N	Work is in progress
53	Widening and Strengthening of Carriage way Nereducherla- Janpahad road (25kms)	500.00 (GO Ms No 278, T,R&B Dept, dt 16.12.05)					Agreement to be o be concluded
54	Improvements to road from Miryalguda to peddavura from km 0/0 to 43/0 including reconstruction of bridges at Halia at 16/02 and Thungapadu at 36/8-10 on Miryalgu to peddaguda road	300.00 (GO Ms No 278, T,R&B Dept, dt 16.12.05)				1	Work is in progress
55	Improvements to the road from Mahabubaba Marrepadu from km 0/0 to 23/5	300.00 d-(GO MsNo 278, T,R&B Dept, dt 16.12.05)				187.04 V	Work is in progress
56	Widening of Janagaon Husnabad Road from km 0/0 to 10/0	250.00 (GO Ms No 278, T,R&B Dept, dt 16.12.05)				83.84 V	Work is in progress
57	Improvements to road from Burgampa- had to Eturunagaram from km 15/0 to 65/0	200.00 (GO Ms No 278, T,R&B Dept, dt 16.12.05)				158.29 V	Work is in progress
58	Re-construction of Konavaram Bridge at Km 7/6 of Rajah- Mundry-Gokavaram Road to Muggalla road	90.00 (GO Ms No 278, T,R&B Dept, dt 16.12.05)				29.63 N	Work is in progress
59	Improvements to road from Huzurabad to Parkal from km 0/0 to 23/3	300.00 (GO Ms No 278, T,R&B Dept, dt 16.12.05)				235.55 V	Work is in progress
60	Construction of CD works on Bhimaram Nnnial road from km 24/0-2, km 26/8 to 28/8 km 29/0-2 km 30/2-4(N				20.07.06	72.36 V	Work is in progress

SI No		Cost of work and sanction order number	Date of Commence- ment	Target date of completion	Revised costs (if any)	Expenditure Remarks upto 31-3-2007
61	Improvements to Calingapatnam-Sri- Kakulam-Parvathipuram Road from km 27/2 to 27/4 and 28/4 to 35/0 in Srikakulam District	70.00 (GO Ms No 278, T,R&B Dept, dt 16.12.05)				43.38 Work is in progress
	Improvements to road cheepurupally- Laveru from km 0/0 to 10/0 in Vizianagaram District	250.00 (GO Ms No 278, T,R&B Dept, dt 16.12.05)				50.33 Work is in progress
63	Improvements to Dwarapudi-yanam road from km 25/0 to 31/620	150.00 (GO Ms No 278, T,R&B Dept, dt 16.12.05)	16.12.05			12.33 Work is in progress
64	Improvements to Yelleswaram- Shantashram from Km 0/0 to 15/0	120.00 (GO Ms No 278, T,R&B Dept, dt 16.12.05)	16.12.05			63.45 Work is in progress
65	Improvements to Komarigiripatnam- Samanthakuru road from km 0/0 to 7/040	100.00 (GO Ms No 278, T,R&B Dept, dt 16.12.05)	16.12.05			86.28 Work is in progress
66	Improvements to C.G. Road to Konala Via Kagupadu- Bommidi from km 0/0 to 3/5 and 5/0 to 10/0	100.00 (GO Ms No 278, T,R&B Dept, dt 16.12.05)				40.88 Work is in progress
67	Improvements to Chintaparthi-Kalikiri road via Sakamvaripalle from km 3/8 to 15/3	130.00 (GO Ms No 278, T,R&B Dept, dt 16.12.05)				50.93 Work is in progress
68	Improvements to Rayalapuram-Gandlur Road from km 0/0 to 48.750	750.00 (GO Ms No 278, T,R&B Dept, dt 16.12.05)				80.54 Work is in progress
69	Improvements to road Kalyandurg Madakasira road From km 66/331 To 73/000	250.00 (GO Ms No 278, T,R&B Dept, dt 16.12.05)				115.23 Work is in progress
	Widening and Strengthening of Kurnool-Bellary Road from km 52/0 to 74/0 in	300.00 (GO Ms No 278, T,R&B Dept, dt 16.12.05)				132.30 Work is in progress
	Kurnool District			302		

SI No		Cost of work and sanction order number	Date of Commence- ment	Target date of completion	Revised costs (if any)	Expenditure Remarks upto 31-3-2007	
71	Reconstruction of Major Bridge on road from Hyderabad to Bijapur at km 8/2	300.00 (GO Ms No 278, T,R&B Dept, dt 16.12.05)				45.41 Work is in progress	
72	Improvements to road from km 0/0 to 12/0 of Nellimarla- Ranasthalam in Vizianagaram District	300.00 (GO Ms No 278, T,R&B Dept, dt 16.12.05)				79.73 Work is in progress	
	Reconstruction of Bridge in km 7/2 of Kakinada-Amala- Puram-Narasapuram Ferry road	150.00 (GO Ms No 278, T,R&B Dept, dt 16.12.05)				0.94 Work is in progress	
74	Widening and Strengthening of Rajavarm-Podalada Road from km 0/0 to 31/0	300.00 (GO Ms No 278, T,R&B Dept, dt 16.12.05)	16.12.05			38.23 Work is in progress	
75	Improvements to road from NH-18 at Govt. ITI to C.R.A. Road via ZP Office, Koti Reddy Circle From km 0/0 to 4/100	600.00 (GO Ms No 278, T, R&B Dept, dt 16.12.05)				62.40 Work is in progress	
76	Improvements to road connecting NH-7 to NH16 (via) Vannel(B) Padgal road from km 0/0 to 10/8	220.00 (GO Ms No 278, ) T,R&B Dept, dt 16.12.05)				81.92 Work is in progress	
77	Improvements to the road from Elkathurthy to Siddipet from km 0/0 to 10/0	280.00 (GO Ms No 278, T,R&B Dept, dt 16.12.05)				112.02 Work is in progress	
78	Heavy periodic maintenance to carriage way of Nizamabad-Narsi road from km 4/2 to 6/0 and on Nizama- bad-Warni road from km 0/0 to 0/8 in . Nizamabad District	415.00 (GO Ms No 278, T,R&B Dept, dt 16.12.05)				95.69 Work is in progress	
79	Widening and Strengthening of Carriage way of Medlacheruvu- Chintriyal road from Km 0/0 to 27/645	607.00 (GO Ms No 278, T,R&B Dept, dt 16.12.05)				Work is in progress	

Sl No		Cost of work and sanction order number	Date of Commence- ment	Target date of completion	Revised costs (if any)	Expendit upto 31-3-20	
	Widening and Strengthening of Carriage way of Hyderabad- Srisailam road from km 40/0 to 59/0	150.00 (GO Ms No 278, T,R&B Dept, dt 16.12.05)				113.14	Work is in progress
	Widening and Strengthening of Carriage way of Hyderabad- Srisailam road from Km 59/0 to 77/2	100.00 (GO Ms No 278, T, R&B Dept, dt 16.12.05)					Tender under process
	Widening and Strengthening of Carriage way of Mahabubnagar- Nalgonda road from km 38/0 to 40/0, 52/6 to 60/0 and km 78/5 to 88/0	200.00 (GO Ms No 278, T, R&B Dept, dt 16.12.05)				64.67	Work is in progress
	Improvements to Wanaparthy-jad- cherla road from km 53/8 to 55/5	330.00 (GO Ms No 278, T,R&B Dept, dt 16.12.05)				37.61	Work is in progress
	Improvements to Sangareddy-Nanded- Akola road from km 0/0 to 7/0 (In Appro- priate Reaches)	366.00 (GO Ms No 278, T,R&B Dept, dt 16.12.05)				118.43	Work is in progress
	Improvements to Karimnagar-Kama- Reddy-Yellareddy Road from km 113/4 to 121/0 and from km 97/100 to 99/100, 106/4 to 107/8, 110/6 to 111/8 and 122/8 to 124/4						Work is in progress
	Improvements to Damajipalli-Tadipatri road from km 28/0 to 58/0 in Anantapur Dist.	300.00 (GO Ms No 224, T,R&B Dept, dt 15.11.06)					Work is in progress
	Improvements to Eluru-Kaikaluru road fom km 0/0 to 13/2	224.00 (GO Ms No 46, T,R&B Dept, dt 27.02.07)					Tenders invited
	Improvements to the Road Palakollu-Doddi- Patla Road from km 3/0 to 13/520	400.00 (GO Ms No 46, T,R&B Dept, dt 27.02.07)					Tenders invited

Sl. No		Cost of work and sanction order number	Date of Commence- ment	Target date of completion	Revised costs (if any)	Expenditure upto 31-3-2007	Remarks
	Improvements to Narasaraopet- Sattenapalli road from km 7/0 to 17/0	300.00 (GO Ms No 46, T,R&B Dept, dt 27.02.07)					nders under nalisation
	Improvements to Vankayalapadu- Kodavalivaripalem road from km 0/0 to 9/8	150 (GO Ms No 46, T,R&B Dept, dt27.02.07)					greement to be ncluded
	Improvements to Ollapalem-Vemulapadu Road from km 0/0 To 96/0	200.00 (GO Ms No 46, T,R&B Dept, dt 27.02.07)					greement to be included
	Construction of Bridge across Buckingham Canal Near Chakicherla near Karlapalem and near Alagayapalem villages	230.00 (GO Ms No 46, T, R&B Dept, dt 27.02.07)					timate under ocess
	Improvements to Peda Jagarlamudi- Perimetla road from Km 15/0 to 37/6	220.00 (GO Ms No 46, T, R&B Dept, dt 27.02.07)					timate under ocess
	Improvements to Kazipet-Kamalapuram road from km 0/0 to 14/0	400.00 (GO Ms No 46, T, R&B Dept, dt 27.02.07)				Те	nders invited
	Improvements to Ananthapur-Kalyan- Durgh-Rayadurgh Road from km 46/4 to 97/0	400.00 (GO Ms No 46, T, R&B Dept, dt 27.02.07)				Te	nders invited
	Improvements to Armoor-Nandipet Road (via) Macherla From km 0/0 to 10/0	240.00 (GO Ms No 46, T,R&B Dept, dt 27.02.07)					nders under nalisation
	Widening and strengthening to Nizamabad-Man- Chippa Road from km 0/0 To 14/8 (in Approaches)	200.00 (GO Ms No 46, T, R&B Dept, dt 27.02.07)					nders under nalisation
	Improvements to Mahabubabad- Dornakal Road from km 17/0 to 24/2	100.00 (GO Ms No 46, T, R&B Dept, dt 27.02.07)					response for call

SI		Cost of work and sanction order number	Date of Commence- ment	Target date of completion	Revised costs (if any)	Expenditue upto 31-3-2007	
99	Improvements to Manthani-Rama- Gundam road from Km 1/4 to 14/4	130.00 (GO Ms No 46, T, R&B Dept, dt 27.02.07)					No response for 1st call
100	Improvements to Metpalli-Dharma- Rajupalli road from Km 6/3 to 24/5	300.00 (GO Ms No 46, dt 27.02.07)				?	Tenders stage
101	Improvements to 4 roads in Narayan-khed town limits from km 0/0 to 1/0 13/0 to 15/4, 1/0 to 13/0,1/0 to 2/0 and km 0/0 to 2/0	275.00 (GO Ms No 46, T, R&B Dept, dt 27.02.07)					No response for 1st call
102	Improvements to Zaheerabad to Chincholi road from Km 0/0 to 6/0	150.00 (GO Ms No 46, T, R&B Dept, dt 27.02.07)					No Qualified oidder in 1st call
103	Improvements to Patancheruvu- Malkapur road from km 3/0to 22/5	208.00 (GO Ms No 46, T, R&B Dept, dt 27.02.07)					Agreement to be concluded
104	Improvements to Chandole Bridge to Nizampatnam road From km 0/0 to 14/6	240.00				5	Tenders stage
105	Improvements to the existing carriage way from km 0/0 to 15/0 & 15/5 to 15/6 of Nandigama-Jonnalagadda road in Krishna District	500.00				?	Tenders stage

#### **APPENDIX-IV**

### DETAILS OF ASSETS CREATED OUT OF GRANTS-IN-AID GIVEN TO LOCAL BODIES BY THE STATE GOVERNMENT

Heads &	Act	uals for the	year	Recipient	An	nount recei	ved	Details of	Amount
Description	Plan	Nonplan	Total	Agency	Plan	Nonplan	Total	assets	
								created	

Note: The above Appendix has to be prepared from the certified particulars furnished by the Examiner, Local Fund or the authority designated for the purpose by the State Government.

Although an amount of Rs44,36.00 crore had been spent as against Rs57,30.09 crore provided for during the year 2006-2007 under Revenue Section towards Grants-in-aid to Local Bodies, no information/statement has been received from the competent authority regarding the assets created out of such Grants-in-aid.

APPENDIX - V EXPENDITURE ON SALARIES *ORGANISED BY MAJOR HEADS, DURING THE YEAR 2006-2007

			Actuals for 20	006-2007	
		Non-Plan	Centrally Spon-	Plan	Total
	Heads		sored Schemes		
		Charged	Charged	Charged	
		Voted	Voted	Voted	
			(In Thousands of	Rupees)	
	Expenditure Heads (Revenue Account)-				
A.	General Services-				
(a)	Organs of State-				
2011	State Legislature	11,63			
		19,89,91			20,01,54
2012	Governor	2,30,32	•••		
					2,30,32
2013	Council of Ministers	4,14,89	•••		4,14,89
2014	Administration of Justice	26,21,02	•••	•••	, ,
		1,97,68,13		4,20,95	2,28,10,10
2015	Elections	6,70,74		•••	6,70,74
	Total, (a) Organs of State	28,62,97			
	-	2,28,43,67		4,20,95	2,61,27,59
(1.)	E: 10 :				
(b)	Fiscal Services-				
(ii)	Collection of Taxes on Property and Capital transactions-				
2029	Land Revenue	29,69,73		17,68	29,87,41
2030	Stamps and Registration	45,54,08			45,54,08
	Total, (ii) Collection of Taxes on				
	Property and Capital				
	transactions	75,23,81		17,68	75,41,49
	transactions		•••	17,00	
(iii)	Collection of Taxes on Commodities				
` /	and Services-				
2039	State Excise	1,24,52,16	•••	•••	1,24,52,16
2040	Taxes on Sales, Trade, etc.	1,32,57,12	•••		1,32,57,12
2041	Taxes on Vehicles	25,90,13			25,90,13
2045	Other Taxes and Duties on	,,,,,,,	•••	•••	,,,,,,,
_0.0	Commodities and Services	3,28,88			3,28,88
	Total, (iii) Collection of Taxes on				
	Commodities and Services	2,86,28,29	•••		2,86,28,29

^(*) The figures represent expenditure booked in the accounts under the object head salary.

#### APPENDIX - V EXPENDITURE ON SALARIES ORGANISED BY MAJOR HEADS, DURING THE YEAR 2006-2007

•			Actuals for 20	006-2007	
		Non-Plan	Centrally Spon-	Plan	Total
	Heads		sored Schemes		
		Charged	Charged	Charged	
		Voted	Voted	Voted	
			(In Thousands of	Rupees)	
	Expenditure Heads (Revenue Account	)-(Contd.)			
A.	General Services-(Concld.)				
(b)	Fiscal Services-(Concld.)				
(iv)	Other Fiscal Services-				
2047	Other Fiscal Services	1,67,60		•••	1,67,60
	Total, (iv) Other Fiscal Services	1,67,60			1,67,60
	Total, (b) Fiscal Services	3,63,19,70	•••	17,68	3,63,37,38
(d)	Administrative Services-				
2051	Public Service Commission	6,55,73		•••	6,55,73
2052	Secretariat-General Services	48,98,31	•••	63,28	49,61,59
2053	District Administration	80	•••	•••	, ,
		3,12,92,35	•••		3,12,93,15
2054	Treasury and Accounts				
	Administration	1,09,61,80	•••		1,09,61,80
2055	Police	13,19,91,42			13,19,91,42
2056	Jails	40,52,26	•••	22,86	40,75,12
2058	Stationery and Printing	31,56,11		,	31,56,11
2059	Public Works	94,52,91		•••	94,52,91
2070	Other Administrative Services	76,54,42	•••	73,29	77,27,71
2070	Other Administrative Services		•••	13,49	//,2/,/1
	Total, (d) Administrative Services	6,56,53	•••		
		20,34,59,58		1,59,43	20,42,75,54
	Total, A. General Services	35,19,50	•••		
	20 10 10 10 10 10 10 10 10 10 10 10 10 10	26,26,22,95		5,98,06	26,67,40,51
В.	Social Services-				
(a)	Education, Sports, Art and Culture-				
2202	General Education	49	1677.01		26.00.52.05
2005	m 1 1 1 1 1 1 1 1 1 1 1 1 1 1 1 1 1 1 1	36,21,87,99	16,77,21		36,89,53,87
2203	Technical Education	75,52,88	•••	10,31,24	85,84,12

			Actuals for 2	2006-2007	
	Heads	Non-Plan	Centrally Spon sored Schemes	- Plan	Total
		Charged Voted	<i>Charged</i> Voted	Charged Voted	
			(In Thousands o	of Rupees)	
	Expenditure Heads (Revenue Account)	)-(Contd.)			
B.	Social Services-(Contd.)				
(a)	Education, Sports, art and Culture-(	Concld.)			
2204	Sports and Youth Services	16,53,59		1,61,31	18,14,90
2205	Art and Culture	14,29,45		49,91	14,79,36
	Total, (a) Education, Sports, art	49		•••	
	and Culture	37,28,23,91	16,77,21	63,30,64	38,08,32,25
(b)	Health and Family Welfare-				
2210	Medical and Public Health	7,45,52,54	1,84,94	77,93,36	8,25,30,84
2211	Family Welfare	2,20,19	1,45,58,49	83,18,57	
	Total, (b) Health and Family Welfar	re 7,47,72,73	1,47,43,43	1,61,11,93	10,56,28,09
(c)	Water Supply, Sanitation, Housing				
2215	and Urban Development- Water Supply and Sanitation	30,07,01	7,89,71	59,15,39	97,12,11
2216	Housing	30,07,01	7,09,71	16,68	16,68
2217	Urban Development	8,38,00		2,34,31	10,72,31
	Total, (c) Water Supply, Sanitation				
	Housing and Urban				
	Development	38,45,01	7,89,71	61,66,38	1,08,01,10
(d)	Information and Broadcasting-				
2220	Information and Publicity	23,40,58		56,72	23,97,30
	Total, (d) Information and				
	Broadcasting	23,40,58		56,72	23,97,30

		Actuals for 2006-2007				
	Heads	Non-Plan	Centrally Spon- sored Schemes	Plan	Total	
		Charged	Charged	Charged		
		Voted	Voted	Voted		
			( In Thousands of	Rupees)		
	Expenditure Heads (Revenue Account)	-(Contd.)				
В.	Social Services-(Contd.)					
(e)	Welfare of Scheduled Castes,					
	Scheduled Tribes and Other					
	Backward Classes-(Concld.)					
2225	Welfare of Scheduled Castes,					
	Scheduled Tribes and Other					
	Backward Classes	2,24,86,03	56,89	92,57,05	3,17,99,97	
	Total, (e) Welfare of Scheduled					
	Castes, Scheduled Tribes					
	and Other Backward					
	Classes	2,24,86,03	56,89	92,57,05	3,17,99,97	
<b>(f</b> )	- I - 1 I I - 1 W-16					
` '	Labour and Labour Welfare-	72.06.27		0.55.05	00 (2 12	
2230	Labour and Employment	72,06,27	•••	8,55,85	80,62,12	
	Total, (f) Labour and Labour					
	Welfare	72,06,27		8,55,85	80,62,12	
	-	72,00,27	•••	0,55,05	00,02,12	
(g)	Social Welfare and Nutrition-					
2235	Social Security and Welfare	49,79,71	44,44,71	4,08,87	98,33,29	
2236	Nutrition	1,25	•••	•••	1,25	
2245	Relief on account of Natural	,			,	
	Calamities	58,51	•••		58,51	
		,			,	
	Total, (g) Social Welfare and					
	Nutrition	50,39,47	44,44,71	4,08,87	98,93,05	

			Actuals for	2006-2007	
		Non-Plan	Centrally Spon	ı- Plan	Total
	Heads		sored Scheme		
		Charged	Charged	Charged	
		Voted	Voted (In Thousands of	Voted of Rungas)	
			(In Inousanas e	η καρέες)	
	Expenditure Heads (Revenue Account	t)-(Contd.)			
В.	Social Services-(Concld.)				
(h)	Other Social Services-				
2250	Other Social Services	16,60,64			16,60,64
2251	Secretariat-Social Services	15,41,02		25,63	15,66,65
	Total, (h) Other Social Services	32,01,66	•••	25,63	32,27,29
	Total, B. Social Services	49			
	,	49,17,15,66	2,17,11,95	3,92,13,07	55,26,41,17
C.	Economic Services-				
(a)	Agriculture and Allied Activities				
2401	Crop Husbandry	1,11,60,87	1,83,27	25,02,85	1,38,46,99
2402	Soil and Water Conservation	15,21,38	31,61	•••	15,52,99
2403	Animal Husbandry	1,77,67,38	11,58	84,76	1,78,63,72
2405	Fisheries	18,87,30	7,75	18,80	19,13,85
2406	Forestry and Wild Life	1,21,57,58		3,18,18	1,24,75,76
2425	Co-operation	59,26,33	•••	8,39,46	67,65,79
2435	Other Agricultural Programmes	6,00,47		•••	6,00,47
	Total, (a) Agriculture and Allied				
	Activities	5,10,21,31	2,34,21	37,64,05	5,50,19,57
(b)	Rural Development-				
2501	Special Programmes for Rural				
<i>23</i> 01	Development	1,39,29		56,95	1,96,24
2506	Land Reforms	8,06,23	•••	30,33	8,06,23
2300	Land Keloniis	0,00,23	•••	•••	0,00,23

		Actuals for 2006-2007				
	Heads	Non-Plan	Centrally Spon- sored Schemes	Plan	Total	
		Charged	Charged	Charged		
		Voted	Voted	Voted		
			( In Thousands of	Kupees)		
	Expenditure Heads (Revenue Account)	)-(Contd.)				
C.	Economic Services-(Contd.)					
(b)	Rural Development-(Concld.)					
2515	Other Rural Development					
	Programmes	2,85,46,19		51,73,29	3,37,19,48	
	Total, (b) Rural Development	2,94,91,71	•••	52,30,24	3,47,21,95	
(d)	Irrigation and Flood Control-					
2701	Major and Medium Irrigation	99,09,01		65,63,01	1,64,72,02	
2702	Minor Irrigation	10,79,89	•••	16,09,04	26,88,93	
2705	Command Area Development		59,45	1,07,57	1,67,02	
	Total, (d) Irrigation and Flood					
	Control	1,09,88,90	59,45	82,79,62	1,93,27,97	
(e)	Energy-					
	Power	3,77,19		5,72,99	9,50,18	
2001	1 OWEI		•••			
	Total, (e) Energy	3,77,19		5,72,99	9,50,18	
(f)	Industry and Minerals-					
2851	Village and Small Industries	17,65,18	70,60	28,84,58	47,20,36	
	Industries	17,03,10	70,00	20,01,50	17,20,30	
2002		17,59,14			17,59,31	
2853	Non-Ferrous Mining and	- : ,- : ,- :			- , , - , ,	
	Metallurgical Industries	7,03,40		3,16,64	10,20,04	
	Total, (f) Industry and Minerals					
	Total, (1) moustry and minerals	42,27,72	70,60	32,01,22	74,99,71	

			Actuals for	2006-2007	
	Heads	Non-Plan	Centrally Spon sored Scheme	- Plan	Total
	Ticaus	Charged	Charged	S Charged	
		Voted	Voted	Voted	
			(In Thousands o	of Rupees)	
	Expenditure Heads (Revenue Account	)-(Concld.)			
C.	Economic Services-(Concld.)				
(g)	Transport-				
3051	Ports and Light Houses	5,02,62			5,02,62
3054	Roads and Bridges	10,80,50			10,80,50
3056	Inland Water Transport	8,22		•••	8,22
	Total, (g) Transport	15,91,34			15,91,34
(i)	Science, Technology and				
( )	Environment-				
3435	Ecology and Environment	11,67		8,48	20,15
	Total, (i) Science, Technology				
	and Environment	11,67		8,48	20,15
( <del>;</del> )	Canada Farancia Camina				
(j) 3451	General Economic Services- Secretariat-Economic Services	27.51.06		2.70	27 52 76
3452	Tourism	27,51,06 1,34,42	•••	2,70 19,25	27,53,76 1,53,67
3453	Foreign Trade and Export	1,34,42	•••	19,23	1,33,07
3433	Promotion	76,74			76,74
3454	Census Surveys and Statistics	25,58,55	1,91,93	3,70,46	31,20,94
3456	Civil Supplies	34,10,27	, ,	, ,	34,10,27
3475	Other General Economic Services	8,08,62	•••	16,18	8,24,80
3473	Other General Economic Services	0,00,02	•••	10,10	0,24,00
	Total, (j) General Economic				
	Services	97,39,66	1,91,93	4,08,59	1,03,40,18
	Total, C. Economic Services	17		•••	
		10,74,49,50	5,56,19	2,14,65,19	12,94,71,05
	Total, Expenditure Heads	35,20,16		•••	
	(Revenue Account)	86,17,88,11	2,22,68,14	6,12,76,32	94,88,52,73

		Actuals for 2006-2007				
	Heads	Non-Plan  Charged  Voted	Centrally Sponsored Schemes  Charged  Voted	Plan  Charged  Voted	Total	
			(In Thousands of			
A. 4059	Expenditure Heads (Capital Account)- Capital Account of General Services- Capital Outlay on Public Works			3,38	3,38	
	Total, A. Capital Account of General Services			3,38	3,38	
B. (c) 4215	Capital Account of Social Services- Capital Account of Water Supply, Sanitation, Housing and Urban Development- Capital Outlay on Water Supply and Sanitation			1,05,49	1,05,49	
	Total, (c) Capital Account of Water Supply, Sanitation, Housing and Urban Development			1,05,49	1,05,49	
	Total, B. Capital Account of Social Services			1,05,49	1,05,49	
C. (a) 4406	Capital Account of Economic Services- Capital Account of Agriculture and Allied Activities- Capital Outlay on Forestry and Wild Life			40,82	40,82	
	Total, (a) Capital Account of Agriculture and Allied Activities			40,82	40,82	
(d)	Capital Account of Irrigation and Flood Control-					
4701 4702 4711	Capital Outlay on Major and Medium Irrigation Capital Outlay on Minor Irrigation Capital Outlay on Flood Control			1,64,51,93 28,51,83	1,64,51,93 28,51,83	
<b>→</b> /11	Projects			6,66,50	6,66,50	
	Total, (d) Capital Account of Irrigation and Flood Control			1,99,70,26	1,99,70,26	

			Actuals for 2	2006-2007	
		Non-Plan	• •		Total
	Heads		sored Schemes		
		Charged	Charged	Charged	
		Voted	Voted	Voted	
			( In Thousands o	f Rupees)	
	Expenditure Heads (Capital Account)-(0	Concld.)			
C.	Capital Account of Economic Services-				
(g)	Capital Account of Transport-	(,			
5051	Capital Outlay on Ports and				
2021	Light Houses			25,04	25,04
5054	Capital Outlay on Roads and	•••	•••	23,01	23,01
3034	Bridges			3,96,97	3,96,97
	Dridges	•••	•••	3,70,77	3,70,77
	Total, (g) Capital Account of				
	Transport			4,22,01	4,22,01
	Tunsport _	•••	•••	7,22,01	7,22,01
	Total, C. Capital Account of Economic				
	Services			2,04,33,09	2,04,33,09
	——————————————————————————————————————	•••	•••	2,04,33,07	2,04,33,07
	Total, Expenditure Heads				
	(Capital Heads)			2,05,41,96	2,05,41,96
	(Capital Heads)	•••	•••	2,03,41,70	2,03,41,70
	Grand Total, Expenditure(Salaries)	35,20,16			
	State Total, Experience (Salation)	86,17,88,11	2,22,68,14	8,18,18,28	96,93,94,69
		00,17,00,11	2,22,00,14	0,10,10,20	70,73,74,07

		Actuals for 2006-2007				
	Heads	Non-Plan	Centrally Sponsored Schemes	Plan	Total	
		Charged Voted	Charged Voted	Charged Voted		
			(In Thousands of	Rupees)		
_	Expenditure Heads (Revenue Account)-					
В.	Social Services-					
(a)	Education, Sports, Art and Culture-					
2204	Sports and Youth Services Direction and Administration-					
001 330	Subsidies			22 25 00	22 25 00	
330	Subsidies	•••	•••	32,35,00	32,35,00	
	Total, 2204		•••	32,35,00	32,35,00	
	Total, (a) Education, Sports,					
	Art and Culture		•••	32,35,00	32,35,00	
(e)	Welfare of Scheduled Castes,					
(-)	Scheduled Tribes and Other Backward					
	Classes-					
2225	Welfare of Scheduled Castes,					
	Scheduled Tribes and Other Backward					
	Classes					
03	Welfare of Backward Classes					
102	Economic Development-					
330	Subsidies	6,49			6,49	
	Total, 2225	6,49	•••	•••	6,49	
	Total, (e) Welfare of Scheduled Castes,					
	Scheduled Tribes and Other	- 10			- 10	
	Backward Classes	6,49	•••	•••	6,49	
(g)	Social Welfare and Nutrition-					
2235	Social Security and Welfare-					
02	Social Welfare-					
101	Welfare of Handicapped-					
330	Subsidies	16,35		3,32,88	3,49,23	
789	Special Component Plan for					
	Scheduled Castes-					
330	Subsidies		•••	55,66,72	55,66,72	
796	Tribal Areas Sub-Plan-					
330	Subsidies		•••	46,92	46,92	
	Total, 02	16,35	•••	59,46,52	59,62,87	
	Total, 2235	16,35	•••	59,46,52	59,62,87	

^(*) The figures represent expenditure as booked under subsidy head in the accounts rendered by the State Government.

### APPENDIX - VI EXPENDITURE ON SUBSIDIES DISBURSED DURING THE YEAR 2006-2007

			Actuals for 20	006-2007	
	Heads	Non-Plan	Centrally Spon- sored Schemes	Plan	Total
		Charged	Charged	Charged	
		Voted	Voted	Voted	
	Expenditure Heads (Revenue Account)-		(In Thousands of	Rupees)	
В.	Social Services-(Concld.)	(Conta.)			
(g)	Social Welfare and Nutrition-(Concld.)				
2236	Nutrition-				
02	Distribution of Nutritious Food and				
	Beverages-				
800	Other Expenditure-				
330	Subsidies	6,99,01,00			6,99,01,00
	Total, 02	6,99,01,00		•••	6,99,01,00
	Total, 2236	6,99,01,00	•••		6,99,01,00
	Total, (g) Social Welfare and Nutrition	6,99,17,35	•••	59,46,52	7,56,63,87
	Total, B. Social Services	6,99,23,84	•••	91,81,52	7,91,05,36
C.	Economic Services-				
(a)	Agriculture and Allied Activities-				
2401	Crop Husbandry-				
102	Foodgrain Crops-				
330	Subsidies		1,26,99	•••	1,26,99
103	Seeds-				
330	Subsidies		1,78,31	•••	1,78,31
108	Commercial Crops-		7.41.00	01.64	9.22.52
330 112	Subsidies  Development of Pulses	•••	7,41,88	81,64	8,23,52
330	Development of Pulses- Subsidies		80,56	26,81	1,07,37
114	Development of Oil Seeds-	•••	00,50	20,01	1,07,57
330	Subsidies Subsidies		21,15,30	3,93,48	25,08,78
789	Special Component Plan for		=1,10,00	0,70,.0	20,00,70
	Scheduled Castes-				
330	Subsidies		10,58,34	1,36,16	11,94,50
796	Tribal Area Sub-plan-				
330	Subsidies		4,32,78	52,32	4,85,10
800	Other Expenditure-				
330	Subsidies		29,81,17	23,63,37	53,44,54
	Total, 2401		77,15,33	30,53,78	1,07,69,11
	Total, (a) Agriculture and Allied Activities	•••	77,15,33	30,53,78	1,07,69,11

#### APPENDIX - VI EXPENDITURE ON SUBSIDIES DISBURSED DURING THE YEAR 2006-2007

		Actuals for 2006-2007			
		Non-Plan Centrally Spon-		Plan	Total
	Heads		sored Schemes		
		Charged Voted	<i>Charged</i> Voted	<i>Charged</i> Voted	
			(In Thousands of		
	Expenditure Heads (Revenue Account)(0			1 /	
C.	Economic Services-(Contd.)				
(b)	Rural Development-				
2501	Special Programmes for				
	Rural Development-				
01	Integrated Rural Development				
	Programme-				
101	Subsidy to District Rural				
	Development Agencies-				
330	Subsidies	•••		21,30,39	21,30,39
	Total, 01			21,30,39	21,30,39
	Total, 2501			21,30,39	21,30,39
2515	Other Rural Development				
	Programmes-				
198	Assistance to Gram Panchayats-				
330	Subsidies	5,32		•••	5,32
	Total, 2515	5,32	•••		5,32
	Total, (b) Rural Development	5,32		21,30,39	21,35,71
(f)	Industry and Minerals-				
2875	Other Industries-				
60	Other Industries-				
800	Other Expenditure-				
330	Subsidies			1,38,62	1,38,62
	Total, 2875			1,38,62	1,38,62
	Total, (f) Industry and Minerals	•••	•••	1,38,62	1,38,62

#### APPENDIX - VI EXPENDITURE ON SUBSIDIES DISBURSED DURING THE YEAR 2006-2007

		Actuals for 2006-2007			
		Non-Plan	Centrally Spon-	Plan	Total
	Heads		sored Schemes		
		Charged	Charged	Charged	
		Voted	Voted	Voted	
	Even and diturnal Hands (Davidus Assessment)		( In Thousands of	Rupees)	
0	Expenditure Heads (Revenue Account)(C	oncia.)-			
C.	Economic Services-(Concld.)				
(j)	General Economic Services-				
3451	Secretariat- Economic Services-				
090	Secretariat-				
330	Subsidies			4,53,16	4,53,16
	Total, 3451			4,53,16	4,53,16
3456	Civil Supplies-				
103	Consumer Subsidies				
330	Subsidies			13,08,87	13,08,87
330	Substates	•••	•••	13,00,07	13,00,07
789	Special Component Plan for				
707	Scheduled Castes-				
330	Subsidies			3,69,85	3,69,85
330	Subsidies	•••	•••	3,07,03	3,07,03
796	Tribal Area Sub-Plan-				
330	Subsidies			1,50,69	1,50,69
	Total, 3456	•••		18,29,41	18,29,41
	Total, (j) General Economic Services			22,82,57	22,82,57
	Total, C. Economic Services	5,32	77,15,33	76,05,36	1,53,26,01
	Grand Total, Expenditure Heads				
	(Subsidies)	6,99,29,16	77,15,33	1,67,86,88	9,44,31,37

# ERRATA TO FINANCE ACCOUNTS OF GOVERNMENT OF ANDHRA PRADESH FOR 2006-07

Page No.	Reference	For	Read
44	A. General Services	(a) Pension and Miscellaneous General Services	(a) Miscellaneous General Services
51	Foot note (*) to be included		(*) Figure in Brackets indicate the number of Institutions
74	Foot note (\$), 2 nd line	706,09,25	706,09,23
96	Fourth line below heading	(b) Fiscal Services – (Contd.)	(b) Fiscal Services
105	Foot note	(d) Includes Rs49 thousand(Charged)	(d) Represents the amount(Charged)
111	103 – Unani	(-)2,42	(-) 2,42 (#)
111	Footnote (#) to be included		(#) Reasons for minus expenditure not intimated by the Department
151	4059-60-051 (b)	(-)13	(-)13 (#)
151	4059-60-051 (b)	,51,00	7,51,00
151	Foot note (#) to be included		(#) Reasons for minus figure not intimated by the Department
152	4059-(r)	(-)1,21,93	(-)1,21,93 (#)
152	Foot note (#) to be included		(#) Reasons for minus figure not intimated by the Department
169	4425-107 (f), Col. 5	(-)46,94 (*)	(-)46,94
169	4425-108 (f), Col. 5	(-)38,75 (*)	(-)38,75
169	4425-195 (c), Col. 5	(-)30,40 (*)	(-)30,40
169	Foot note (*)	(*) Reasons for minus figure have not been intimated by the Department	Foot note (*) is not required.
193	5054-80-(c)	(-)2,83	(-)2,83 (#)
193	Foot note (#) to be included		(#) Reasons for minus figure not intimated by the Department
209	Item No.30, Col. 9	Govt. under	Govt. Under
230	6217, Col. 5	75,,39,55	75,39,55
269	6425-108- (viii)	5,65 (y)	5,65
272	6801-789 and 6801-796- (ii)	AP TRANSCO	APTRANSCO